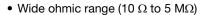


# 3/4" Rectangular Multi-Turn Cermet Trimmer



#### **FEATURES**

• 0.75 W at 70 °C

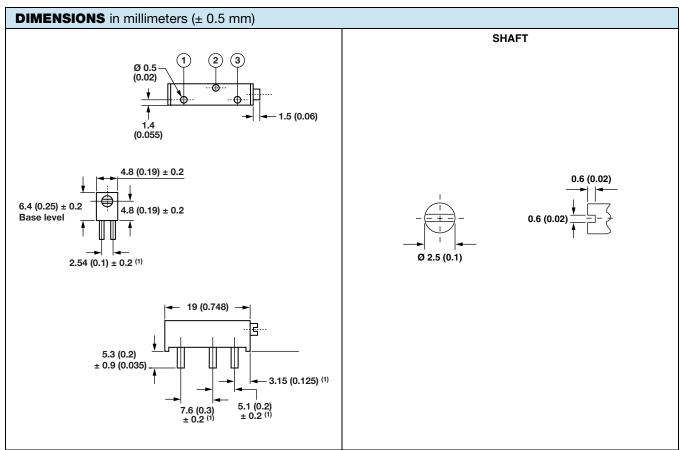




- Multi-finger wiper for better CRV
- Tests according to CECC 41000 or IEC 60393-1
- Industrial grade
- Material categorization: for definitions of compliance please see <a href="https://www.vishay.com/doc?99912">www.vishay.com/doc?99912</a>

### **LINKS TO ADDITIONAL RESOURCES**





Note

(1) To be measured at base level

# Vishay Sfernice

ELECTRICAL SPECIFICATION Resistive element		Cermet		
Electrical travel				
		15 turns ± 1		
Resistance range		10 Ω to 5 MΩ		
Standard series E3		1 - 2.2 - 4.7 and 1 - 2 - 5		
	ndard	± 10 %		
	Linear	0.75 W at +70 °C		
Power rating		0.75  0.50  0.25  0.25  0.20  40  60  70  80  100  125  140  AMBIENT TEMPERATURE IN °C		
Circuit diagram		$ \begin{array}{c} \overset{a}{\bigcirc} \longrightarrow & & & \overset{c}{\bigcirc} \\ (1) & \overset{b}{\triangleright} \longrightarrow & cw \\ (2) & & & & & \\ \end{array} $		
Temperature coefficient		See Standard Resistance Element table		
Limiting element voltage (linear law)		400 V		
Contact resistance variation		1 % Rn or 1 $\Omega$ max.		
End resistance		1 % or 2 Ω		
Dielectric strength (RMS)		1000 V		
Insulation resistance (500 V <sub>DC</sub> )		10 $^3$ M $\Omega$ min.		

MECHANICAL SPECIFICATIONS		
Mechanical travel	18 turns ± 5	
Operating torque (max. Ncm)	3.5	
End stop torque	Clutch action	
Net weight (max. g)	1.2	
Wiper (actual travel)	Positioned at approx. 50 %	
Terminals	e3: pure Sn	

ENVIRONMENTAL SPECIFICATIONS		
Temperature range	-55 °C to +125 °C	
Climatic category 55/125/4		
Sealing	Fully sealed - IP67	

# Vishay Sfernice

PERFORMANCES					
TESTS	CONDITIONS	TYPICAL VALUES AND DRIFTS			
		$\Delta R_{T}/R_{T}$ (%)	$\Delta V_{1-2}/V_{1-3}$ (%)	OTHER	
Load life	1000 h at rated power 90'/30' - ambient temp. 70 °C	± 4 %	-	-	
Damp heat steady state	4 days	± 3 %	-	Dielectric strength: 1000 $V_{RMS}$ Insulation resistance: > 20 $M\Omega$	
Rapid temp. change	5 cycles -55 °C to +125 °C	± 0.5 %	± 2 %	-	
Shock	50 g at 11 ms 3 successive shocks in 3 directions	± 2 %	± 2 %	-	
Vibration	10 Hz to 55 Hz 0.75 mm or 10 g during 6 h	± 2 %	± 2 %	-	
Rotational life	200 cycles	± (3 % + 1 Ω)	-	Contact res. variation: < 1 % Rn	

#### Note

• Nothing stated herein shall be construed as a guarantee of quality or durability

STANDARD RESISTANCE ELEMENT DATA					
STANDARD		TYPICAL			
RESISTANCE VALUES	MAX. POWER AT 70 °C	MAX. WORKING VOLTAGE	MAX. WIPER CURRENT	TCR -55 °C to +125 °C	
Ω	W	V	mA	ppm/°C	
10	0.75	2.74	274		
22	0.75	4.06	185		
47	0.75	5.94	126		
100	0.75	8.66	87		
220	0.75	12.8	58		
470	0.75	18.8	40		
1K	0.75	27.4	27		
2.2K	0.75	40.6	18		
4.7K	0.75	59.4	13	. 100	
10K	0.75	86.6	8.7	± 100	
22K	0.75	128	5.8		
47K	0.75	188	4		
100K	0.75	274	2.7		
220K	0.75	400	1.8		
470K	0.34	400	0.85		
1M	0.16	400	0.4		
2.2M	0.07	400	0.18		
4.7M	0.03	400	0.09		

### **MARKING**

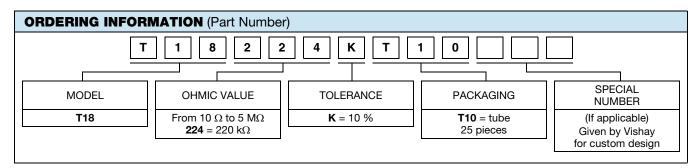
- Vishay trademark
- Vishay part number or model and ohmic value (in  $\Omega$ ,  $k\Omega$ ,  $M\Omega$ )
- Manufacturing date
- Marking of terminal 3

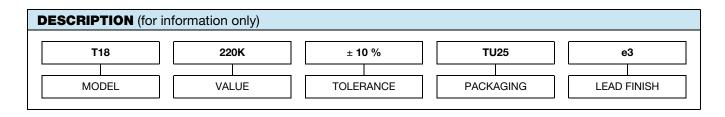
### **PACKAGING**

• In tube of 25 pieces code T10 (TU25)



# Vishay Sfernice





RELATED DOCUMENTS			
APPLICATION NOTES			
Potentiometers and Trimmers	www.vishay.com/doc?51001		
Guidelines for Vishay Sfernice Resistive and Inductive Components	www.vishay.com/doc?52029		



## **Legal Disclaimer Notice**

Vishay

### **Disclaimer**

ALL PRODUCT, PRODUCT SPECIFICATIONS AND DATA ARE SUBJECT TO CHANGE WITHOUT NOTICE TO IMPROVE RELIABILITY, FUNCTION OR DESIGN OR OTHERWISE.

Vishay Intertechnology, Inc., its affiliates, agents, and employees, and all persons acting on its or their behalf (collectively, "Vishay"), disclaim any and all liability for any errors, inaccuracies or incompleteness contained in any datasheet or in any other disclosure relating to any product.

Vishay makes no warranty, representation or guarantee regarding the suitability of the products for any particular purpose or the continuing production of any product. To the maximum extent permitted by applicable law, Vishay disclaims (i) any and all liability arising out of the application or use of any product, (ii) any and all liability, including without limitation special, consequential or incidental damages, and (iii) any and all implied warranties, including warranties of fitness for particular purpose, non-infringement and merchantability.

Statements regarding the suitability of products for certain types of applications are based on Vishay's knowledge of typical requirements that are often placed on Vishay products in generic applications. Such statements are not binding statements about the suitability of products for a particular application. It is the customer's responsibility to validate that a particular product with the properties described in the product specification is suitable for use in a particular application. Parameters provided in datasheets and / or specifications may vary in different applications and performance may vary over time. All operating parameters, including typical parameters, must be validated for each customer application by the customer's technical experts. Product specifications do not expand or otherwise modify Vishay's terms and conditions of purchase, including but not limited to the warranty expressed therein.

Except as expressly indicated in writing, Vishay products are not designed for use in medical, life-saving, or life-sustaining applications or for any other application in which the failure of the Vishay product could result in personal injury or death. Customers using or selling Vishay products not expressly indicated for use in such applications do so at their own risk. Please contact authorized Vishay personnel to obtain written terms and conditions regarding products designed for such applications.

No license, express or implied, by estoppel or otherwise, to any intellectual property rights is granted by this document or by any conduct of Vishay. Product names and markings noted herein may be trademarks of their respective owners.