

2A, 50V - 1000V Fast Recovery Rectifier

FEATURES

- AEC-Q101 qualified available
- · Glass passivated chip junction
- High efficiency, Low V_F
- · High current capability
- High surge current capability
- Low power loss
- RoHS Compliant
- Halogen-free according to IEC 61249-2-21

APPLICATIONS

- DC to DC converter
- Switching mode converters and inverters
- General purpose

MECHANICAL DATA

- Case: DO-204AC (DO-15)
- Molding compound meets UL 94V-0 flammability rating
- Terminal: Pure tin plated leads, solderable per J-STD-002
- Meet JESD 201 class 2 whisker test
- · Polarity: Indicated by cathode band
- Weight: 0.400g (approximately)

KEY PARAMETERS					
PARAMETER	VALUE	UNIT			
I _F	2	Α			
V_{RRM}	50 - 1000	V			
I _{FSM}	55	Α			
T _{J MAX}	150	°C			
Package	DO-204AC (DO-15)				
Configuration	Single die				







PARAMETER	SYMBOL	FR	FR	FR	FR	FR	FR	FR	
		201G	202G	203G	204G	205G	206G	207G	UNIT
Marking code on the device		FR 201G	FR 202G	FR 203G	FR 204G	FR 205G	FR 206G	FR 207G	
Repetitive peak reverse voltage	V_{RRM}	50	100	200	400	600	800	1000	V
Reverse voltage, total rms value	$V_{R(RMS)}$	35	70	140	280	420	560	700	V
Forward current	I _F	2						Α	
Surge peak forward current, 8.3ms single half sine wave superimposed on rated load	I _{FSM}	55						А	
Junction temperature	T _J	-55 to +150						°C	
Storage temperature	T _{STG}	-55 to +150					°C		

Taiwan Semiconductor

THERMAL PERFORMANCE					
PARAMETER	SYMBOL	TYP	UNIT		
Junction-to-ambient thermal resistance	$R_{\Theta JA}$	70	°C/W		

ELECTRICAL SPECIFICATIONS (T _A = 25°C unless otherwise noted)							
PARAMETER		CONDITIONS	SYMBOL	TYP	MAX	UNIT	
Forward voltage ⁽¹⁾		$I_F = 2A, T_J = 25^{\circ}C$	V_{F}	-	1.3	V	
Reverse current @ rated V _R ⁽²⁾		T _J = 25°C	I _R	-	5	μA	
		T _J = 125°C		-	100	μA	
Junction capacitance		1MHz, $V_R = 4.0V$	CJ	10	-	pF	
Reverse recovery time	FR201G FR202G FR203G FR204G	1 0054	t _{rr}	-	150	ns	
Treverse reservery time	FR205G			-	250	ns	
	FR206G FR207G			-	500	ns	

Notes:

- 1. Pulse test with PW = 0.3ms
- 2. Pulse test with PW = 30ms

RDERING INFORMATION					
ORDERING CODE(1)(2)	PACKAGE	PACKING			
FR20xG	DO-204AC (DO-15)	3,500 / Tape & Reel			
FR20xG A0G	DO-204AC (DO-15)	1,500 / Ammo box			
FR20xGH	DO-204AC (DO-15)	3,500 / Tape & Reel			
FR20xGHA0G	DO-204AC (DO-15)	1,500 / Ammo box			

Notes:

- 1. "x" defines voltage from 50V (FR201G) to 1000V (FR207G)
- 2. "H" means AEC-Q101 qualified



CHARACTERISTICS CURVES

(T_A = 25°C unless otherwise noted)

Fig.1 Forward Current Derating Curve

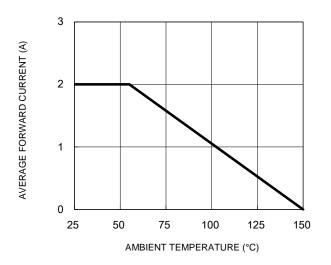


Fig.3 Typical Reverse Characteristics

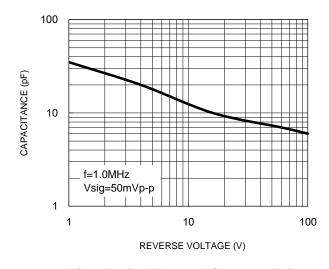
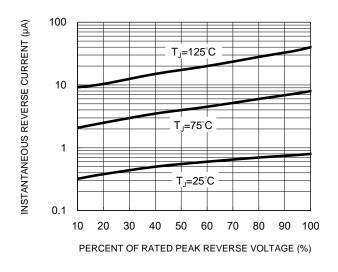


Fig.2 Typical Junction Capacitance

Fig.4 Typical Forward Characteristics



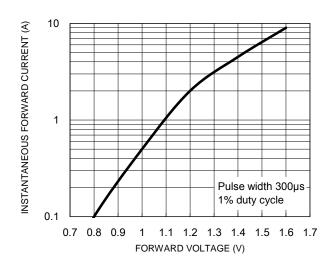
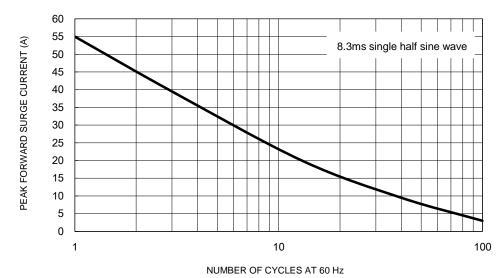


Fig.5 Maximum Non-Repetitive Forward Surge Current

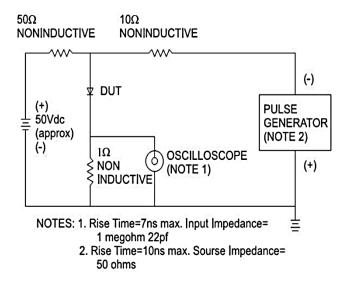


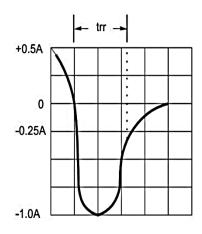


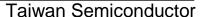
CHARACTERISTICS CURVES

 $(T_A = 25^{\circ}C \text{ unless otherwise noted})$

Fig.6 Reverse Recovery Time Characteristic and Test Circuit Diagram



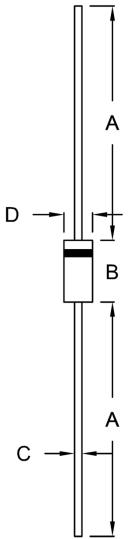






PACKAGE OUTLINE DIMENSIONS





DIM.	Unit (n		Unit (inch)		
Dilvi.	Min.	Max.	Min.	Max.	
А	25.40	-	1.000	-	
В	5.80	7.60	0.228	0.299	
С	0.70	0.90	0.028	0.035	
D	2.60	3.60	0.102	0.142	

MARKING DIAGRAM



= Marking Code P/N G = Green Compound

YWW = Date Code

= Factory Code F



Taiwan Semiconductor

Notice

Specifications of the products displayed herein are subject to change without notice. TSC or anyone on its behalf, assumes no responsibility or liability for any errors or inaccuracies.

Purchasers are solely responsible for the choice, selection, and use of TSC products and TSC assumes no liability for application assistance or the design of Purchasers' products.

Information contained herein is intended to provide a product description only. No license, express or implied, to any intellectual property rights is granted by this document. Except as provided in TSC's terms and conditions of sale for such products, TSC assumes no liability whatsoever, and disclaims any express or implied warranty, relating to sale and/or use of TSC products including liability or warranties relating to fitness for a particular purpose, merchantability, or infringement of any patent, copyright, or other intellectual property right.

The products shown herein are not designed for use in medical, life-saving, or life-sustaining applications. Customers using or selling these products for use in such applications do so at their own risk and agree to fully indemnify TSC for any damages resulting from such improper use or sale.