# **Electronics**

### **HA19 Series**

#### Features:

- Operating temperature range -40°C to +125°C
- Rated current up to 44 amps
- Ambient temperature, maximum +85°C
- Temperature rise, maximum 40°C
- Reduces line conducted interference
- Low loss ferrite core
- Proven performance in maintaining transmission signal integrity
- Excellent performance in rugged environments
- RoHS compliant
- AEC-Q200 certified



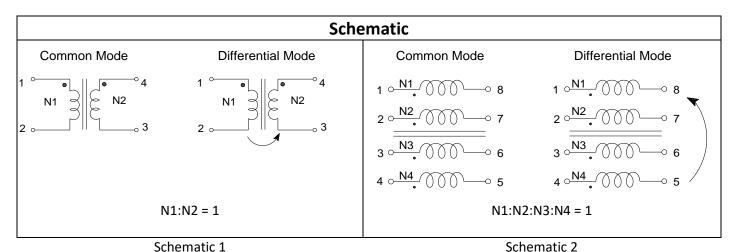
All parts are Pb free and comply with EU RoHS Directive 2011/65/EU with amendment EU 2015/863 (RoHS 3)

#### **Description:**

The HA19 common mode choke is designed specifically for noise suppression applications found in the growth and expansion of new generation vehicles such as electric vehicles (EVs) and plug-in hybrid vehicles (PHVs). The HA19 series offer high efficiency and excellent current handling in a rugged construction. It is mechanically robust and features low DC resistance and low temperature rise performance. HA19 is ideal for high efficiency electric power steering EMI applications where size and AEC-Q200 certification is critical.

#### **Applications:**

- Ideal for high frequency EPS noise suppression applications
- Transportation
  - Electric Power Steering
  - Electronic Control Units
  - Engine Control
  - Transmission Control
- Industrial
  - Switch Mode Power Supply
  - DC/DC Converters



General Note

TT Electronics reserves the right to make changes in product specification without TT Electronics | BI Technologies notice or liability. All information is subject to TT Electronics' own data and is considered accurate at time of going to print.

TT Electronics | BI Technologies www.ttelectronics.com | magsales@ttelectronics.com

© TT electronics plc Issue D 04/2022 Page 1



### **HA19 Series**

### Specifications @ 25°C

Part Number	Inductance μΗ Min.	Rated Current Amps Typ.	DC Resistance mΩ Max.	Leakage Inductance μΗ Min.	Schematic	Figure
HA19-10000LF	75.0	26.5	1.70	0.90	1	1
HA19-20000LF	75.0	28.0	1.30	0.90	1	1
HA19-30000LF	11.0	44.0	1.00	0.07	1	2
HA19-40000LF	84.6	28.5	1.40	0.65	1	3
HA19-50000LF	20.8	25.0	1.20	-	1	4
HA19-60000LF	75.0	22.0	2.30	0.90	2	5

#### Notes:

- 1. Inductance and leakage inductance are measured at 10kHz, 0.1Vrms.
- 2. Rated current is the approximate DC current at which DT is 40°C. Part temperature should be verified in the end application. The part temperature (ambient plus temperature rise) should not exceed 125°C under worst case operating conditions.

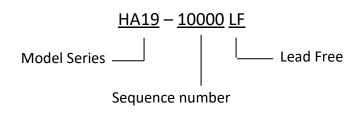
#### 3. Schematic 1:

- Inductance and DCR are measured at N1 or N2
- Leakage inductance is measured at N1 (pin 1-2) with N2 (pin 4-3) winding shorted

#### 4. Schematic 2:

- Inductance and DCR are measured at N1, N2, N3 or N4.
- Leakage inductance is measured at pin (1-3) or (2-4) with other pins shorted

#### **Ordering Information**

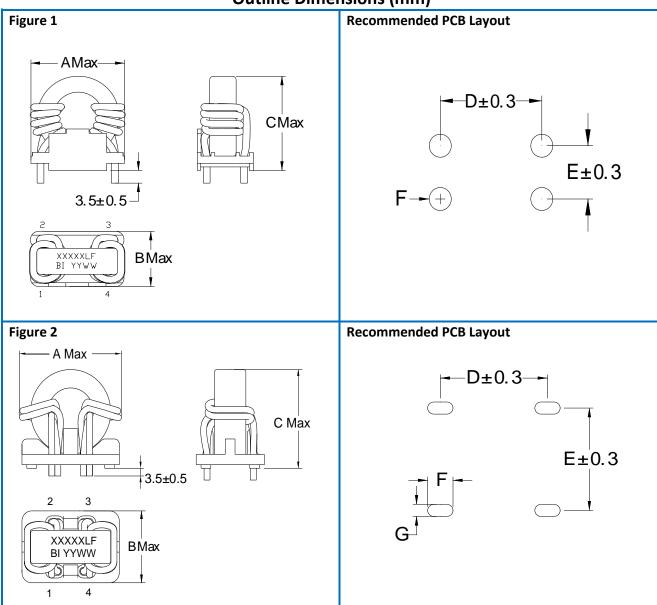


Packaging						
Part Number	One shipping carton					
HA19-10000LF	400pcs					
HA19-20000LF	400pcs					
HA19-30000LF	280pcs					
HA19-40000LF	400pcs					
HA19-50000LF	396pcs					
HA19-60000LF	400pcs					



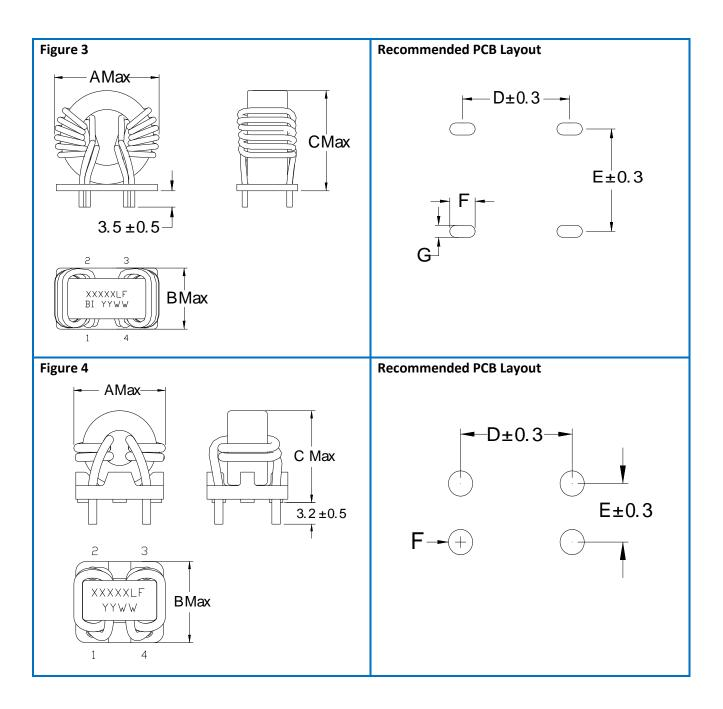
# **HA19 Series**

### **Outline Dimensions (mm)**



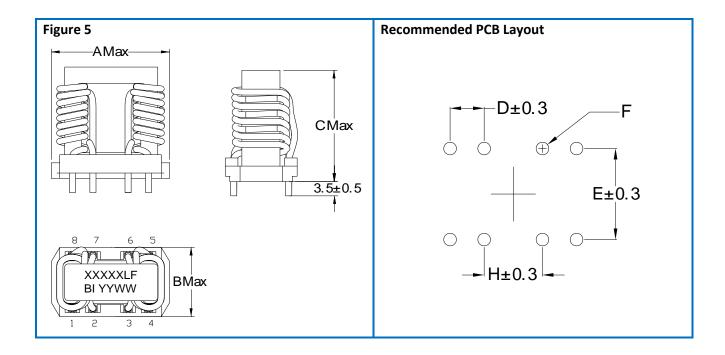


# **HA19 Series**





### **HA19 Series**

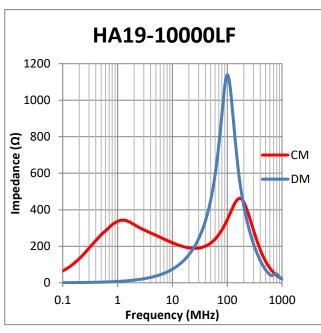


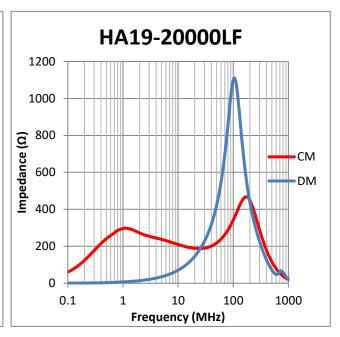
Part Number	Figure	Α	В	С	D	E	F	G	Н
HA19-10000LF	1	29.4	15.5	26.4	20.3	10.2	2.2	-	-
HA19-20000LF	1	29.4	15.5	26.4	20.3	10.2	2.4	-	-
HA19-30000LF	2	23.0	13.0	20.5	6.5	9.5	2.9	1.60	-
HA19-40000LF	3	27.0	15.5	25.0	11.0	11.0	3.0	1.50	-
HA19-50000LF	4	16.0	12.5	15.0	8.0	8.5	1.9	-	-
HA19-60000LF	5	30.0	20.0	30.5	4.85	13	2.0	-	8.3

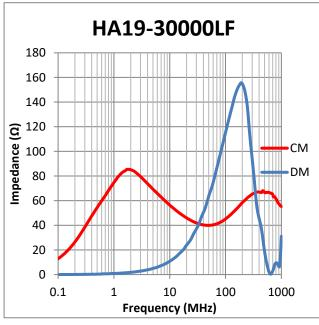


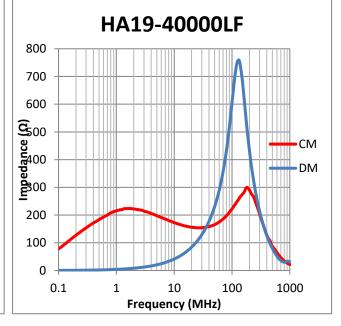
### **HA19 Series**

### **Impedance**











# **HA19 Series**

