

POWER TRANSFORMER CHASSIS MOUNT: Autotransformer

F-302U

Electrical Specifications (@25°C)

1. Maximum Power: 150 VA

2. Input Voltage: 277 V, 60 Hz only
3. Output Voltage 115V, ± 5% at full load

4. Full Secondary Load 1.3 Amps RMS

Construction:

Single winding on a double wall, nylon bobbin. Three leads exit the transformer, the black lead is the tap.

Description:

Secondary coil is a fraction of the entire winding for voltage step-down. This causes part of the power to be transferred conductively through the windings, rather than all of the power being transferred by induction.

Safety:

These units are designed with 1500V isolation between the winding and the core. Materials and construction are rated for Class B insulation system.

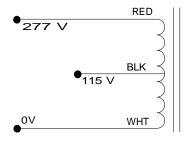


E50476

Dimensions:			Unit: In inches	
Α	В	С	D	Ш
3.375	1.0	2.812	2.00	2.812

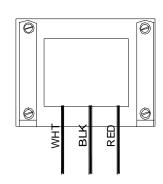
Mtg Slots: .203X.375 (4)

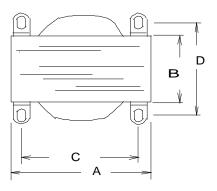
Schematic:

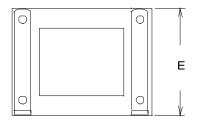


RoHS Compliance: As of manufacturing date February 2016, all standard products meet the requirements of 2015/863/EU, known as the RoHS 3 initiative.









^{*} Upon printing, this document is considered "uncontrolled". Please contact Triad Magnetics' website for the most current version.