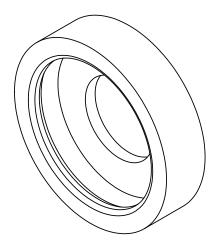
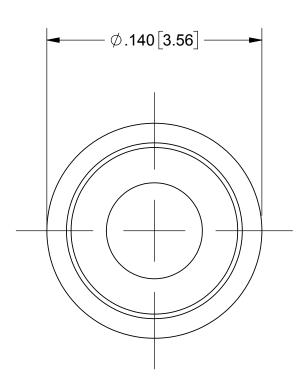
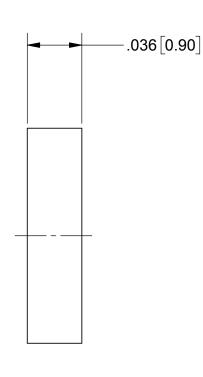


REVISION HISTORY			
REV	DESCRIPTION	DATE	APPROVED
-	DCN 46856	9/17	FSG







MATERIAL:

STAINLESS STEEL PER AMS-5640, ALLOY UNS S30300, TYPE 1; OR ASTM A582 TYPE 303, COND. A

FINISH:

GOLD PER ASTM B488, TYPE II, CODE C, CLASS .76, OVER NICKEL PER AMS-QQ-N-290, CLASS 1, .00005" MIN.

NOTES:

1. FOR A FOOTPRINT RECOMMENDATION SPECIFIC TO YOUR PCB, PLEASE CONTACT US AT applications@svmicro.com

MATERIAL:	SEE NOTES		
FINISH:	SEE NOTES		
SURFACE AREA: N/A			
PROPRIETARY			
IS THE SOLE PI ANY REPRODU WITHOUT THE	TION CONTAINED IN THIS DRAWING ROPERTY OF SV MICROWAVE, INC. ICTION IN PART OR AS A WHOLE WRITTEN PERMISSION OF E, INC IS PROHIBITED.		

DIMENSIONS ARE IN INCHES TOLERANCES:				
FRACTIONAL: $\pm 1/64$ ANGULAR: X° $\pm 1^{\circ}0'$ $X^{\circ}X'$ +15'				
DECIMAL: .X ±.030 .XX ±.010 .XXX ±.005				
INTERPRET DIMENSIONS AND TOLERANCES PER ASME Y14.5M - 1994				
THIRD ANGLE PROJECTION				

1) ALL DIMENSIONS ARE IN INCHES [MILLIMETERS]
2) ALL DIMENSIONS ARE AFTER PLATING,
3) BREAK CORNERS & EDGES 005 R. MAX.
4) CHAM. 1ST & LAST THREADS.
5) SURFACE ROUGHNESS 63-MIL-STD-10.
6) DIA: S ON COMMON CENTERS TO BE CONCENTRIC WITHIN .004 T.I.R.
7) REMOVE ALL BURRS

APPROVED:

DRAWN: GPF 9/26/17 CHECKED: FSG 9/26/17

FSG 9/26/17

UNLESS OTHERWISE SPECIFIED



3mm DETENT SHROUD

SIZE CAGE CODE DWG. NO B 95077 012-80-484/185 SCALE: 16:1 SHEET 1 OF 1