

Large-signal Power MOSFET for 60V/100V Motor Drivers

The Power MOSFET new series products are large-signal, medium-voltage Power MOSFETs optimized for DC/DC converters and motor drives with a DC input of 12V to 48V. Taking the form of a full-mold TO-220 (TO-220ML), the new MOSFET adopts a trench structure to achieve an increase in performance of 50% or more compared with existing products.

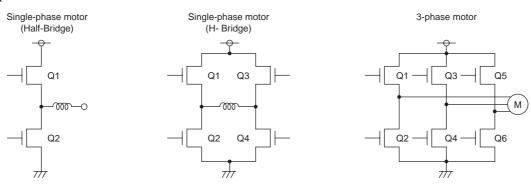
Features

- · Avalanche resistance guaranteed.
- · Lower ON-resistance by adopting trench structure.
- 4V low-voltage drive.

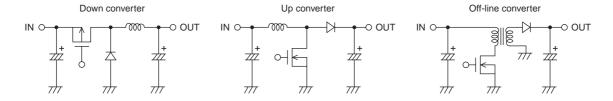
Examples of application sets and sample application circuits

DC/DC converters for amusement use, electric bicycles, fan motors, general-purpose motor drives, etc.

< Sample motor drive circuits >



< Sample DC/DC converter circuits >



- Any and all SANYO products described or contained herein do not have specifications that can handle applications that require extremely high levels of reliability, such as life-support systems, aircraft's control systems, or other applications whose failure can be reasonably expected to result in serious physical and/or material damage. Consult with your SANYO representative nearest you before using any SANYO products described or contained herein in such applications.
- SANYO assumes no responsibility for equipment failures that result from using products at values that exceed, even momentarily, rated values (such as maximum ratings, operating condition ranges, or other parameters) listed in products specifications of any and all SANYO products described or contained herein.

P-channel Series

New Products

60V TO-220ML

| | | VDSS | VGSS | ΙD | IDP | PD | VGS(off) | RDS(on) | VGS=4V | RDS(on) | VGS=10V |
|----------|----------|------|------|-----|-----|---------|------------|-------------|-------------|-------------|-------------|
| Type No. | Package | | | | | Tc=25°C | | typ | max | typ | max |
| | | (V) | (V) | (A) | (A) | (W) | (V) | $(m\Omega)$ | $(m\Omega)$ | $(m\Omega)$ | $(m\Omega)$ |
| 2SJ650 | TO-220ML | 60 | ±20 | 12 | 48 | 20 | 1.2 to 2.6 | 145 | 205 | 100 | 135 |
| 2SJ651 | TO-220ML | 60 | ±20 | 20 | 80 | 25 | 1.2 to 2.6 | 65 | 92 | 45 | 60 |
| 2SJ652 | TO-220ML | 60 | ±20 | 28 | 112 | 30 | 1.2 to 2.6 | 39 | 55.5 | 28.5 | 38 |
| 2SJ653 | TO-220ML | 60 | ±20 | 37 | 148 | 35 | 1.2 to 2.6 | 26 | 37 | 16 | 25 |

100V TO-220ML

| | | VDSS | VGSS | ΙD | IDP | PD | VGS(off) | RDS(on) | VGS=4V | RDS(on) | VGS=10V |
|----------|----------|------|------|-----|-----|---------|------------|-------------|-------------|-------------|-------------|
| Type No. | Package | | | | | Tc=25°C | | typ | max | typ | max |
| | | (V) | (V) | (A) | (A) | (W) | (V) | $(m\Omega)$ | $(m\Omega)$ | $(m\Omega)$ | $(m\Omega)$ |
| 2SJ654 | TO-220ML | 100 | ±20 | 8 | 32 | 20 | 1.2 to 2.6 | 320 | 450 | 240 | 315 |
| 2SJ655 | TO-220ML | 100 | ±20 | 12 | 48 | 25 | 1.2 to 2.6 | 136 | 190 | 100 | 136 |
| 2SJ656 | TO-220ML | 100 | ±20 | 18 | 72 | 30 | 1.2 to 2.6 | 74 | 104 | 58 | 75.5 |
| 2SJ657 | TO-220ML | 100 | ±20 | 25 | 100 | 35 | 1.2 to 2.6 | 49 | 69 | 39 | 52 |

60V Existing Products

| | | VDSS | VGSS | ID | IDP | PD | VGS(off) | RDS(on) | VGS=4V | RDS(on) | VGS=10V | Recommended |
|----------|--------------|------|------|-----|-----|---------|----------|-------------|-------------|-------------|-------------|-------------|
| Type No. | Package | | | | | Tc=25°C | | typ | max | typ | max | replacement |
| | | (V) | (V) | (A) | (A) | (W) | (V) | $(m\Omega)$ | $(m\Omega)$ | $(m\Omega)$ | $(m\Omega)$ | product |
| 2SJ348 | TO-220 | 60 | ±20 | 30 | 120 | 70 | 1 to 2 | 40 | 55 | 30 | 40 | 2SJ652 |
| 2SJ478 | TO-220 | 60 | ±20 | 20 | 80 | 80 | 1 to 2 | 50 | 90 | 35 | 45 | 2SJ651 |
| 2SJ589LS | TO-220FI(LS) | 60 | ±20 | 15 | 60 | 25 | 1 to 2.4 | 80 | 115 | 58 | 80 | 2SJ651 |
| 2SJ590LS | TO-220FI(LS) | 60 | ±20 | 20 | 80 | 25 | 1 to 2.4 | 62 | 87 | 43 | 56 | 2SJ651 |
| 2SJ591LS | TO-220FI(LS) | 60 | ±20 | 28 | 112 | 35 | 1 to 2.4 | 38 | 53 | 27 | 35 | 2SJ652 |
| 2SJ263 | TO-220ML | 60 | ±20 | 6 | 24 | 25 | 1 to 2 | 200 | 270 | 150 | 200 | 2SJ650 |
| 2SJ264 | TO-220ML | 60 | ±20 | 8 | 32 | 25 | 1 to 2 | 150 | 200 | 110 | 150 | 2SJ650 |
| 2SJ519 | TO-220ML | 60 | ±20 | 20 | 80 | 35 | 1 to 2 | 45 | 70 | 30 | 40 | 2SJ652 |

100V Existing Products

| | | - | | | | | | | | | | |
|----------|----------|------|------|-----|-----|---------|----------|-------------|-------------|-------------|-------------|-------------|
| | | VDSS | VGSS | ID | IDP | PD | VGS(off) | RDS(on) | VGS=4V | RDS(on) | VGS=10V | Recommended |
| Type No. | Package | | | | | Tc=25°C | | typ | max | typ | max | replacement |
| | | (V) | (V) | (A) | (A) | (W) | (V) | $(m\Omega)$ | $(m\Omega)$ | $(m\Omega)$ | $(m\Omega)$ | product |
| 2SJ272 | TO-220ML | 100 | ±15 | 4 | 16 | 25 | 1 to 2 | 400 | 550 | 300 | 400 | 2SJ654 |
| 2SJ273 | TO-220ML | 100 | ±20 | 6 | 24 | 25 | 1 to 2 | 300 | 400 | 220 | 300 | 2SJ654 |
| 2SJ274 | TO-220ML | 100 | ±15 | 12 | 48 | 30 | 1 to 2 | 160 | 220 | 120 | 160 | 2SJ655 |

N-channel Series

New Products

60V TO-220ML

| | | VDSS | VGSS | ΙD | IDP | PD | VGS(off) | RDS(on) | VGS=4V | RDS(on) | VGS=10V |
|----------|----------|------|------|-----|-----|---------|------------|-------------|-------------|-------------|---------|
| Type No. | Package | | | | | Tc=25°C | | typ | max | typ | max |
| | | (V) | (V) | (A) | (A) | (W) | (V) | $(m\Omega)$ | $(m\Omega)$ | $(m\Omega)$ | (mΩ) |
| 2SK3702 | TO-220ML | 60 | ±20 | 18 | 72 | 20 | 1.2 to 2.6 | 60 | 85 | 45 | 60 |
| 2SK3703 | TO-220ML | 60 | ±20 | 30 | 120 | 25 | 1.2 to 2.6 | 28 | 40 | 20 | 26 |
| 2SK3704 | TO-220ML | 60 | ±20 | 45 | 180 | 30 | 1.2 to 2.6 | 15 | 21 | 10.5 | 14 |
| 2SK3705 | TO-220ML | 60 | ±20 | 60 | 208 | 35 | 1.2 to 2.6 | 12 | 17 | 9 | 12.5 |

100V TO-220ML *Under development

| | | VDSS | VGSS | ΙD | IDP | PD | VGS(off) | RDS(on) | VGS=4V | RDS(on) | VGS=10V | |
|----------|----------|------|------|-----|-----|---------|------------|-------------|-------------|-------------|-------------|---------------------|
| Type No. | Package | | | | | Tc=25°C | | typ | max | typ | max | Remarks |
| | | (V) | (V) | (A) | (A) | (W) | (V) | $(m\Omega)$ | $(m\Omega)$ | $(m\Omega)$ | $(m\Omega)$ | |
| | | | | | | | | | | | | Start of commercial |
| *2SK3706 | TO-220ML | 100 | ±20 | 12 | 48 | 20 | 1.2 to 2.6 | 130 | 180 | 100 | 130 | production planned |
| | | | | | | | | | | | | for October 2003 |
| 2SK3707 | TO-220ML | 100 | ±20 | 20 | 80 | 25 | 1.2 to 2.6 | 56 | 80 | 45 | 60 | _ |
| 2SK3708 | TO-220ML | 100 | ±20 | 30 | 120 | 30 | 1.2 to 2.6 | 30 | 42 | 25 | 33 | _ |
| 2SK3709 | TO-220ML | 100 | ±20 | 37 | 148 | 35 | 1.2 to 2.6 | 23 | 32 | 19 | 25 | _ |

60V Existing Products

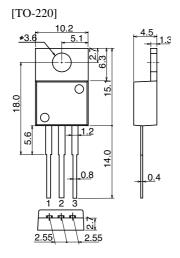
| | | VDSS | VGSS | ΙD | IDP | PD | VGS(off) | R _{DS} (on) | VGS=4V | RDS(on) | VGS=10V | Recommended |
|-----------|--------------|------|------|-----|-----|---------|------------|----------------------|-------------|-------------|-------------|-------------------|
| Type No. | Package | | | | | Tc=25°C | | typ | max | typ | max | replacement |
| | | (V) | (V) | (A) | (A) | (W) | (V) | $(m\Omega)$ | $(m\Omega)$ | $(m\Omega)$ | $(m\Omega)$ | product |
| 2SK1416 | TO-220 | 60 | ±20 | 15 | 60 | 40 | 1.5 to 2.5 | _ | - | 60 | 80 | 2SK3702 |
| 2SK1417 | TO-220 | 60 | ±20 | 25 | 100 | 60 | 1.5 to 2.5 | _ | - | 35 | 45 | 2SK3703 |
| 2SK1418 | TO-220 | 60 | ±20 | 40 | 160 | 70 | 1.5 to 2.5 | _ | - | 20 | 26 | 2SK3703 / 2SK3704 |
| 2SK1419 | TO-220ML | 60 | ±20 | 15 | 60 | 25 | 1.5 to 2.5 | _ | - | 60 | 80 | 2SK3702 |
| 2SK1420 | TO-220ML | 60 | ±20 | 25 | 100 | 30 | 1.5 to 2.5 | _ | - | 35 | 45 | 2SK3703 |
| 2SK1421 | TO-220ML | 60 | ±20 | 40 | 160 | 40 | 1.5 to 2.5 | _ | - | 20 | 26 | 2SK3703 / 2SK3704 |
| 2SK1895 | TO-220ML | 60 | ±20 | 12 | 48 | 25 | 1 to 2 | 80 | 110 | 60 | 80 | 2SK3702 |
| 2SK1896 | TO-220ML | 60 | ±20 | 15 | 60 | 25 | 1 to 2 | 70 | 95 | 50 | 70 | 2SK3702 |
| 2SK3413LS | TO-220FI(LS) | 60 | ±20 | 25 | 100 | 25 | 1 to 2.4 | 35 | 49 | 25 | 33 | 2SK3702 |
| 2SK3414LS | TO-220FI(LS) | 60 | ±20 | 30 | 120 | 25 | 1 to 2.4 | 26 | 36 | 20 | 26 | 2SK3703 |
| 2SK3415LS | TO-220FI(LS) | 60 | ±20 | 40 | 160 | 35 | 1 to 2.4 | 17 | 24 | 13 | 17 | 2SK3704 |

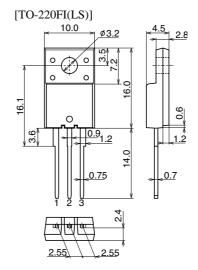
100V Existing Products *Under development

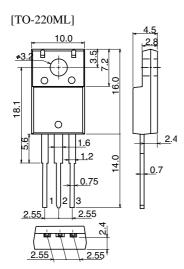
| | | VDSS | VGSS | ID | IDP | PD | VGS(off) | RDS(on) | VGS=4V | RDS(on) | VGS=10V | Recommended |
|----------|----------|------|------|-----|-----|---------|------------|-------------|-------------|-------------|-------------|-------------------|
| Type No. | Package | 1000 | 1000 | .0 | , | Tc=25°C | 100(0) | typ | max | typ | max | replacement |
| | | (V) | (V) | (A) | (A) | (W) | (V) | $(m\Omega)$ | $(m\Omega)$ | $(m\Omega)$ | $(m\Omega)$ | product |
| 2SK1904 | TO-220ML | 100 | ±15 | 10 | 40 | 25 | 1 to 2 | 160 | 220 | 120 | 160 | *2SK3706 |
| 2SK1905 | TO-220ML | 100 | ±20 | 12 | 48 | 25 | 1 to 2 | 135 | 180 | 100 | 135 | *2SK3706 |
| 2SK1906 | TO-220ML | 100 | ±15 | 20 | 80 | 30 | 1 to 2 | 80 | 110 | 60 | 80 | 2SK3707 |
| 2SK1427 | TO-220 | 100 | ±20 | 10 | 40 | 40 | 1.5 to 2.5 | _ | - | 120 | 160 | *2SK3706 |
| 2SK1428 | TO-220 | 100 | ±20 | 20 | 80 | 60 | 1.5 to 2.5 | _ | - | 75 | 100 | 2SK3707 |
| 2SK1429 | TO-220 | 100 | ±20 | 30 | 120 | 70 | 1.5 to 2.5 | _ | - | 40 | 55 | 2SK3708 |
| 2SK1430 | TO-220ML | 100 | ±20 | 10 | 40 | 25 | 1.5 to 2.5 | _ | - | 120 | 160 | *2SK3706 |
| 2SK1431 | TO-220ML | 100 | ±20 | 15 | 60 | 30 | 1.5 to 2.5 | _ | _ | 75 | 100 | 2SK3707 |
| 2SK1432 | TO-220ML | 100 | ±20 | 25 | 100 | 40 | 1.5 to 2.5 | _ | _ | 40 | 55 | 2SK3707 / 2SK3708 |

Power MOSFET for 60V/100V

Package Dimensions







- Specifications of any and all SANYO products described or contained herein stipulate the performance, characteristics, and functions of the described products in the independent state, and are not guarantees of the performance, characteristics, and functions of the described products as mounted in the customer's products or equipment. To verify symptoms and states that cannot be evaluated in an independent device, the customer should always evaluate and test devices mounted in the customer's products or equipment.
- SANYO Electric Co., Ltd. strives to supply high-quality high-reliability products. However, any and all semiconductor products fail with some probability. It is possible that these probabilistic failures could give rise to accidents or events that could endanger human lives, that could give rise to smoke or fire, or that could cause damage to other property. When designing equipment, adopt safety measures so that these kinds of accidents or events cannot occur. Such measures include but are not limited to protective circuits and error prevention circuits for safe design, redundant design, and structural design.
- In the event that any or all SANYO products(including technical data, services) described or contained herein are controlled under any of applicable local export control laws and regulations, such products must not be exported without obtaining the export license from the authorities concerned in accordance with the above law.
- No part of this publication may be reproduced or transmitted in any form or by any means, electronic or mechanical, including photocopying and recording, or any information storage or retrieval system, or otherwise, without the prior written permission of SANYO Electric Co., Ltd.
- Any and all information described or contained herein are subject to change without notice due to product/technology improvement, etc. When designing equipment, refer to the "Delivery Specification" for the SANYO product that you intend to use.
- Information (including circuit diagrams and circuit parameters) herein is for example only; it is not guaranteed for volume production. SANYO believes information herein is accurate and reliable, but no guarantees are made or implied regarding its use or any infringements of intellectual property rights or other rights of third parties.

This catalog provides information as of August, 2003. Specifications and information herein are subject to change without notice.