multicomp PRO

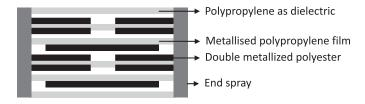


Features

- · Low loss polypropylene dielectric
- · High frequency & high voltage capability
- · High peak current
- High DV/DT
- Low ESR
- Reference standard-!EC 61071
- Flame retardant U L94- V0

Construction

Extended double metallised polyester electrodes with metallised polypropylene dielectric internal series connection

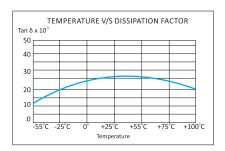


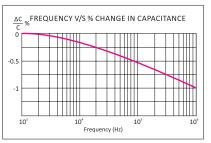
Applications

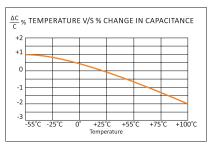
These capacitors are used in high voltage, high current and medium to high pulse applications such as:

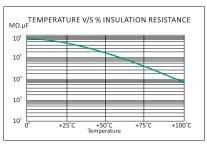
- Snubber circuits
- Speed control
- SMPS

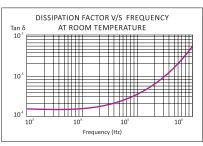
RoHS Compliant











Newark.com/multicomp-pro Farnell.com/multicomp-pro Element14.com/multicomp-pro





Technical Specifications

Physical Characteristics

Dielectric material : Polypropylene film

Electrode material : Double metallized polyester and metallized polypropylene film

Winding construction : Extended double metallised polyester electrodes with metallised polypropylene dielectric

internal series connection

Terminal : Tinned copper

Enclosure : UI94-VO Tape wrap with thermosetting resin end fill

Electrical Characteristics

Capacitance range : 0.0151-!F to 51-!F Capacity tolerance : $\pm 5\%(J), \pm 10\%(K)$

Rated voltage V DC : 600, 850, 1000, 1200, 1600, 2000, 2500, 3000

Rated voltage V AC : 275,450,500,500,630,630,700,750,

Test voltage between terminals: 2 x rated V DC for 10 sees.

Test voltage terminal to case : 3 KV AC

Dissipation factor : < 0.0005 at 1Khz and + 25"C

Insulation resistance : >100,000 x IIF at 100 VDC after 2 min

Temperature range : -55°C to +105°C

Upto + BS"C full rated voltage can be applied. However, at +IOS"C only half the rated

voltage can be applied.

Marking on Capacitors

Each capacitor will have the following information printed on it, sequentially:

- The Company name in words ALCON
- · The capacitor grade viz MP-4A
- The capacitance value μF
- · The rated voltage V DC
- Capacity tolerance and manufacturing date code
- · Design reference number on non-standard capacitors

Working voltage 850 V DC (450 V AC)

Rated Capacitance µF	Din	nensions	s in mm	*	Case Code	DV/DT V/μ Sec	I Peak Amps	Irms Max at 70°C Amps	Typical ESR at 100khz mΩ	Part Number
	Tmax	Wmax	Lmax	d						
0.22	11.5	18	34	1	BM	700	154	7	8	MP004185
0.33	14.5	20.5	34	1	BF	700	231	8.3	7	MP004187
0.47	17	23.5	34	1	ВО	700	329	10.8	5	MP004189
0.68	21	27	34	1.2	BP	700	476	13.3	4	MP004192
1	17.5	27	46	1.2	BQ	400	400	12.7	5	MP004193
1.5	21.5	31	46	1.2	BR	400	600	15.8	4	MP004196

Newark.com/multicomp-pro Farnell.com/multicomp-pro Element14.com/multicomp-pro





Working Voltage 1000 V DC (500 V AC)

Rated Capacitance µF	Din	nensions	s in mm	*	Case Code	DV/DT V/μ Sec	I Peak Amps	Irms Max at 70°C Amps	Typical ESR at 100khz mΩ	Part Number
	Tmax	Wmax	Lmax	d						
1.5	25.5	34.5	46	1.2	СВ	480	720	17.4	4	MP004197
0.22	13.5	20	34	1	BW	850	187	8.2	7	MP004199
0.33	16.5	23	34	1	ВХ	850	280	9.6	6	MP004201
0.47	20	26.5	34	1.2	BY	850	399	11.6	5	MP004203
0.68	24	30.5	34	1.2	BZ	850	578	13.1	5	MP004209
1	20.5	30	46	1.2	CA	480	480	13.7	5	MP004237

Working voltage 1200 V DC (500 V AC)

Rated Capacitance µF	Dim	nensions	s in mm	*	Case Code	DV/DT V/μ Sec	l Peak Amps	Irms Max at 70°C Amps	Typical ESR at 100khz mΩ	Part Number
	Tmax	Wmax	Lmax	d						
0.47	17.5	27	46	1.2	BQ	650	305	10.8	7	MP004205
1	26.5	36	46	1.2	ВТ	650	650	15.8	5	MP004211
1.5	27.5	40	54	1.2	CE	500	750	19.6	4	MP004213
0.22	17.5	23.5	34	1	BG	1150	253	9.2	7	MP004217
0.33	14.5	24	46	1	CD	650	214	10.1	7	MP004225
0.68	21.5	31	46	1.2	BR	650	442	13.2	6	MP004232

Working Voltage 1600V DC (630V AC)

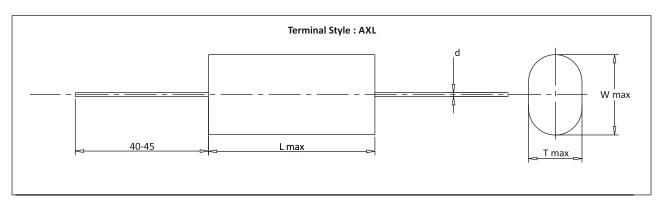
Rated Capacitance µF	Din	nensions	s in mm	*	Case Code	DV/DT V/μ Sec	l Peak Amps	Irms Max at 70°C Amps	Typical ESR at 100khz mΩ	Part Number
	Tmax	Wmax	Lmax	d						
0.15	17.5	24	34	1	CF	1400	210	11.2	5	MP004215
0.22	21.5	28	34	1.2	CG	1400	308	10.2	7	MP004219
0.33	18	27.5	46	1.2	BI	800	264	11.1	7	MP004223
0.47	22	31.5	46	1.2	СН	800	376	13.2	6	MP004230
0.68	27	36	46	1.2	CI	800	544	14.4	6	MP004233
1	33	43.2	46	1.2	CJ	800	800	17.8	5	MP004239



Working voltage 2000 V DC (630 V AC)

Rated Capacitance µF	Din	nensions	s in mm	*	Case Code	DV/DT V/μ Sec	l Peak Amps	Irms Max at 70°C Amps	Typical ESR at 100khz mΩ	Part Number
	Tmax	Wmax	Lmax	d						
0.47	26	35.5	46	1.2	CN	950	446	14.5	6	MP004207
0.22	17.5	26.5	46	1	CM	950	209	10.2	8	MP004221
0.33	21.5	31	46	1.2	BR	950	313	11.2	8	MP004227
0.68	26.6	39.2	54	1.2	CP	750	510	15.8	6	MP004235
1	33	45.5	54	1.2	CQ	750	750	19.5	5	MP004241

Capacitor Drawing and TerminalStyle



Dimensions : Millimetres

Precaution

- 1. These capacitors are not suitable for 'across the line' applications
- 2. V AC {rated}:Frequency should be less than 1000Hz
- 3. V DC{rated): 1.4 × Vrms + V DC should be less than rated V DC
- 4. MAX ESR =Typical ESR +30%

Important Notice: This data sheet and its contents (the "Information") belong to the members of the AVNET group of companies (the "Group") or are licensed to it. No licence is granted for the use of it other than for information purposes in connection with the products to which it relates. No licence of any intellectual property rights is granted. The Information is subject to change without notice and replaces all data sheets previously supplied. The Information supplied is believed to be accurate but the Group assumes no responsibility for its accuracy or completeness, any error in or omission from it or for any use made of it. Users of this data sheet should check for themselves the Information and the suitability of the products for their purpose and not make any assumptions based on information included or omitted. Liability for loss or damage resulting from any reliance on the Information or use of it (including liability resulting from negligence or where the Group was aware of the possibility of such loss or damage arising) is excluded. This will not operate to limit or restrict the Group's liability for death or personal injury resulting from its negligence. Multicomp Pro is the registered trademark of Premier Farnell Limited 2019.

Newark.com/multicomp-pro Farnell.com/multicomp-pro Element14.com/multicomp-pro



15/06/20 V1.0