

TABLE 9				
POSITION	" <u>T</u> "			
-005	3.00 [0.118]			
-010	5.50 [0.216]			
-020	10.50 [0.413]			
-030	15.50 [0.610]			
-040	20.50 [0.807]			
-050	25.50 [1.004]			
-060	30.50 [1.201]			
-070	35.50 [1.398]			
-075	38.00 [1.496]			

IN PROCESS 1 CUT T-1M59-XX.X-X TERMINAL COMBS (ALL TAILS SAME DIRECTION)

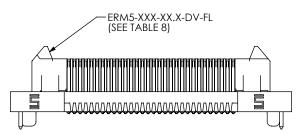
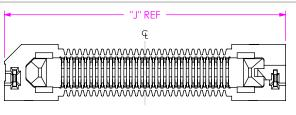
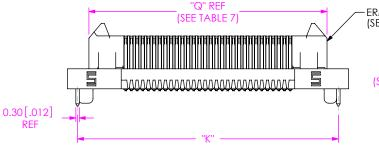
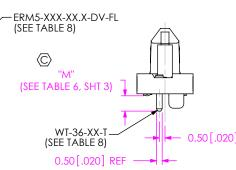


FIG 4 (ERM5-030-02.0-X-DV-WT SHOWN) (SAME AS FIG 3) (NOT AVAILABLE WITH -FL)







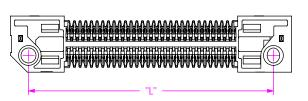


FIG 3 (ERM5-030-02,0-X-DV-FL SHOWN) (SAME AS FIG 1 EXCEPT AS SHOWN) (NOT AVAILABLE WITH -WT, ONLY AVAILABLE UP TO 30 POSITIONS)

TABLE 7					
POSITION	"ل"	"K"	"L"	"Q"	
-005	12.30 [0.484]	10.50 [0.413]	9.10 [0.358]	8.50 [0.335]	
-010	14.80 [0.583]	13.00 [0.512]	11.60 [0.457]	11.50 [0.453]	
-020	19.80 [0.780]	18.00 [0.709]	16.60 [0.654]	16.00 [0.630]	
-030	24.80 [0.976]	23.00 [0.906]	21.60 [0.850]	21.00 [0.827]	
-040	29.80 [1.173]	28.00 [1.102]	26.60 [1.047]	26.00 [1.024]	
-050	34.80 [1.370]	33.00 [1.299]	31.60 [1.244]	31.00 [1.220]	
-060	39.80 [1.567]	38.00 [1.496]	36.60 [1.441]	36.00 [1.417]	
-070	44.80 [1.764]	43.00 [1.693]	41.60 [1.638]	41.00 [1.614]	
-075	47.30 [1.862]	45.50 [1.791]	44.10 [1.736]	43.50 [1.713]	

TABLE 8				
LEAD STYLE	ERM5-XXX-XX X-DV-XX	WT-36-XX-T		
-02.0	ERM5-XXX-02.0-DV-FL	WT-36-05-T		
-05.0	ERM5-XXX-05.0-DV-FL	WT-36-01-T		
-04.0	ERM5-XXX-04.0-DV-FL	WT-36-06-T		

THIS DOCUMENT CONTAINS CONFIDENTIAL AND PROPRIETARY INFORMATION AND ALL DESIGN, MANUFACTURING, REPRODUCTION, USE, PATENT RIGHTS
AND SALES RIGHTS ARE EXPRESSLY RESERVED BY SAMTEC, INC. THIS DOCUMENT SHALL NOT BE DISCLOSED, IN WHOLE OR PART, TO ANY UNAUTHORIZED PERSON OR ENTITY NOR REPRODUCED, TRANSFERRED OR INCORPORATED IN ANY OTHER PROJECT IN ANY MANNER WITHOUT THE EXPRESS WRITTEN CONSENT OF SAMTEC, INC.

DO NOT SCALE DRAWING

SHEET SCALE: 3:1



520 PARK EAST BLVD, NEW ALBANY, IN 47150 PHONE: 812-944-6733 FAX: 812-948-5047 e-Mail info@SAMTEC.com code 55322

BY: DAVID W

.5MM EDGE RATE TERMINAL ASSEMBLY

ERM5-XXX-XX.X-X-DV-XX-TR 4/30/2008

SHEET 2 OF 4

F:\DWG\MISC\MKTG\ERM5-XXX-XX.X-X-DV-XX-TR-MKT.SLDDRW

REF

REVISION AC

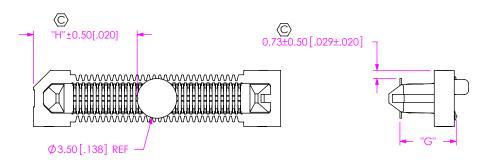
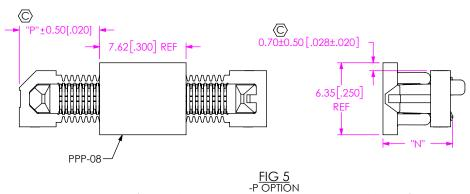


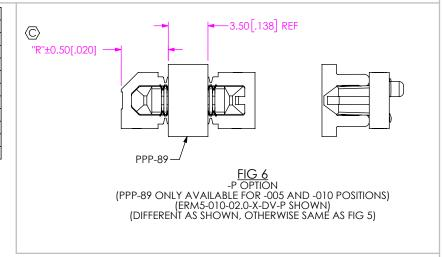
FIG 2 -K OPTION (USE K-DOT-.138-.250-.005) (ERM5-030-02.0-X-DV-K SHOWN)



-POPTION (PPP-08 ONLY AVAILABLE FOR -020 THRU -075 POSITIONS) (ERM5-030-02.0-X-DV-P SHOWN)

	TABLE 5							
POSITION		"H"		"P"			"R"	
POSITION	-K	-WT-K	-FL-K	-P	-WT-P	-FL-P	-P	-WT-P
-005	2.90 [0.114]	4.40 [0.173]	4.40 [0.173]	-	-	-	2.90 [0.065]	4.40 [0.124]
-010	4.15 [0.163]	5.65 [0.222]	5.65 [0.222]	-	-	-	4.15 [0.163]	5.65 [0.222]
-020	6.65 [0.262]	8.15 [0.321]	8.15 [0.321]	4.59 [0.181]	6.09 [0.240]	6.09 [0.240]	-	-
-030	9.15 [0.360]	10.65 [0.419]	10.65 [0.419]	7.09 [0.279]	8.59 [0.338]	8.59 [0.338]	i	ı
-040	11.65 [0.459]	13.15 [0.518]	-	9.59 [0.378]	11.09 [0.437]	ı	1	ı
-050	14.15 [0.557]	15.65 [0.616]	-	12.09 [0.476]	13.59 [0.535]	-	-	•
-060	16.65 [0.656]	18.15 [0.715]	-	14.59 [0.574]	16.09 [0.633]	ı	i	ı
-070	19.15 [0.754]	20.65 [0.813]	-	17.09 [0.673]	18.59 [0.732]	ı	-	-
-075	20.40 [0.803]	21.90 [0.862]	-	18.34 [0.722]	19.84 [0.781]	ı	-	ı

TABLE 6						
LEAD STYLE	"E"	"F"	"G"	"M"	"N"	"S"
-02.0	1.94 [0.076]	4.84 [0.191]	4.97 [0.196]	1.35 [0.053]	6.11 [0.241]	5.94 [0.234]
-05.0	4.94 [0.194]	7.84 [0.309]	7.97 [0.314]	1.40 [0.055]	9.11 [0.359]	8.94 [0.352]
-04.0	3.94 [0.155]	6.84 [0.269]	6.97 [0.274]	1.12 [0.044]	8.11 [0.319]	7.94 [0.313]



* PROPRIETARY NOTE

THIS DOCUMENT CONTAINS CONFIDENTIAL AND PROPRIETARY INFORMATION AND ALL DESIGN, MANUFACTURES, REPRODUCTION, USE, PATENT RIGHTS AND SAES RIGHTS ARE DAWRESSY RESERVED BY SAMTEC, INC. THIS DOCUMENT SHALL NOT BE ESCLOSED, IN WHOLE OF PART, TO ANY UNAUTHORIZED PERSON OR BRITTY NOR PREPRODUCED, TRANSFERRED OR INCORPORATE IN ANY OTHER PROJECT IN ANY MANNER WITHOUT THE EXPRESS WRITTEN CONSENSOR OF SAMTEC, MAY MANNER WITHOUT THE EXPRESS WRITTEN CONSENSOR OF SAMTEC, MAY

DO NOT SCALE DRAWING

SHEET SCALE: 3:1



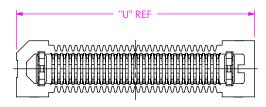
520 PARK EAST BLVD, NEW ALBANY, IN 47150 PHONE: 812-944-6733 FAX: 812-948-5047 e-Mail info@SAMTEC.com code 55322

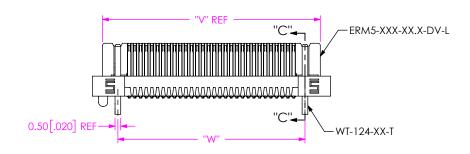
DESCRIP

.5MM EDGE RATE TERMINAL ASSEMBLY

ERM5-XXX-XX.X-X-DV-XX-TR
BY: DAVID W 4/30/2008 SHEET 3 OF 4

F:\DWG\MISC\MKTG\ERM5-XXX-XX.X-X-DV-XX-TR-MKT.SLDDRW





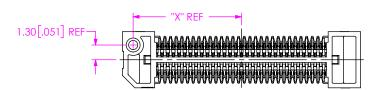
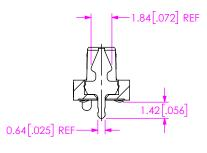


FIG 7 (ERM5-030-02.0-X-DV-L SHOWN) (SAME AS FIG 1 EXCEPT AS SHOWN) NOT RELEASED

TABLE 11					
POSITION	"U"	"V"	"W"	"X"	
-020	16.00 [0.630]	14.20 [0.559]	11.500 [0.4528]	7.05 [0.630]	
-030	21.00 [0.827]	19.20 [0.756]	16.500 [0.6496]	9.55 [0.827]	
-040	26.00 [1.024]	24.20 [0.953]	21.500 [0.8465]	12.05 [1.024]	



SECTION "C"-"C"

TABLE 10				
LEAD STYLE	ERM5-XXX-XX.X-DV-XX	WT-124-XX-T		
-02.0	ERM5-XXX-02.0-DV-L	WT-124-01-T		
-05.0	ERM5-XXX-05.0-DV-L	WT-124-02-T		

PROPRIETARY NOTE
 THIS DOCUMENT CONTAINS CONTIDENTIAL AND
PRIORIETARY INFORMATION AND ALL DESIGN,
MANUFACTURING, REPRODUCTION, USE, PATENT RIGHTS
AND SALES RIGHTS ARE EXPRESSLY RESERVED BY SAMTEC,
INC. THIS DOCUMENT SHALL NOT BE DISCLOSED, IN WHOTHOR
RPART, TO ANY UNAUTH-INERGE PERSON OR ENTITY
OF REPRODUCED, TRANSFERRED OR INCORPORATE DIN ANY
OTHER PROJECT IN ANY MANINER WITHOUT THE EXPRESS

WRITTEN CONSENT OF SAMTEC, INC.

520 PARK EAST BLVD, NEW ALBANY, IN 47150 PHONE: 812-944-6733 FAX: 812-948-5047 e-Mail info@SAMTEC.com code 55322

DO NOT SCALE DRAWING

SHEET SCALE: 3:1

.5MM EDGE RATE TERMINAL ASSEMBLY

ERM5-XXX-XX.X-X-DV-XX-TR
BY: DAVID W 4/30/2008 SHEET 4 OF 4

F:\DWG\MISC\MKTG\ERM5-XXX-XX.X-X-DV-XX-TR-MKT.SLDDRW