

# QPQ1909 Wi-Fi edgeBoost BAW Filter

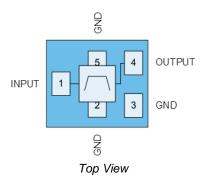
#### **Product Overview**

The Qorvo® QPQ1909 is an high-performance, high power, Bulk Acoustic Wave (BAW) band-pass filter with extremely steep skirts, simultaneously exhibiting low loss in the Wi-Fi band (Channels 1-14) and high near-in rejection in the 2.4GHz bands.

The filter module is specifically designed to enable industry leading bandedge performance in Wi-Fi applications that result in higher regulatory power capability in more Wi-Fi channels than systems with no or traditional filter solutions. End users will see a better capability to deliver Quality of Service (QoS) features at a system level. With Channels 1-14 enabled, users can accommodate any regulatory region needed by the end product

Using common module packaging techniques to achieve the industry standard footprint while negating as many external passive placements to help end users ease of integration into their circuits

# **Functional Block Diagram**



# QOCVO QPQ1909

5 Pad 1.4x1.2mm Laminate Package

#### **Key Features**

- 2402-2494 MHz
- Low Insertion Loss in Wi-Fi Channels 1-14
- Increased bandedge compliance for more Wi-Fi channels
- Extended temperature performance from 0 to +90 °C
- High power handling to +30dBm averaged Input Power

### **Applications**

- Access Points
- Wireless Routers
- Residential Gateways
- Customer Premise Equipment
- Internet of Things

## **Ordering Information**

Part Number	Description
QPQ1909SB	Sample bag with 5 pieces
QPQ1909SR	7" reel with 100 pieces
QPQ1909TR13	13" reel with 10,000 pieces
QPQ1909EVB-01	Assembled Evaluation Board



## **Absolute Maximum Ratings**

Parameter	Conditions	Rating
Operating Case Temperature	No damage	-40 to 105 °C
Storage Temperature		-40 to 125 °C

Exceeding any one or a combination of the Absolute Maximum Rating conditions may cause permanent damage to the device.

# **Minimum Lifetime Ratings**

Parameter	Conditions	Rating
Power Handling MTTF >1M hours, +90°C	802.11n MCS0 signal, 10dB PAR, applied to Pin 1	+30 dBm

#### **Recommended Operating Conditions**

Parameter	Min.	Тур.	Max.	Units
Toperating*	0		+90	°C

Electrical specifications are measured at specified test conditions. Specifications are not guaranteed over all recommended operating conditions. \* Toperating is temperature at the package ground

## **Electrical Specifications**


Parameter	Conditions	Min.	Тур.	Max.	Units	
(INPUT-OUTPUT) (1)(4)	Unless otherwis	Unless otherwise noted: Typ. T = 45°C				
	f = 2402.5-2421.5 MHz (CH1)	-	1.2	2.0	dB	
	f = 2407.5-2426.5 MHz (CH2)	-	1.0	1.5	dB	
Insertion Loss (2)	f = 2412.5-2476.5 MHz (CH3-12)	-	0.9	1.5	dB	
	f = 2462.5-2481.5 MHz (CH13)	-	0.8	1.5	dB	
	f = 2474.5-2493.5 MHz (CH14)	-	1.0	2.0	dB	
	f = 2402.5-2421.5 MHz (CH1)	-	1.3	4.7	dB	
	f = 2407.5-2426.5 MHz (CH2)	-	0.6	2.0	dB	
Amplitude Variation	f = 2412.5-2476.5 MHz (CH3-12)	-	0.4	1.4	dB	
	f = 2462.5-2481.5 MHz (CH13)	-	0.3	0.8	dB	
	f = 2474.5-2493.5 MHz (CH14)	-	0.6	2.1	dB	
INPUT VSWR	f = 2402.5-2493.5 MHz		1.5:1	2.8:1		
OUTPUT VSWR	f = 2402.5-2493.5 MHz		1.5:1	2.7:1		
INPUT Return Loss	f = 2402.5-2493.5 MHz		14		dB	
OUTPUT Return Loss	f = 2402.5-2493.5 MHz		14		dB	
Attachia	f = 1900 - 2300 MHz <sup>(3)</sup>	17	20	-	dB	
Attentuation	f = 2300 - 2390 MHz <sup>(3)</sup>	19	26	-	dB	

#### Notes:

- All specifications are based on the QPQ1909 Applications Circuit
- 2)
- 3)
- Data is the integrated value of the linear s-parameter over 19 MHz channel
  Data is the integrated value of the linear s-parameter over 5 MHz range at the specified temperature
  Pin 1 must be used for input. The large signal performance of this filter, such as power handling, may not be symmetric.



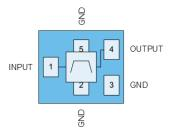
#### **Evaluation Board Schematic**



#### **Bill of Material**

Ref. Des.	Value	Description	Manuf.	Part number
-	-	Printed Circuit Board		
U1	-	Wi-Fi Bandedge BAW Filter	Qorvo	QPQ1909

# **Pin Configuration and Description**



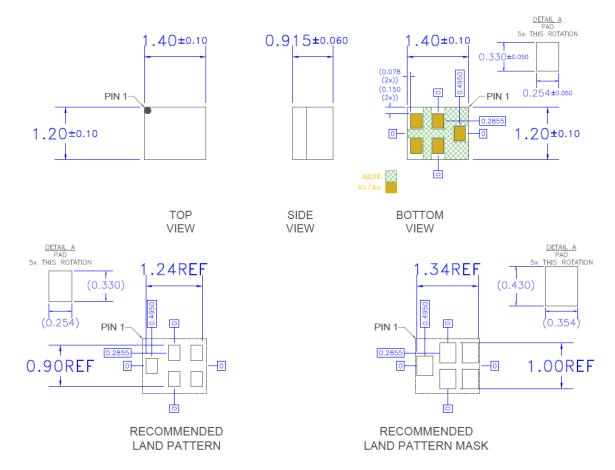
Top View

Pin Number	Label	Description
_1	INPUT	RF input. Internally matched to 50 Ω.
2	GND	Ground connection.
3	GND	Ground connection.
4	OUTPUT	RF bi-directional antenna port. Internally matched to 50 Ω.
5	GND	Ground connection.



#### **Mechanical Information**

#### **Dimensions and PCB Mounting Pattern**



#### Notes:

- 1. All dimensions are in millimeters. Angles are in degrees.
- Dimension and tolerance formats conform to ASME Y14.4M-1994.
- 3. The terminal #1 identifier and terminal numbering conform to JESD 95-1 SPP-012.

#### **Handling Precautions**

Parameter	Rating	Standard	_	
ESD – Human Body Model (HBM)	Class 1B (500V)	ANSI/ESD/JEDEC JS-001		Caution!
ESD – Charged Device Model (CDM)	Class C3 (1000V)	ANSI/ESD/JEDEC JS-002	124	ESD ser
MSL – Moisture Sensitivity Level	Level 3	IPC/JEDEC J-STD-020		LOD 001

nsitive device

#### **Solderability**

Compatible with both lead-free (260 °C max. reflow temperature) and tin/lead (245 °C max. reflow temperature) soldering processes.

Package lead plating: Electroless Ni/Electroless Pd/Immersion Au (ENEPIG)

#### **RoHS Compliance**

This part is compliant with the 2011/65/EU RoHS directive (Restrictions on the Use of Certain Hazardous Substances in Electrical and Electronic Equipment), as amended by Directive 2015/863/EU.

This product also has the following attributes:

- Lead free
- Halogen Free (Chlorine, Bromine)
- Antimony Free
- TBBP-A (C<sub>15</sub>H<sub>12</sub>Br<sub>4</sub>0<sub>2</sub>) Free
- **SVHC Free**



#### **Contact Information**

For the latest specifications, additional product information, worldwide sales and distribution locations:

Web: www.gorvo.com Tel: 1-844-890-8163

Email: customer.support@gorvo.com

## **Important Notice**

The information contained herein is believed to be reliable; however, Qorvo makes no warranties regarding the information contained herein and assumes no responsibility or liability whatsoever for the use of the information contained herein. All information contained herein is subject to change without notice. Customers should obtain and verify the latest relevant information before placing orders for Qorvo products. The information contained herein or any use of such information does not grant, explicitly or implicitly, to any party any patent rights, licenses, or any other intellectual property rights, whether with regard to such information itself or anything described by such information. THIS INFORMATION DOES NOT CONSTITUTÉ A WARRANTY WITH RÉSPECT TO THE PRODUCTS DESCRIBED HEREIN, AND QORVO HEREBY DISCLAIMS ANY AND ALL WARRANTIES WITH RESPECT TO SUCH PRODUCTS WHETHER EXPRESS OR IMPLIED BY LAW, COURSE OF DEALING, COURSE OF PERFORMANCE, USAGE OF TRADE OR OTHERWISE, INCLUDING THE IMPLIED WARRANTIES OF MERCHANTABILITY AND FITNESS FOR A PARTICULAR PURPOSE. Without limiting the generality of the foregoing, Qorvo products are not warranted or authorized for use as critical components in medical, life-saving, or life-sustaining applications, or other applications where a failure would reasonably be expected to cause severe personal injury or death.

Copyright 2020 @ Qorvo, Inc. | Qorvo is a registered trademark of Qorvo, Inc.