

Please be informed that the data shown in this PDF Document is generated from our Online Catalog. Please find the complete data in the user's documentation. Our General Terms of Use for Downloads are valid (http://phoenixcontact.com/download)



Flush-type connector, 8-position, Socket, straight, M8, A-coded, PCB mounting, SMD

### Your advantages

- ☑ Reduced mounting costs thanks to two-piece device connector
- ☑ Packaging available for automated pick and place assembly
- ☑ Easy device integration thanks to mechanical port screw connections with threaded attachment, press-in contour or direct integration in the front plate
- Additional gasket for the device when not plugged in



### **Key Commercial Data**

Packing unit	60 pc
Minimum order quantity	60 pc
GTIN	4 046356 988247
GTIN	4046356988247
Weight per Piece (excluding packing)	2.900 g
Custom tariff number	85366990
Country of origin	Germany

### Technical data

#### Ambient conditions

Ambient temperature (operation)	-25 °C 105 °C (Plug / socket)
	-40 °C 105 °C (without mechanical actuation)
Degree of protection	IP67 (correctly plugged in and locked)

#### General

	The electrical and mechanical data specified assume that the connector	
Note	pair is correctly locked and mounted. If the connector is unlocked and if	
	there is a danger of contamination, the connector must be sealed using	



## Technical data

### General

	a protective cap > IP54. Influences arising from litz wires, cables or PCB assembly must also be taken into consideration.	
Rated current at 40°C	1.5 A	
Rated voltage	30 V AC	
	30 V DC	
Number of positions	8	
Insulation resistance	≤ 100 MΩ	
Coding	A - standard	
Standards/regulations	M8 connector IEC 61076-2-104	
Overvoltage category	II	
Connection method	SMD	
Insertion/withdrawal cycles	> 100	
Mounting type	PCB mounting	
Type of packaging	Tray	

#### Material

Flammability rating according to UL 94	V0
Contact material	CuZn
Contact surface material	Au
Contact carrier material	PA
Sealing material	FKM

### Cable

Standards/specifications	M8 connector IEC 61076-2-104

### Standards and Regulations

Standard designation	M8 connector
Standards/regulations	IEC 61076-2-104
Flammability rating according to UL 94	V0

### **Environmental Product Compliance**

REACh SVHC	Lead 7439-92-1
China RoHS	Environmentally Friendly Use Period = 50
	For details about hazardous substances go to tab "Downloads", Category "Manufacturer's declaration"

# Drawings

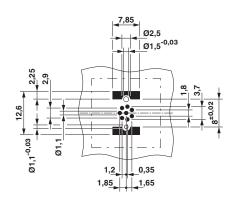


Schematic diagram



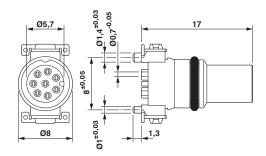
Connector pin assignment of M8 socket, 8-pos., view of socket side

Drilling diagram

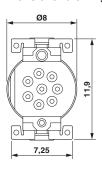


Socket drilling diagram

Dimensional drawing



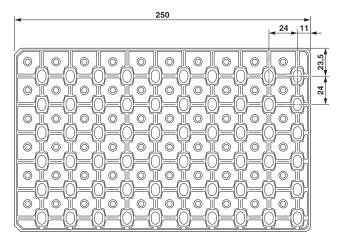
Dimensional drawing

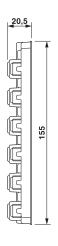


M8 flush-type socket

View of solder side

Dimensional drawing





SMD tray packaging



## Classifications

### eCl@ss

eCl@ss 5.1	27143400
eCl@ss 6.0	27279200
eCl@ss 7.0	27440103
eCl@ss 8.0	27440103
eCl@ss 9.0	27440102

### **ETIM**

ETIM 5.0	EC002061
ETIM 6.0	EC002061

### **UNSPSC**

UNSPSC 13.2	39121413

# Approvals

Approvals

Approvals

EAC / cULus Recognized

Ex Approvals

### Approval details

EAC	<b>P</b> [	B.01742
-----	------------	---------

cULus Recognized	c <b>911</b> us	http://database.ul.com/cgi-bin/XYV/template/LISEXT/1FRAME/index.htm E221474-20160		E221474-20160506
Nominal voltage UN			30 V	
Nominal current IN			1.5 A	

### Accessories

Accessories

Contact insert



### Accessories

Sample set - SACC-CIP-M8FS-8P SMD-SP - 1418664



Sample set, 8-position, Socket, straight, M8, A-coded, PCB mounting, SMD

#### Panel mounting base

Housing screw connection - SACC-BP-F-M8/M12 SMD - 1412506



M8 socket, rear mounting

Housing screw connection - SACC-FP-F-M8/M10 SMD - 1412504



M8 female connector, front mounting SMD with M10 screw fastening

Housing screw connection - SACC-FP-F-M8/PRESS SMD - 1412501



M8 socket, press-in mounting

Phoenix Contact 2018 © - all rights reserved http://www.phoenixcontact.com