

600 W Transient Voltage Suppressor

5 August 2024

Product data sheet

1. General description

600 W uni- and bi-directional Transient Voltage Suppressor (TVS) in a SMB Surface-Mounted Device (SMD) plastic package, designed for transient voltage protection.

2. Features and benefits

- Rated peak pulse power at 10/1000 µs waveform: P_{PPM} = 600 W
- Reverse standoff voltage: V_{RWM} = 7 V to 220 V
- Reverse current: I_R less than 1 μ A for V_{RWM} ≥ 11V
- Excellent clamping capability
- Small plastic package suitable for surface-mounted design

3. Applications

- Power supply protection
- Power management
- Telecom, Computer, Industrial and Consumer electronics application

4. Quick reference data

Table 1. Quick reference data

Symbol	Parameter	Conditions		Min	Тур	Max	Unit
V _{RWM}	reverse standoff voltage	T _{amb} = 25 °C		7	-	220	V
P _{PPM}	rated peak pulse power	t _p = 10/1000 μs; T _{amb} = 25 °C	[1]	-	-	600	W

[1] In accordance with IEC 61643-321 (10/1000 µs current waveform).



5. Pinning information

Pin	Description uni- directional	Description bi- directional	Simplified outline	Graphic symbol
1	cathode [1] [2]	cathode 1		к 🔣 А
2	anode	cathode 2	Transparent top view SMB (SOD1002-1)	sym035 K1 K2 sym045

[1] The marking bar indicates the cathode for uni-directional device.

[2] Marking bar is used for uni-directional device only.

6. Ordering information

Table 3. Ordering information

Type number[1]	Package		
	Name	Description	Version
SMBJ series	SMB	plastic, surface mounted package; 2 terminals; 4.32 mm × 3.62 mm × 2.30 mm body	SOD1002-1

[1] The series consists of 92 types with reverse standoff voltages from 7 V to 220 V.

7. Marking

Table 4. Marking codes

Type number	Marking code	Type number	Marking code
SMBJ7.0A	AA5	SMBJ7.0CA	AG3
SMBJ7.5A	AA6	SMBJ7.5CA	AG4
SMBJ8.0A	AA7	SMBJ8.0CA	AG5
SMBJ8.5A	AA8	SMBJ8.5CA	AG6
SMBJ9.0A	AA9	SMBJ9.0CA	AG7
SMBJ10A	AB2	SMBJ10CA	AG8
SMBJ11A	AB3	SMBJ11CA	AG9
SMBJ12A	AB4	SMBJ12CA	AH2
SMBJ13A	AB5	SMBJ13CA	AH3
SMBJ14A	AB6	SMBJ14CA	AH4
SMBJ15A	AB7	SMBJ15CA	AH5
SMBJ16A	AB8	SMBJ16CA	AH6
SMBJ17A	AB9	SMBJ17CA	AH7
SMBJ18A	AC2	SMBJ18CA	AH8
SMBJ20A	AC3	SMBJ20CA	AH9
SMBJ22A	AC4	SMBJ22CA	AJ2
SMBJ24A	AC5	SMBJ24CA	AJ3
SMBJ26A	AC6	SMBJ26CA	AJ4
SMBJ28A	AC7	SMBJ28CA	AJ5

600 W Transient Voltage Suppressor

Type number	Marking code	Type number	Marking code
SMBJ30A	AC8	SMBJ30CA	AJ6
SMBJ33A	AC9	SMBJ33CA	AJ7
SMBJ36A	AD2	SMBJ36CA	AJ8
SMBJ40A	AD3	SMBJ40CA	AJ9
SMBJ43A	AD4	SMBJ43CA	AK2
SMBJ45A	AD5	SMBJ45CA	АКЗ
SMBJ48A	AD6	SMBJ48CA	AK4
SMBJ51A	AD7	SMBJ51CA	AK5
SMBJ54A	AD8	SMBJ54CA	AK6
SMBJ58A	AD9	SMBJ58CA	AK7
SMBJ60A	AE2	SMBJ60CA	AK8
SMBJ64A	AE3	SMBJ64CA	AK9
SMBJ70A	AE4	SMBJ70CA	AL2
SMBJ75A	AE5	SMBJ75CA	AL3
SMBJ78A	AE6	SMBJ78CA	AL4
SMBJ85A	AE7	SMBJ85CA	AL5
SMBJ90A	AE8	SMBJ90CA	AL6
SMBJ100A	AE9	SMBJ100CA	AL7
SMBJ110A	AF2	SMBJ110CA	AL8
SMBJ120A	AF3	SMBJ120CA	AL9
SMBJ130A	AF4	SMBJ130CA	AM2
SMBJ150A	AF5	SMBJ150CA	AM3
SMBJ160A	AF6	SMBJ160CA	AM4
SMBJ170A	AF7	SMBJ170CA	AM5
SMBJ180A	AF8	SMBJ180CA	AM6
SMBJ200A	AF9	SMBJ200CA	AM7
SMBJ220A	AG2	SMBJ220CA	AM8

8. Limiting values

Table 5. Limiting values

In accordance with the Absolute Maximum Rating System (IEC 60134).

Symbol	Parameter	Conditions		Min	Max	Unit
Per diode						
P _{PPM}	rated peak pulse power	t _p = 10/1000 μs	[1]	-	600	W
I _{PPM}	rated peak pulse current	t _p = 10/1000 μs	[1]	-	see table 8	A
Tj	junction temperature			-	150	°C
T _{amb}	ambient temperature			-55	150	°C
T _{stg}	storage temperature			-55	150	°C

[1] In accordance with IEC 61643-321 (10/1000 μs current waveform).

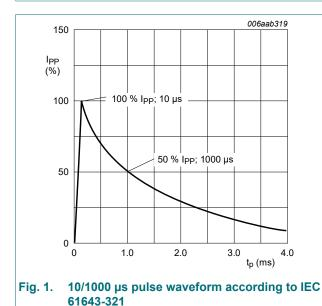
Table 6. ESD maximum ratings

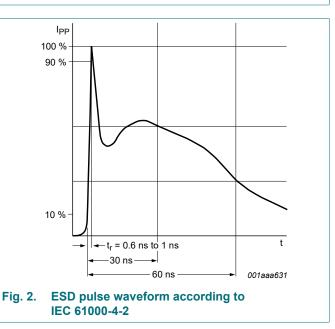
Symbol	Parameter	Conditions		Min	Мах	Unit
Per diode						
V _{ESD}	electrostatic discharge voltage	IEC 61000-4-2; contact discharge; T _{amb} = 25°C	[1]	-	30	kV

[1] Device stressed with ten non-repetitive ESD pulses.

Table 7. ESD standards compliance

Standard	
Per diode	
IEC 61000-4-2; level 4 (ESD)	> 15 kV (air); > 8 kV (contact)
MIL-STD-883; class 3 (human body model)	> 4kV





9. Characteristics

Table 8. Characteristics per type;

 T_{amb} = 25°C unless otherwise specified.

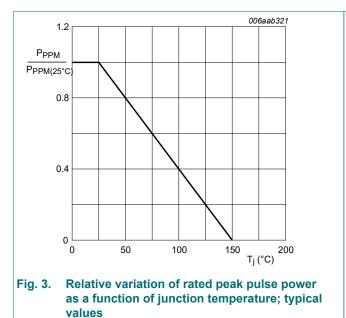
Type number		Reverse standoff voltage V _{RWM} (V)	standoff V _{BR} (V) at test current I _T voltage		Reverse leakage current I _{RM} at V _{RWM} (µA	Test current I _T (mA)			
uni-directional	bi-directional	Max	Min	Тур	Max	Max		Max	I _{PPM} (A)
SMBJ7.0A	SMBJ7.0CA	7.0	7.78	8.19	8.60	200/400	10	12.0	50.0
SMBJ7.5A	SMBJ7.5CA	7.5	8.33	8.77	9.21	100/200	1	12.9	46.6
SMBJ8.0A	SMBJ8.0CA	8.0	8.89	9.36	9.83	50/100	1	13.6	44.2
SMBJ8.5A	SMBJ8.5CA	8.5	9.44	9.92	10.40	20/40	1	14.4	41.7
SMBJ9.0A	SMBJ9.0CA	9.0	10.00	10.55	11.10	10/20	1	15.4	39.0
SMBJ10A	SMBJ10CA	10	11.10	11.70	12.30	5/10	1	17.0	35.3
SMBJ11A	SMBJ11CA	11	12.20	12.85	13.50	1	1	18.2	33.0
SMBJ12A	SMBJ12CA	12	13.30	14.00	14.70	1	1	19.9	30.2
SMBJ13A	SMBJ13CA	13	14.40	15.15	15.90	1	1	21.5	28.0
SMBJ14A	SMBJ14CA	14	15.60	16.40	17.20	1	1	23.2	25.9
SMBJ15A	SMBJ15CA	15	16.70	17.60	18.50	1	1	24.4	24.6
SMBJ16A	SMBJ16CA	16	17.80	18.75	19.70	1	1	26.0	23.1
SMBJ17A	SMBJ17CA	17	18.90	19.90	20.90	1	1	27.6	21.8
SMBJ18A	SMBJ18CA	18	20.00	21.05	22.10	1	1	29.2	20.6
SMBJ20A	SMBJ20CA	20	22.20	23.35	24.50	1	1	32.4	18.6
SMBJ22A	SMBJ22CA	22	24.40	25.65	26.90	1	1	35.5	16.9
SMBJ24A	SMBJ24CA	24	26.70	28.10	29.50	1	1	38.9	15.5
SMBJ26A	SMBJ26CA	26	28.90	30.40	31.90	1	1	42.1	14.3
SMBJ28A	SMBJ28CA	28	31.10	32.75	34.40	1	1	45.4	13.3
SMBJ30A	SMBJ30CA	30	33.30	35.05	36.80	1	1	48.4	12.4
SMBJ33A	SMBJ33CA	33	36.70	38.65	40.60	1	1	53.3	11.3
SMBJ36A	SMBJ36CA	36	40.00	42.10	44.20	1	1	58.1	10.4
SMBJ40A	SMBJ40CA	40	44.40	46.75	49.10	1	1	64.5	9.3
SMBJ43A	SMBJ43CA	43	47.80	50.30	52.80	1	1	69.4	8.7
SMBJ45A	SMBJ45CA	45	50.00	52.65	55.30	1	1	72.7	8.3
SMBJ48A	SMBJ48CA	48	53.30	56.10	58.90	1	1	77.4	7.8
SMBJ51A	SMBJ51CA	51	56.70	59.70	62.70	1	1	82.4	7.3
SMBJ54A	SMBJ54CA	54	60.00	63.15	66.30	1	1	87.1	6.9
SMBJ58A	SMBJ58CA	58	64.40	67.80	71.20	1	1	93.6	6.5
SMBJ60A	SMBJ60CA	60	66.70	70.20	73.70	1	1	96.8	6.2
SMBJ64A	SMBJ64CA	64	71.10	74.85	78.60	1	1	103.0	5.9
SMBJ70A	SMBJ70CA	70	77.80	81.90	86.00	1	1	113.0	5.3
SMBJ75A	SMBJ75CA	75	83.20	87.65	92.10	1	1	121.0	5.0
SMBJ78A	SMBJ78CA	78	86.70	91.25	95.80	1	1	126.0	4.8
SMBJ85A	SMBJ85CA	85	94.40	99.20	104.0	1	1	137.0	4.4
SMBJ90A	SMBJ90CA	90	100.0	105.5	111.0	1	1	146.0	4.1

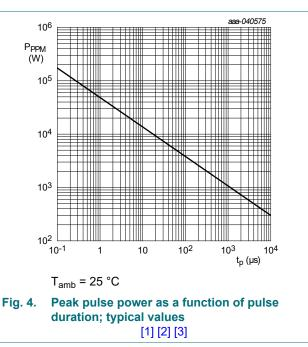
SMBJ_SER

© Nexperia B.V. 2024. All rights reserved

600 W Transient Voltage Suppressor

star volt		Reverse standoff voltage V _{RWM} (V)	Breakdown voltage V _{BR} (V) at test current I _T		Reverse leakage current I _{RM} at V _{RWM} (μΑ)	e current t I _T (mA)	Clamping voltage V _{CL} (V)		
uni-directional	bi-directional	Max	Min	Тур	Max	Max		Max	I _{PPM} (A)
SMBJ100A	SMBJ100CA	100	111.0	117.0	123.0	1	1	162.0	3.7
SMBJ110A	SMBJ110CA	110	122.0	128.5	135.0	1	1	177.0	3.4
SMBJ120A	SMBJ120CA	120	133.0	140.0	147.0	1	1	193.0	3.1
SMBJ130A	SMBJ130CA	130	144.0	151.5	159.0	1	1	209.0	2.9
SMBJ150A	SMBJ140CA	150	167.0	176.0	185.0	1	1	243.0	2.5
SMBJ160A	SMBJ160CA	160	178.0	187.5	197.0	1	1	259.0	2.3
SMBJ170A	SMBJ170CA	170	189.0	199.0	209.0	1	1	275.0	2.2
SMBJ180A	SMBJ180CA	180	201.0	211.5	222.0	1	1	292.0	2.1
SMBJ200A	SMBJ200CA	200	224.0	235.5	247.0	1	1	324.0	1.9
SMBJ220A	SMBJ220CA	220	246.0	259.0	272.0	1	1	356.0	1.7



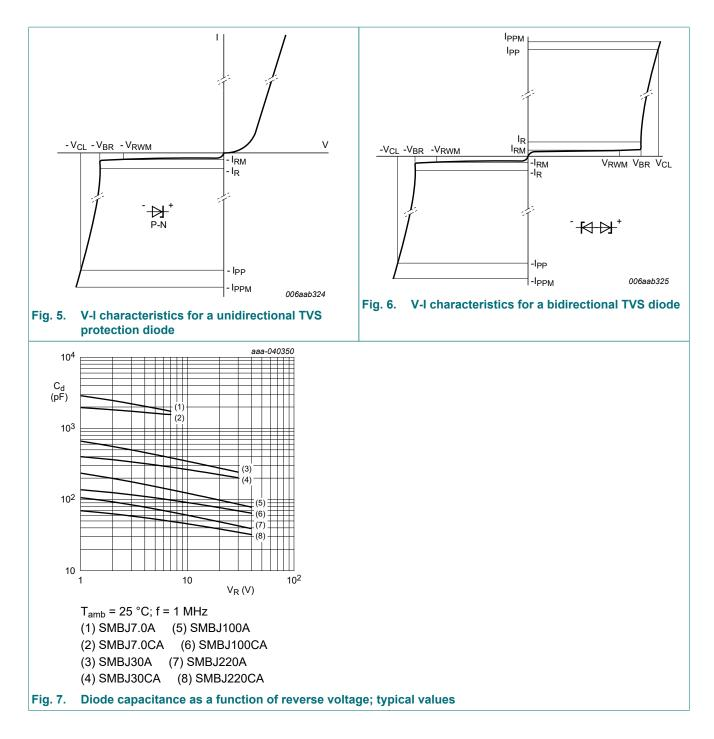


[1] Peak pulse power derating curve derived from typical measured values using 8/20 µs and 10/1000 µs waveforms.

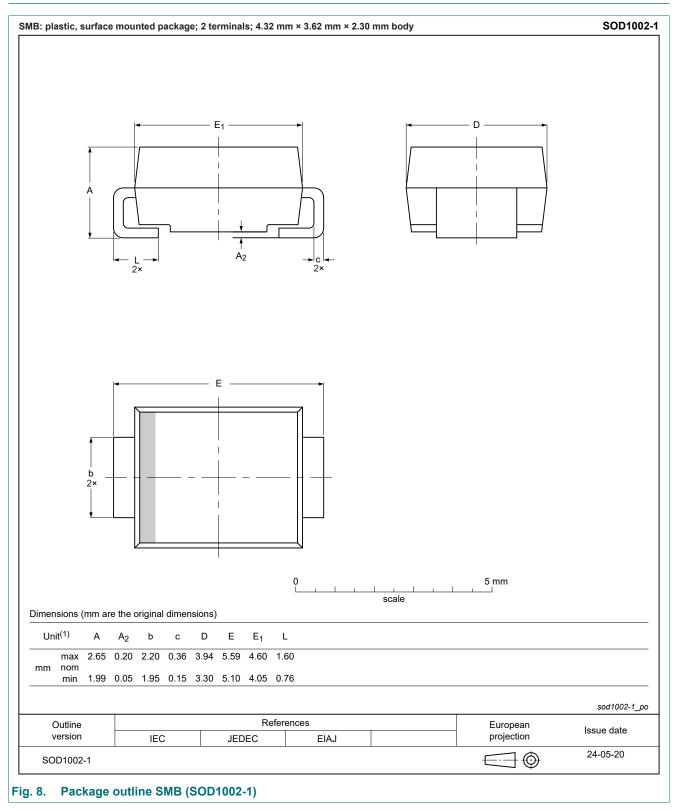
[2] In accordance with IEC 61000-4-5 (8/20 µs waveforms).

[3] In accordance with IEC 61643-321 (10/1000 µs waveforms).

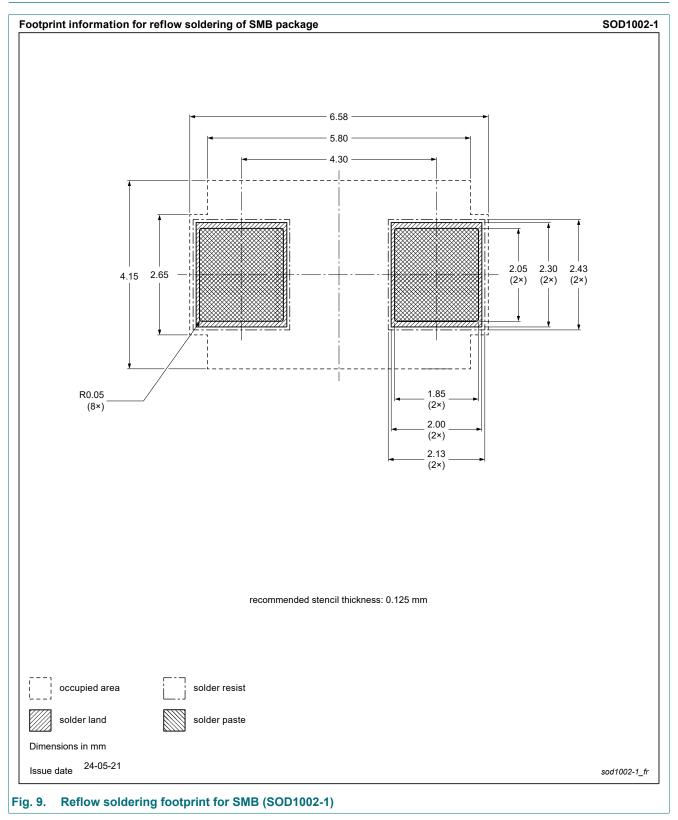
600 W Transient Voltage Suppressor



10. Package outline



11. Soldering



12. Revision history

Table 9. Revision history						
Data sheet ID	Release date	Data sheet status	Change notice	Supersedes		
SMBJ_SER v.1	20240805	Product data sheet	-	-		

SMBJ_SER

13. Legal information

Data sheet status

Document status [1][2]	Product status [3]	Definition
Objective [short] data sheet	Development	This document contains data from the objective specification for product development.
Preliminary [short] data sheet	Qualification	This document contains data from the preliminary specification.
Product [short] data sheet	Production	This document contains the product specification.

 Please consult the most recently issued document before initiating or completing a design.

- [2] The term 'short data sheet' is explained in section "Definitions".
- [3] The product status of device(s) described in this document may have changed since this document was published and may differ in case of multiple devices. The latest product status information is available on the internet at <u>https://www.nexperia.com</u>.

Definitions

Draft — The document is a draft version only. The content is still under internal review and subject to formal approval, which may result in modifications or additions. Nexperia does not give any representations or warranties as to the accuracy or completeness of information included herein and shall have no liability for the consequences of use of such information.

Short data sheet — A short data sheet is an extract from a full data sheet with the same product type number(s) and title. A short data sheet is intended for quick reference only and should not be relied upon to contain detailed and full information. For detailed and full information see the relevant full data sheet, which is available on request via the local Nexperia sales office. In case of any inconsistency or conflict with the short data sheet, the full data sheet shall prevail.

Product specification — The information and data provided in a Product data sheet shall define the specification of the product as agreed between Nexperia and its customer, unless Nexperia and customer have explicitly agreed otherwise in writing. In no event however, shall an agreement be valid in which the Nexperia product is deemed to offer functions and qualities beyond those described in the Product data sheet.

Disclaimers

Limited warranty and liability — Information in this document is believed to be accurate and reliable. However, Nexperia does not give any representations or warranties, expressed or implied, as to the accuracy or completeness of such information and shall have no liability for the consequences of use of such information. Nexperia takes no responsibility for the content in this document if provided by an information source outside of Nexperia.

In no event shall Nexperia be liable for any indirect, incidental, punitive, special or consequential damages (including - without limitation - lost profits, lost savings, business interruption, costs related to the removal or replacement of any products or rework charges) whether or not such damages are based on tort (including negligence), warranty, breach of contract or any other legal theory.

Notwithstanding any damages that customer might incur for any reason whatsoever, Nexperia's aggregate and cumulative liability towards customer for the products described herein shall be limited in accordance with the Terms and conditions of commercial sale of Nexperia.

Right to make changes — Nexperia reserves the right to make changes to information published in this document, including without limitation specifications and product descriptions, at any time and without notice. This document supersedes and replaces all information supplied prior to the publication hereof.

Suitability for use — Nexperia products are not designed, authorized or warranted to be suitable for use in life support, life-critical or safety-critical systems or equipment, nor in applications where failure or malfunction of an Nexperia product can reasonably be expected to result in personal

600 W Transient Voltage Suppressor

injury, death or severe property or environmental damage. Nexperia and its suppliers accept no liability for inclusion and/or use of Nexperia products in such equipment or applications and therefore such inclusion and/or use is at the customer's own risk.

Quick reference data — The Quick reference data is an extract of the product data given in the Limiting values and Characteristics sections of this document, and as such is not complete, exhaustive or legally binding.

Applications — Applications that are described herein for any of these products are for illustrative purposes only. Nexperia makes no representation or warranty that such applications will be suitable for the specified use without further testing or modification.

Customers are responsible for the design and operation of their applications and products using Nexperia products, and Nexperia accepts no liability for any assistance with applications or customer product design. It is customer's sole responsibility to determine whether the Nexperia product is suitable and fit for the customer's applications and products planned, as well as for the planned application and use of customer's third party customer(s). Customers should provide appropriate design and operating safeguards to minimize the risks associated with their applications and products.

Nexperia does not accept any liability related to any default, damage, costs or problem which is based on any weakness or default in the customer's applications or products, or the application or use by customer's third party customer(s). Customer is responsible for doing all necessary testing for the customer's applications and products using Nexperia products in order to avoid a default of the applications and the products or of the application or use by customer's third party customer(s). Nexperia does not accept any liability in this respect.

Limiting values — Stress above one or more limiting values (as defined in the Absolute Maximum Ratings System of IEC 60134) will cause permanent damage to the device. Limiting values are stress ratings only and (proper) operation of the device at these or any other conditions above those given in the Recommended operating conditions section (if present) or the Characteristics sections of this document is not warranted. Constant or repeated exposure to limiting values will permanently and irreversibly affect the quality and reliability of the device.

Terms and conditions of commercial sale — Nexperia products are sold subject to the general terms and conditions of commercial sale, as published at <u>http://www.nexperia.com/profile/terms</u>, unless otherwise agreed in a valid written individual agreement. In case an individual agreement is concluded only the terms and conditions of the respective agreement shall apply. Nexperia hereby expressly objects to applying the customer's general terms and conditions with regard to the purchase of Nexperia products by customer.

No offer to sell or license — Nothing in this document may be interpreted or construed as an offer to sell products that is open for acceptance or the grant, conveyance or implication of any license under any copyrights, patents or other industrial or intellectual property rights.

Export control — This document as well as the item(s) described herein may be subject to export control regulations. Export might require a prior authorization from competent authorities.

Non-automotive qualified products — Unless this data sheet expressly states that this specific Nexperia product is automotive qualified, the product is not suitable for automotive use. It is neither qualified nor tested in accordance with automotive testing or application requirements. Nexperia accepts no liability for inclusion and/or use of non-automotive qualified products in automotive equipment or applications.

In the event that customer uses the product for design-in and use in automotive applications to automotive specifications and standards, customer (a) shall use the product without Nexperia's warranty of the product for such automotive applications, use and specifications, and (b) whenever customer uses the product for automotive applications beyond Nexperia's specifications such use shall be solely at customer's own risk, and (c) customer fully indemnifies Nexperia for any liability, damages or failed product claims resulting from customer design and use of the product for automotive applications beyond Nexperia's standard warranty and Nexperia's product specifications.

Translations — A non-English (translated) version of a document is for reference only. The English version shall prevail in case of any discrepancy between the translated and English versions.

Trademarks

Notice: All referenced brands, product names, service names and trademarks are the property of their respective owners.

Contents

1.	General description	1
2.	Features and benefits	1
3.	Applications	1
4.	Quick reference data	1
5.	Pinning information	2
6.	Ordering information	2
7.	Marking	2
8.	Limiting values	4
9.	Characteristics	5
10.	Package outline	8
11.	Soldering	9
12.	Revision history	10
13.	Legal information	11
	-	

[©] Nexperia B.V. 2024. All rights reserved

For more information, please visit: http://www.nexperia.com For sales office addresses, please send an email to: salesaddresses@nexperia.com Date of release: 5 August 2024