DESCRIPTION: MALE - SOLDER CUP - MACHINED - ECONOMY

### SPECIFICATIONS:

#### MATERIALS:

INSULATOR: PROCESS TEMP: CONTACTS: SHELL:

GLASS-FILLED NYLON THERMOPLASTIC, UL94 V-0 260°C GOLD PLATED BRASS NICKEL PLATED STEEL

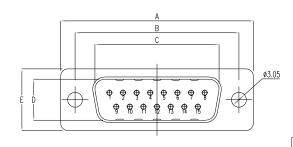
### ELECTRICAL:

RATED CURRENT: 5A WORKING VOLTAGE: 250VAC INSULATION RESISTANCE: 1000 MOhms MIN. CONTACT RESISTANCE: 15 mOhms MAX.

#### ENVIRONMENT:

**OPERATING TEMPERATURE:** 

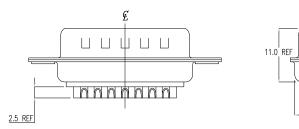
-55°C TO +125°C



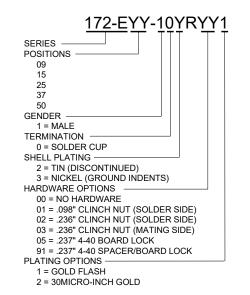
# WILL ACCEPT 26-20 AWG WIRE

16

F



| DIMENSIONS(mm) |                    |                    |                    |                          |                    |                    |  |  |
|----------------|--------------------|--------------------|--------------------|--------------------------|--------------------|--------------------|--|--|
| SIZE           | A <sup>+0.39</sup> | B <sup>+0.25</sup> | C <sup>+0.25</sup> | D <sub>-0.34</sub> +0.25 | E <sup>+0.38</sup> | F <sup>+0.25</sup> |  |  |
| 9              | 30.81              | 24.99              | 16.92              | 8.36                     | 12.55              | 10.80              |  |  |
| 15             | 39.19              | 33.32              | 25.25              | 8.36                     | 12.55              | 10.80              |  |  |
| 25             | 53.04              | 47.04              | 38.96              | 8.36                     | 12.55              | 10.80              |  |  |
| 37             | 69.32              | 63.50              | 55.42              | 8.36                     | 12.55              | 10.80              |  |  |
| 50             | 67.00              | 61.10              | 52.80              | 11.26                    | 15.40              | 13.30              |  |  |



# Rohs COMPLIANT



THESE DRAWINGS AND SPECIFICATIONS ARE THE PROPERTY OF NorComp AND SHALL NOT BE REPRODUCED, COPIED OR USED AS THE BASIS FOR THE MANUFACTURE OR SALE OF APPARATUS WITHOUT WRITTEN PERMISSION.

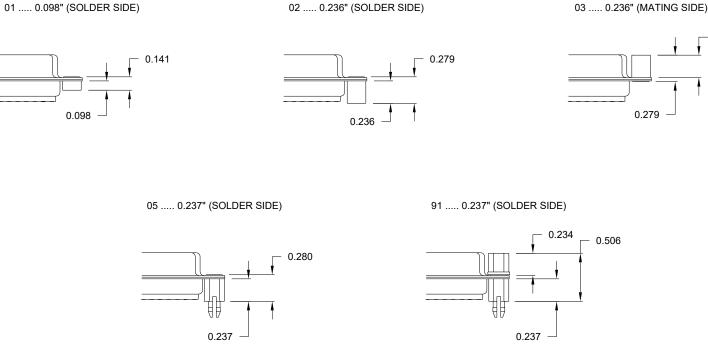
## DRAWN: P. JENKINS DATE: 11/28/2005

| UNITS = mm | NOT SC/                 | ALE FR     | Rom DI  | RAWING    |  |  |
|------------|-------------------------|------------|---------|-----------|--|--|
| NorComp    | SCALE:<br>NTS           | SHEET<br>1 | OF<br>2 | REV<br>18 |  |  |
| NorComp    | DWG NO. 172-EYY-10YRYY1 |            |         |           |  |  |

# TOLERANCE: ALL DIMENSIONS ARE ±0.010

0.236

# ALL CLINCH-NUTS ARE 4-40 INTERNAL THREADS



NOTE: 4-40 FEMALE SCREW LOCK IS REMOVABLE

