

LQM21NNR15K10#

Note: This datasheet may be out of date.

Please download the latest datasheet of LQM21NNR15K10# from the official website of Murata Manufacturing Co., Ltd.

http://www.murata.com/en/products/productdetail?partno=LQM21NNR15K10%23

"#" indicates a package specification code.

Size Code 2012 (0805) in mm (in inch)

















< List of part numbers with package codes >

LQM21NNR15K10B

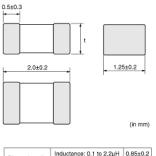
LQM21NNR15K10D

LQM21NNR15K10J



Appearance & Shape





| Dimension of t | Inductance: 0.1 to 2.2μH | 0.85±0.2 | Inductance: 2.7 to 4.7μH | 1.25±0.2 |



References

Packaging	Specifications	Standard Packing Quantity
В	Bulk(Bag)	1000
D	180mm Paper Tape	4000
J	330mm Paper Tape	10000

Mass (typ.)		
1 piece	0.01g	

1 of 3

Attention

1. This datasheet is downloaded from the website of Murata Manufacturing Co., Ltd. Therefore, it's specifications are subject to change or our products in it may be discontinued without advance notice. Please check with our sales representatives or product engineers before ordering.

2. This datasheet has only typical specifications because there is no space for detailed specifications.

Therefore, please review our product specifications or consult the approval sheet for product specifications before ordering.





LQM21NNR15K10#

Note: This datasheet may be out of date.

Please download the latest datasheet of LQM21NNR15K10# from the official website of Murata Manufacturing Co., Ltd.

http://www.murata.com/en/products/productdetail?partno=LQM21NNR15K10%23

"#" indicates a package specification code.



Specifications

I size	2.0±0.2mm
L Size	2.0±0.2mm
W size	1.25±0.2mm
T size	0.85±0.2mm
Size code inch (mm)	0805 (2012)
Inductance	0.15µH±10%
Inductance Test Frequency	25MHz
Rated current (Isat) (Based on Inductance change)	250mA
Rated current (Itemp) (Based on Temperature rise)	250mA
Max. of DC resistance	0.32Ω
Class of magnetic shield	Ferrite Core
Q(min.)	20
Q Test Frequency	25MHz
Self resonance frequency (min.)	270MHz
Operating Temperature Range(Self-temperature rise is not included)	-40°C to 85°C
Series	LQM21NN_10

2 of 3

Attention

1. This datasheet is downloaded from the website of Murata Manufacturing Co., Ltd. Therefore, it's specifications are subject to change or our products in it may be discontinued without advance notice. Please check with our sales representatives or product engineers before ordering.

2. This datasheet has only typical specifications because there is no space for detailed specifications.

Therefore, please review our product specifications or consult the approval sheet for product specifications before ordering.



NNOVATOR IN ELECTRONICS

Note: This datasheet may be out of date.

Please download the latest datasheet of LQM21NNR15K10# from the official website of Murata Manufacturing Co., Ltd.

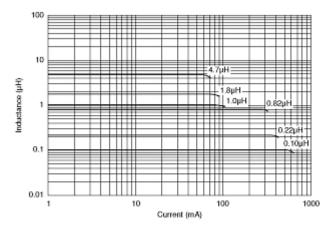
http://www.murata.com/en/products/productdetail?partno=LQM21NNR15K10%23

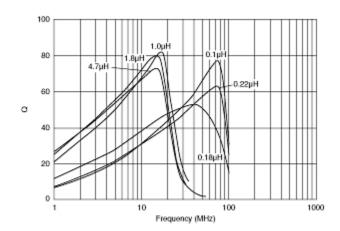
"#" indicates a package specification code.



Characteristic Data

LQM21NNR15K10#





Impedance - Current Characteristics

Q-Frequency Characteristics

3 of 3

Attention

1. This datasheet is downloaded from the website of Murata Manufacturing Co., Ltd. Therefore, it's specifications are subject to change or our products in it may be discontinued without advance notice. Please check with our sales representatives or product engineers before ordering.

2. This datasheet has only typical specifications because there is no space for detailed specifications.

Therefore, please review our product specifications or consult the approval sheet for product specifications before ordering.

