Note: This datasheet may be out of date Please download the latest datasheet of NFZ18SM701SZ10# from the official website of Murata Manufacturing

https://www.murata.com/en-global/products/productdetail?partno=NFZ18SM701SZ10%23

### NFZ18SM701SZ10#

"#" indicates a package specification code.







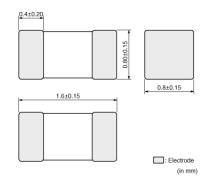


< List of part numbers with package codes > NFZ18SM701SZ10D NFZ18SM701SZ10B



### Appearance & Shape







1. NFZ18SM of the audio line of Class D amplifier, etc. It is a noise filter that is designed for radiation noise suppression.

By inserting in series with the audio line, thereby deteriorating the audio distortion possible to attenuate the noise component in the vicinity of 100 to 500MHz.

- 2. The nickel barrier structure of the external electrodes provides excellent solder heat resistance.
- 3. NFZ18SM series low DC Resistance.Large Current in a small. The Rated Current is the maximum 1.25A.
- 4. Corresponds to 125 °C maximum use temperature.

# **Applications**

Automotive Usage	Infotainment
---------------------	--------------



### Packaging Information

Packaging	Specifications	Minimum Order Quantity
D	180mm Paper Tape	4000
В	Bulk(Bag)	1000

1 of 3

#### Attention

1. This datasheet is downloaded from the website of Murata Manufacturing Co., Ltd. Therefore, it's specifications are subject to change or our products in it may be discontinued without advance notice. Please check with our sales representatives or product engineers before ordering.

2. This datasheet has only typical specifications because there is no space for detailed specifications.

Therefore, please review our product specifications or consult the approval sheet for product specifications before ordering





 $\underline{ Please \ download \ the \ latest \ data sheet \ of \ NFZ18SM701SZ10\# from \ the \ official \ website \ of \ Murata \ Manufacturing} }$  $\underline{Co., Ltd.} \\ https://www.murata.com/en-global/products/productdetail?partno=NFZ18SM701SZ10\%23$ 

# NFZ18SM701SZ10#

"#" indicates a package specification code.

Note: This datasheet may be out of date



Shape	SMD
Size Code (in mm)	1608
Size Code (in inch)	0603
Length	1.6mm
Length Tolerance	±0.15mm
Width	0.8mm
Width Tolerance	±0.15mm
Thickness	0.8mm
Thickness Tolerance	±0.15mm
Rated Current	800mA
Operating Temperature Range	-55°C to 125°C
Mass(typ.)	0.005g
Number of Circuit	1
DC Resistance(max.)	0.29Ω
DC Resistance	0.23Ω (Typ.)
Impedance (at 100MHz)	700Ω
Impedance (at 100MHz) Tolerance	±25%

2 of 3

#### Attention

Therefore, please review our product specifications or consult the approval sheet for product specifications before ordering



URL: https://www.murata.com/

<sup>1.</sup> This datasheet is downloaded from the website of Murata Manufacturing Co., Ltd. Therefore, it's specifications are subject to change or our products in it may be discontinued without advance notice. Please check with our sales representatives or product engineers before ordering. 2.This datasheet has only typical specifications because there is no space for detailed specifications.

Note: This datasheet may be out of date.

Please download the latest datasheet of NFZ18SM701SZ10# from the official website of Murata Manufacturing Co., Ltd.

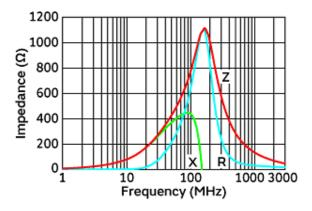
Co., Ltd

https://www.murata.com/en-global/products/productdetail?partno=NFZ18SM701SZ10%23

## NFZ18SM701SZ10#

"#" indicates a package specification code.

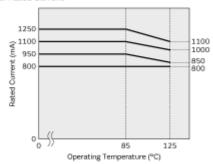




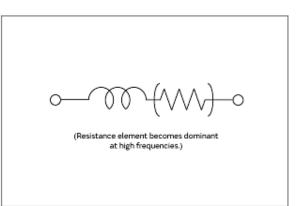
In operating temperature exceeding +85°C, derating of current is necessary for NFZ18SM series.

Please apply the derating curve shown in chart according to the operating temperature.

Derating of Rated Current



Impedance-Frequency Characteristics



**Derating of Rated Current** 

**Equivalent Circuit** 

3 of 3

#### Attention

1. This datasheet is downloaded from the website of Murata Manufacturing Co., Ltd. Therefore, it's specifications are subject to change or our products in it may be discontinued without advance notice. Please check with our sales representatives or product engineers before ordering.

2. This datasheet has only typical specifications because there is no space for detailed specifications.

Therefore, please review our product specifications or consult the approval sheet for product specifications before ordering.

