

Please download the latest datasheet of BLM18HG601SZ1# from the official website of Murata Manufacturing

https://www.murata.com/en-global/products/productdetail?partno=BLM18HG601SZ1%23

BLM18HG601SZ1#

"#" indicates a package specification code.

Note: This datasheet may be out of date









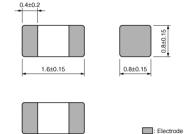
< List of part numbers with package codes >

BLM18HG601SZ1D BLM18HG601SZ1J BLM18HG601SZ1B



Appearance & Shape





(in mm)



Applications

Automotive Usage	Infotainment
---------------------	--------------



Packaging Information

Packaging	Specifications	Minimum Order Quantity
D	180mm Paper Tape	4000
J	330mm Paper Tape	10000
В	Bulk(Bag)	1000



BLM18H/BLM18E series has a modified internal electrode structure, that minimizes stray capacitance and increases the effective frequency range.

Features (BLM18H series)

- 1. BLM18H series realizes high impedance at 1GHz and is suitable for noise suppression from 500MHz to GHz range. The impedance value of HG/HD-type is about three times as large as that of A/B-type at 1GHz, though the impedance characteristic of HG/HD-type is similar to A/B-type at 100MHz or less.
- 2. HG-type is effective in noise suppression in wide frequency range (several MHz to several GHz). HB/HD-type for high-speed signal line provides a sharper roll-off after the cut-off frequency. HK-type for digital interface and HE-type for optical pickup modules are effective in suppressing the ringing because resistance especially grows in the lower frequency.
- 3. The magnetic shielded structure minimizes crosstalk.

Features (BLM18E series)

- 1. Low DC Resistance and a large Rated Current are suitable for noise suppression of the driver circuit.
- 2. Excellent direct current characteristics
- 3. Thin type (t=0.5mm) is suitable for small and low profile equipment such as DSC, cellular phones.

1 of 3

Attention

1. This datasheet is downloaded from the website of Murata Manufacturing Co., Ltd. Therefore, it's specifications are subject to change or our products in it may be discontinued without advance notice. Please check with our sales representatives or product engineers before ordering

2. This datasheet has only typical specifications because there is no space for detailed specifications.

Therefore, please review our product specifications or consult the approval sheet for product specifications before ordering



URL: https://www.murata.com/

Last updated : 2019/07/18



Co., Ltd. https://www.murata.com/en-global/products/productdetail?partno=BLM18HG601SZ1%23

0.005g

 $\underline{ Please \ download \ the \ latest \ data sheet \ of \ BLM18HG601SZ1\# \ from \ the \ official \ website \ of \ Murata \ Manufacturing} }$

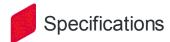
Mass(typ.)

Number of Circuit

BLM18HG601SZ1#

"#" indicates a package specification code.

Note: This datasheet may be out of date



Shape	SMD	
Size Code (in mm)	1608	
Size Code (in inch)	0603	
Length	1.6mm	
Length Tolerance	±0.15mm	
Width	0.8mm	
Width Tolerance	±0.15mm	
Thickness	0.8mm	
Thickness Tolerance	±0.15mm	
Impedance (at 100MHz)	600Ω	
Impedance (at 100MHz) Tolerance	±25%	
Impedance (at 1GHz)	700Ω	
Impedance (at 1GHz) Tolerance	(Тур.)	
Rated Current (at 85°C)	200mA	
Rated Current (at 125°C)	200mA	
DC Resistance(max.)	1Ω	
Operating Temperature Range	-55°C to 125°C	

2	of	3

Attention

1. This datasheet is downloaded from the website of Murata Manufacturing Co., Ltd. Therefore, it's specifications are subject to change or our products in it may be discontinued without advance notice. Please check with our sales representatives or product engineers before ordering. 2.This datasheet has only typical specifications because there is no space for detailed specifications.

Therefore, please review our product specifications or consult the approval sheet for product specifications before ordering



URL: https://www.murata.com/

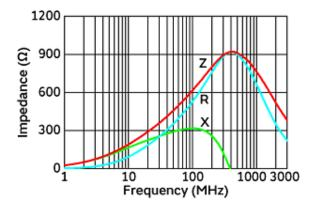
Last updated :2019/07/18

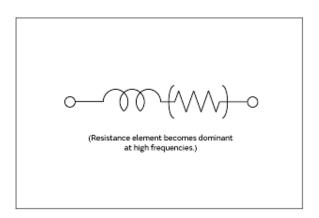
Co., Ltd. https://www.murata.com/en-global/products/productdetail?partno=BLM18HG601SZ1%23

BLM18HG601SZ1#

"#" indicates a package specification code.







Impedance-Frequency Characteristics

Equivalent Circuit

3 of 3

Attention

1. This datasheet is downloaded from the website of Murata Manufacturing Co., Ltd. Therefore, it's specifications are subject to change or our products in it may be discontinued without advance notice. Please check with our sales representatives or product engineers before ordering. 2.This datasheet has only typical specifications because there is no space for detailed specifications.

Therefore, please review our product specifications or consult the approval sheet for product specifications before ordering



URL: https://www.murata.com/