Axial Lead & Cartridge Fuses Datasheet

505 Series Lead-free 3AB, Fast-Acting Fuse

RoHS



Agency Approvals

Agency	Agency File Number	Ampere Range
c FN ° us	E10480	10A - 30A
(\mathbb{Z})	1620079	10A - 12A
${\bf \triangle}$	T5026910801	15A - 30A
€	N/A	10A - 30A

Electrical Characteristics for Series

% of Ampere Rating	Ampere Rating	Opening Time
150%	10A - 30A	30 minutes, Maximum
200%		30 minutes, Maximum
300%		10 seconds, Maximum

Description

The 505 Series is a 500VAC/VDC rated ceramic fuse with a 20,000A interrupting rating in a compact 6.3 x 32mm package. Suitable for circuit protection in high energy applications.

Features

- Available in cartridge and axial lead form and with various lead forming dimensions.
- RoHS compliant and Leadfree
- Interrupting rating of 20,000 Amperes

Applications

 Uninterruptible Power Supplies (UPS)

- Compact form factor of 6.3mm x 32mm
- Recognized to UL/CSA/NMX 248-1 and UL/CSA/NMX 248-14
- Conforms to EN 60127-1 and EN 60127-7
- Three-Phase Power Supplies

Additional Information







Accessories

Samples

For recommended fuse accessories for this product series, see 'Recommended Accessories' section.

Electrical Characteristic Specifications by Item

	Ampere Voltage Interrupting Nominal Cold Nominal I		Nominal Melting	Agency Approvals					
Amp Code Rating (A)	Bating	Rating			c 🌮 us	\bigcirc	\triangle	Œ	
010.	10	450	20kA@450VAC 1000A@250VDC	0.0167	91	х	х	-	х
010.*	10	500	200A@500VAC 200A@500VDC	0.0167	91	х	-	-	х
012.	12	450	20kA@450VAC 1000A@250VDC	0.0117	192	х	х	-	х
015.	15	500	50kA@500VAC 20kA@500VDC	0.0073	68	х	-	х	х
016.	16	500		0.0073	68	х	-	х	х
020.	20	500	30kA@500VAC 20kA@500VDC	0.0056	140	х	-	х	х
025.	25	500		0.0048	210	х	-	х	х
030.	30	500		0.0038	280	х	-	х	х

Notes:

1. 20kA @ 500VAC and 20kA @ 500VDC interrupting rating available for TUV certification of 15A - 30A

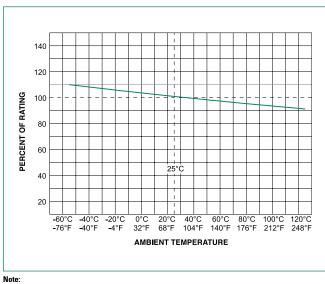
2. *200A @ 500VAC and 200A @ 500VDC interrupting rating available for 10A. Add suffix "500". Example: 0505010.MX500P, and 0505010.MXE500P'





Axial Lead & Cartridge Fuses Datasheet

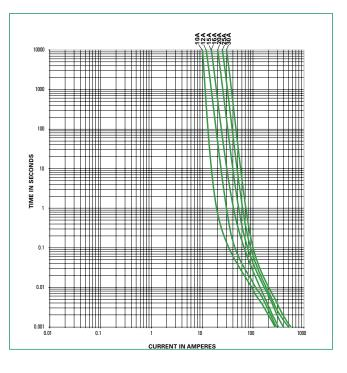
505 Series Lead-free 3AB, Fast-Acting Fuse



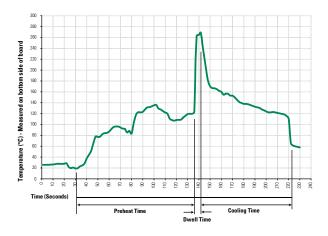
Temperature Re-rating Curve

Note: Rerating depicted in this curve is in addition to the standard derating of 25% for continuous operation.

Average Time Current Curves



Soldering Parameters - Wave Soldering



Recommended Process Parameters:

Wave Parameter	Lead-Free Recommendation
Preheat: (Depends on Flux Activation Temperature)	(Typical Industry Recommendation)
Temperature Minimum:	100° C
Temperature Maximum:	150°C
Preheat Time:	60-180 seconds
Solder Pot Temperature:	270°C
Solder Dwell Time:	10 seconds Maximum

Recommended Hand-Solder Parameters:

Solder Iron Temperature: 350°C +/- 5°C Heating Time: 5 seconds max.

Note: These devices are not recommended for IR or Convection Reflow process.

Axial Lead & Cartridge Fuses Datasheet

MIL-STD-202, Method 107, Test Condition B

MIL-STD-202, Method 103, Test Condition A: High relative humidity (95%) and elevated temp

MIL-STD-202, Method 101, Test Condition B

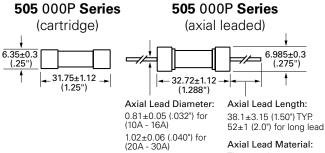
0505 xxxx M X E P

Product Characteristics

Materials	Body : Ceramic Cap : Nickel-plated brass Leads : Tin-plated Copper
Terminal Strength	MIL-STD-202, Method 211, Test Condition A
Solderability	MIL-STD-202, Method 208
Product Marking	Cap1 : Brand logo, current and voltage ratings Cap2 : Series and agency approval marks

Dimensions

Measurements displayed in millimeters (inches)



Axial Lead Material: Tin-coated copper

Packaging

Packaging Option	Packaging Specification	Quantity	Quantity & Packaging Code	Reel Size			
505 Series							
Bulk	N/A	1000	MX	N/A			
Bulk	N/A	1000	MXE	N/A			
Bulk	N/A	1000	MX52LE	N/A			
Tube	N/A	1500	DXT	N/A			

Recommended Accessories

Accessory Type	Series	Description	Max Application Voltage	Max Application Amperage
Holder	<u>150322</u>	In-Line Fuseholder	500	15
Block	<u>354</u>	Low Profile OMNI-BLOK® Fuse Block	600	30
BIOCK	<u>359</u>	High Current Screw Terminal Fuse Block	600	30
Clip	<u>122</u>	High Current Traditional PC Board Fuse Clip	1000	30
Clip	<u>101</u>	Rivet/Eyelet Type Fuse Clip	1000	15

Operating

Thermal Shock:

Vibration

Humidity

Salt Spray

Temperature:

-55°C to 125°C.

(5 Cycles -65°C to +125°C).

MIL-STD-202, Method 201

(40°C) for 240 hours

Part Numbering System

Refer to Amp Code column of

Electrical Characteristics Table

Please call Littelfuse for detail.

Series

Amp Code

Quantity Code

M = 1000

X = Filler

Option Codes

F · Axial Leaded 52LE : 52mm length Others : special options.

Blank : Cartridge

Lead-Free

Packaging Code

Notes:

Do not use in applications above rating.
Please refer to fuseholder data sheet for specific re-rating information.
Please contact factory for applications greater than the max voltage and amperage shown.

Disclaimer Notice - Information furnished is believed to be accurate and reliable. However, users should independently evaluate the suitability of and test each product selected for their own applications. Littlefuse products are not designed for, and may not be used in, all applications. Read complete Disclaimer Notice at: www.littelfuse.com/disclaimer-electronics

