# **Special Application Fuses**

Intrinsically Safe > Surface Mount > 308 Series

# 308 Series 30V Intrinsically Safe Fuse













### **Agency Approvals**

Agency	Agency File Number	Ampere Rating	
⟨£x⟩	DEMKO 15 ATEX 1439U ll 1 G Ex ia IIC	0.250A – 1.5A	
c <b>FL</b> °us	E358130	0.250A – 1.5A	
IEC TECEX	IECEx UL 15.0011U Ex ia IIC	0.250A – 1.5A	

### **Reference Standards**

Certification	Standards		
ATEX	EN 60079-0, EN 60079-11		
IECEx	IEC 60079-0, IEC 60079-11		
UL	UL 913, UL 60079-0, UL 60079-11		
cUL	CAN/CSA C22.2 No. 157, CAN/CSA C22.2 No. 60079-0, CAN/CSA C22.2 No. 60079-11		

# **Description**

The 308 Series offers a range of surface mountable encapsulated fuses certified as intrinsically safe components that can be used in hazardous locations. Ideal for use in oil, gas, mine, chemical, pharmaceutical and process industries, the 308 Series surface mountable fuse was designed to limit the energy and temperature generated during its operation. The fuse design and its encapsulant are suitable for use in intrinsically safe apparatus and associated apparatus for peak voltage not exceeding 30V.

### **Features**

- Surface Mountable
- · Encapsulated and sealed (0.7mm minimum)
- Designed for operation in a range of hazardous area applications requiring 30V peak
- · RoHS compliant and Pb-Free
- Fully compatible with lead-free solder alloys and higher temperature profiles associated with lead-free assembly
- Global hazardous locaiton (haz loc) certificaitons

### **Applications**

- Testing, measuring or processing electronic and electrical equipment
- Motor controllers
- Communication handsets/ two-way radios
- · Process control and
- automation
- Sensors
- Lighting
- Flow/gas meters

### **Electrical Characteristics for Series**

% of Ampere Rating	Opening Time		
100%	4 Hours, Minimum		
250%*	120 Seconds, Maximum		
350%**	60 Seconds, Maximum		

<sup>\*</sup> Applicable to 750mA - 1.5A

### **Electrical Specifications by Items**

Ampere				Nominal Minimum Co	Minimum Cold	Minimum Cold	Nominal Cold	Agency Approvals		
Catalog Number	Rating (A)	Amp Code	Interrupting Rating	Melting I²t (A² Sec.)	Resistance at -20°C (Ohms)	Resistance at -40°C (Ohms)	Resistance at 25°C (Ohms)	(Ex)	c <b>AL</b> ° us	IEC TEČEX
0308.250	0.250	.250	50A@24VAC 50A@30VDC	0.004	1.856	1.821	2.290	Χ	X	X
0308.375	0.375	.375		0.010	1.022	1.006	1.330	X	X	X
0308.500	0.500	.500		0.022	0.712	0.676	0.908	X	X	X
0308.750	0.750	.750		0.048	0.520	0.511	0.665	X	X	X
0308001.	1.00	001.		0.100	0.226	0.216	0.420	X	X	X
03081.25	1.25	1.25		0.220	0.240	0.236	0.318	X	X	X
030801.5	1.50	01.5		0.3	0.182	0.144	0.209	X	X	X

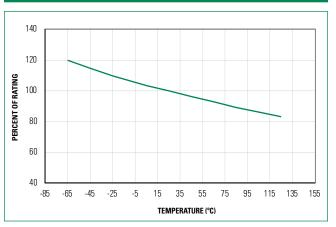
- 1. The fuse must be mounted so that creepage and clearance distances aren't impaired in any way.
- 2. The fuse is suitable for use in intrinsically safe equipment and associated apparatus for voltage not exceeding 30V peak.
- 3. Maximum surface temperature rise at 170% rated current: 250-375mA = 23°C, 500mA = 35°C, 750mA = 53°C, 1A = 38°C, 1.25-1.50A = 96°C.
- 4. Minimum Cold Resistance at -30°C is available upon request

<sup>\*\*</sup> Applicable to 250mA - 1.5A



Intrinsically Safe > Surface Mount > 308 Series

### **Temperature Rerating Curve**



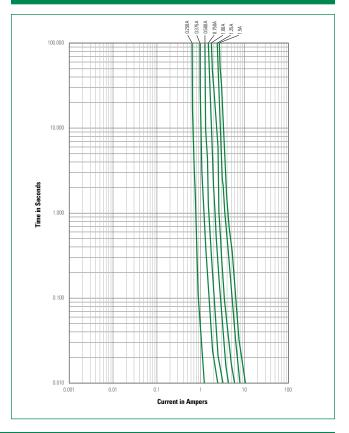
Notes:

1. Re-rating depicted in this curve is in addition to the standard re-rating of 20% for continuous operation.

For continuous operation at 55°C, the fuse should be rerated as follows:  $I = (0.80)(0.90)I_{RAT} = (0.72)I_{RAT}$ 

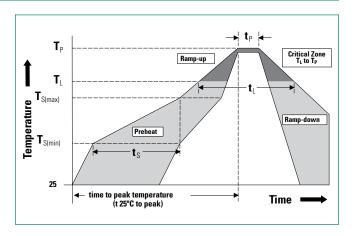
2. The temperature rerating curve represents the nominal conditions. For questions about temperature rerating curve, please consult Littelfuse technical support for assistance.

## **Average Time Current Curves**



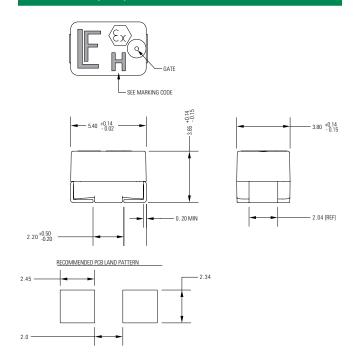
# **Soldering Parameters**

Reflow Cond	Pb – Free assembly		
	-Temperature Min (T <sub>s(min)</sub> )	150°C	
Pre Heat	-Temperature Max (T <sub>s(max)</sub> )	200°C	
	-Time (Min to Max) (t <sub>s</sub> )	60 – 180 secs	
Average ram	3°C/second max.		
T <sub>S(max)</sub> to T <sub>L</sub> -	3°C/second max.		
Reflow	- Temperature (T <sub>L</sub> ) (Liquidus)	217°C	
	- Temperature (t <sub>L</sub> )	60 – 150 seconds	
Peak Temper	260+0/-5 °C		
Time within	30 Sec Max		
Ramp-down	6°C/second max.		
Time 25°C to	8 minutes max.		
Do not exce	-		



# **Special Application Fuses**

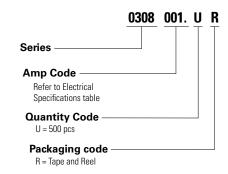
# **Dimensions (mm)**



# **Part Marking System**

Amp Code	Marking Code
0.250	D
0.375	E
0.500	F
0.750	G
001.0	Н
1.25	J
01.5	К

# **Part Numbering System**



Packaging			
Packaging Option	Packaging Specification	Quantity	Quantity and Packaging Code
12mm Tape and Reel	EIA 481-1	500	UR

# **Product Characteristics**

	Polyamide 6T/66		
Molding Material	CTI 100 volts minimum		
	Continuous Operating Temperature: 140°C		
Ambient Temperature 12	-40°C to +70°C		
Terminations	Tin-Plated Silver-Plated Copper		
Thermal Shock	Withstands 100 cycles of -55°C to 125°C		
Vibration	MIL-STD-202, Method 201		
Mechanical Shock	MIL-STD-202, Method 213, Condition A		
Moisture Resistance	MIL-STD-202, Method 106		
Salt Spray	MIL-STD-202, Method 101, Condition B		
Resistance to Soldering Heat	MIL-STD-202, Method 210, Condition K		

### Notes:

- Any use of the 308 Series fuse outside of the ambient temperature range specified in the table is subject to additional investigation.
- 2. Specified ambient temperature range is for intrinsic safety certification.