


# 875 Series Fuse, Lead-free 3.6×10 mm, Slo-Blo® Fuse









#### **Description**

Single Pigtail Axial Lead 3.6×10mm, Slo-Blo® Fuse

#### **Features**

- Designed to UL/CSA 248 Standard
- Slo-Blo® Fuse, ceramic body fuse in a compact package
- Single Pigtail Axial Lead format
- Pb-free and RoHS Compliant
- Available in ratings of 0.10 to 10 Amperes

#### **Agency Approvals**

Agency	Agency File Number	Ampere Range	
(UL	E10480	0.100A - 10 A	

# **Additional Information**







**Applications** 

This space saving fuse is ideally suited for lighting, power supply, and adapter applications.

#### **Electrical Characteristics**

% of Ampere Rating	Opening Time
100%	4 hours, Minimum
200%	60 seconds, Maximum

## **Electrical Characteristics**

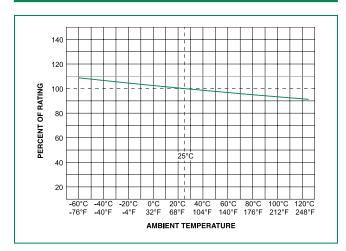
Amp Code	Ampere Rating (A)	Voltage Rating (V)	Interrupting Rating	Nominal Cold Resistance (Ohms)	Nominal Melting I <sup>2</sup> t (A <sup>2</sup> sec)	Agency Approvals
.100	0.100	250		3.000	0.0023	X
.125	0.125	250		2.060	0.0072	X
.200	0.200	250		0.921	0.0086	X
.250	0.250	250		0.6575	0.038	X
.300	0.300	250		0.435	0.043	X
.400	0.400	250		0.321	0.136	X
.500	0.500	250		0.256	0.288	X
.600	0.600	250		0.151	0.611	X
.800	0.800	250		0.116	0.919	X
001.	1.00	250		0.095	1.503	X
01.5	1.50	250	50A @ 250 VAC	0.0519	4.33	X
01.6	1.60	250		0.0476	5.08	X
002.	2.00	250		0.02887	8.45	X
02.5	2.50	250		0.02246	17.85	X
003.	3.00	250		0.0171	42.85	X
004.	4.00	250		0.0135	42.45	X
005.	5.00	250		0.00954	60.90	X
006.	6.00	250		0.00891	72.30	X
007.	7.00	250		0.008	106.80	X
008.	8.00	250		0.0077	134.59	X
010.	10.00	250		0.00675	208.00	Х

Notes:

Cold resistance measured at less than 10% of rated current at 23°C.



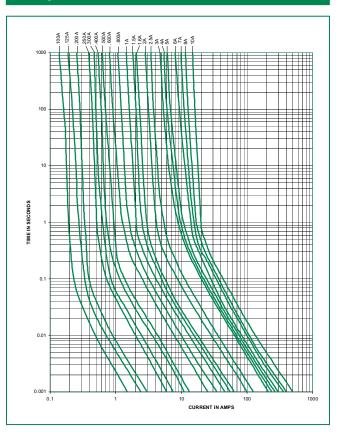
#### **Temperature Re-rating Curve**



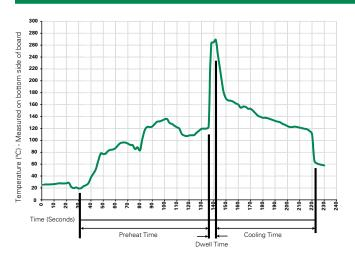
#### Note:

1. Rerating depicted in this curve is in addition to the standard derating of 25% for continuous operation.

#### **Average Time Current Curves**



#### **Soldering Parameters - Wave Soldering**



#### **Recommended Process Parameters:**

Wave Parameter	Lead-Free Recommendation		
Preheat:			
(Depends on Flux Activation Temperature)	(Typical Industry Recommendation)		
Temperature Minimum:	100°C		
Temperature Maximum:	150°C		
Preheat Time:	60-180 seconds		
Solder Pot Temperature:	260°C Maximum		
Solder DwellTime:	2-5 seconds		

#### **Recommended Hand-Solder Parameters:**

Solder Iron Temperature: 350°C +/- 5°C Heating Time: 5 seconds max.

Note: These devices are not recommended for IR or Convection Reflow process.

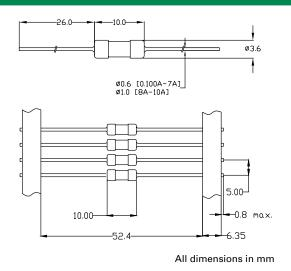


#### **Product Characteristics**

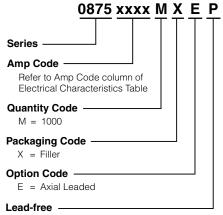
Materials	Body: Ceramic Cap: Nickel Plated Brass Tin Plated Copper		
Terminal Strength	MIL-STD-202, Method 211, Test Condition A		
Solderability	MIL-STD-202, Method 208		
Product Marketing	Body: Brand Logo, Current Rating Characteristic "T", Agency approval marks		
Packaging	Bulk (1000 pcs/pkg) Tape & Reel (1000 pcs/reel)		

Operating Temperature	-55°C to 125°C	
Thermal Shock	MIL-STD-202, Method 107 Test Condition B3 (5 cycles -65°C to +125°C)	
Vibration	MIL-STD-202, Method 201 (10-55 Hz)	
Humidty	MIL-STD-202, Method 106, High Humidity (90-98%RH), Heat (65°C)	
Salt Spray	MIL-STD-202, Method 101, Test Condition B	

#### **Dimensions**



## **Part Numbering System**



P = Lead-Free Others = Special Options

Please call Littelfuse for detail

### **Packaging**

Packaging Option	on Packaging Specification Quantity Quantity Quantity Packaging Code			Taping Width
875 Series				
Bulk	Bulk	1000	MXE	N/A
Tape and Reel	EIA 296	1000	MRET1	T1 = 52mm (2.062")