

Cree[®] XLamp[®] CXA2540 LED



PRODUCT DESCRIPTION

The XLamp® CXA2540 LED array expands Cree's family of high-flux, multi-die integrated arravs, offering high performance in an easy-to-use platform. With XLamp LED lighting-class reliability, the CXA2540's uniform emitting surface enables both directional non-directional and lighting applications and luminaire and lamp designs. Available in 2-step and 4-step color consistency, and featuring a 19-mm optical source, the CXA2540 brings new levels of flux and efficacy to this form factor.

The CX Family LED Design Guide provides basic information on the requirements to use the CXA2540 LED successfully in luminaire designs.

FEATURES

- Available in ANSI white bins as well as 4-step and 2-step EasyWhite[®] bins at 2700 K, 3000 K, 3500 K, 4000 K and 5000 K CCT
- Available in ANSI white bins as well as 4-step EasyWhite bins at 5700 K and 6500 K CCT
- Available in 70-, 80-, 90- and 93-minimum CRI options
- Forward voltage option: 36-V class
- 85 °C binning and characterization
- Maximum drive current: 2100 mA
- 115° viewing angle, uniform chromaticity profile
- Top-side solder connections
- Thermocouple attach point
- NEMA SSL-3 2011 standard flux bins
- Mechanical and optical footprint consistent with CXA2520 and CXA2530
- RoHS- and REACh-compliant
- UL[®] recognized component
 (E349212)



TABLE OF CONTENTS

Characteristics 2
Operating Limits 2
Flux Characteristics, EasyWhite®
Order Codes and Bins 3
Flux Characteristics, ANSI White
Order Codes and Bins7
Relative Spectral Power
Distribution10
Electrical Characteristics10
Relative Luminous Flux11
Typical Spatial Distribution12
Performance Groups - Brightness12
Performance Groups - Chromaticity.13
Cree EasyWhite [®] Bins Plotted on
the 1931 CIE Color Space15
Cree ANSI White Bins Plotted on
the 1931 CIE Color Space16
Bin and Order Code Formats17
Bin and Order Code FormatsMechanical Dimensions17
Mechanical Dimensions17
Mechanical Dimensions17 Thermal Design18

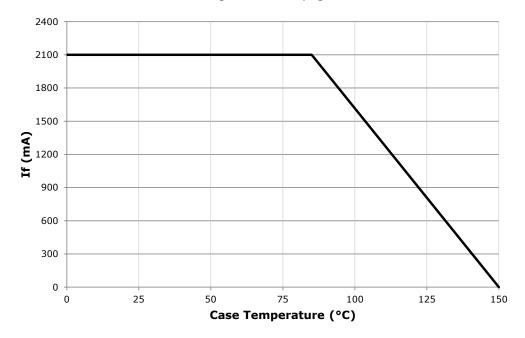
CHARACTERISTICS

Characteristics	Unit	Minimum	Typical	Maximum
Viewing angle (FWHM)	degrees		115	
ESD withstand voltage (HBM per Mil-Std-883D)	V			8000
DC forward current	mA			2100*
Reverse current	mA			0.1
Forward voltage (@ 1100 mA, $T_j = 85 \text{ °C}$)	V		36.2	
Forward voltage (@ 1100 mA, T_j = 25 °C)	V			42

* Refer to the Operating Limits section.

OPERATING LIMITS

The maximum current rating of the CXA2540 is dependent on the case temperature (Tc) when the LED has reached thermal equilibrium under steady-state operation. The graph shown below assumes that the system design employs good thermal management (thermal interface material and heat sink) and may vary when poor thermal management is employed. Please refer to the Mechanical Drawings section on page 17 for the location of the Tc measurement point.





FLUX CHARACTERISTICS, EASYWHITE[®] ORDER CODES AND BINS ($I_F = 1100 \text{ mA}, T_J = 85 \text{ °C}$)

The following table provides order codes for XLamp CXA2540 LEDs. For a complete description of the order code nomenclature, please see the Bin and Order Code Formats section (page 17).

ССТ	CF	RI	Min.	e Order C Luminous @ 1100 m	s Flux		2-Step		4-Step
Range	Min	Тур	Group	Flux (lm) @ 85 °C	Flux (lm) @ 25 °C*	Chromaticity Region	Order Code	Chromaticity Region	Order Code
			V4	4545	5083				CXA2540-0000-000N00V465F
	70	75	W2	4860	5435				CXA2540-0000-000N00W265F
	70	75	W4	5225	5843			65F	CXA2540-0000-000N00W465F
6500 K			X2	5590	6244				CXA2540-0000-000N00X265F
0300 K			V2	4230	4730				CXA2540-0000-000N0HV265F
	80		V4	4545	5083			65F	CXA2540-0000-000N0HV465F
	80		W2 4860 5435		051	CXA2540-0000-000N0HW265F			
			W4	5225	5843				CXA2540-0000-000N0HW465F
			V4	4545	5083				CXA2540-0000-000N00V457F
	70	75	W2	4860	5435			57F	CXA2540-0000-000N00W257F
	70	/5	W4	5225	5843			575	CXA2540-0000-000N00W457F
5700 K			X2	5590	6244				CXA2540-0000-000N00X257F
3700 K			V2	4230	4730				CXA2540-0000-000N0HV257F
	80		V4	4545	5083			57F	CXA2540-0000-000N0HV457F
	80		W2	4860	5435			57F	CXA2540-0000-000N0HW257F
			W4	5225	5843				CXA2540-0000-000N0HW457F

- Cree maintains a tolerance of ±7% on flux and power measurements, ±0.005 on chromaticity (CCx, CCy) measurements and a tolerance of ±2 on CRI measurements. See the Measurements section (page 19).
- Cree XLamp CXA2540 LED order codes specify only a minimum flux bin and not a maximum. Cree may ship reels in flux bins higher than the minimum specified by the order code without advance notice. Shipments will always adhere to the chromaticity bin restrictions specified by the order code.
- * Flux values @ 25 °C are calculated and for reference only.

FLUX CHARACTERISTICS, EASYWHITE® ORDER CODES AND BINS (I_ = 1100 mA, T_ = 85 °C) - CONTINUED

сст	CI	RI	Min.	e Order C Luminous 🛯 1100 m	s Flux		2-Step	4-Step		
Range	Min	Тур	Group	Flux (lm) @ 85 °C	Flux (lm) @ 25 °C*	Chromaticity Region	Order Code	Chromaticity Region	Order Code	
			V4	4545	5083		CXA2540-0000-000N00V450H		CXA2540-0000-000N00V450F	
	70	75	W2	4860	5435	50H	CXA2540-0000-000N00W250H	50F	CXA2540-0000-000N00W250F	
	70	/5	W4	5225	5843	5011	CXA2540-0000-000N00W450H	JUP	CXA2540-0000-000N00W450F	
			X2	5590	6244		CXA2540-0000-000N00X250H		CXA2540-0000-000N00X250F	
			V2	4230	4730		CXA2540-0000-000N0HV250H		CXA2540-0000-000N0HV250F	
5000 K	80		V4	4545	5083	50H	CXA2540-0000-000N0HV450H	50F	CXA2540-0000-000N0HV450F	
5000 K	80	,	W2	4860	5435	5011	CXA2540-0000-000N0HW250H	501	CXA2540-0000-000N0HW250F	
			W4	5225	5843		CXA2540-0000-000N0HW450H		CXA2540-0000-000N0HW450F	
			T4	3440	3818		CXA2540-0000-000N0UT450H		CXA2540-0000-000N0UT450F	
	90	95	U2	3680	4115	50H	CXA2540-0000-000N0UU250H	50F	CXA2540-0000-000N0UU250F	
	90	95	U4	3955	4391		CXA2540-0000-000N0UU450H	JUP	CXA2540-0000-000N0UU450F	
			V2	4230	4730		CXA2540-0000-000N0UV250H		CXA2540-0000-000N0UV250F	
			V2	4230	4730		CXA2540-0000-000N00V240H		CXA2540-0000-000N00V240F	
	70	75	V4	4545	5083	40H	CXA2540-0000-000N00V440H	40F	CXA2540-0000-000N00V440F	
	70	/5	W2	4860	5435	4011	CXA2540-0000-000N00W240H	401	CXA2540-0000-000N00W240F	
			W4	5225	5843		CXA2540-0000-000N00W440H		CXA2540-0000-000N00W440F	
			U4	3955	4423		CXA2540-0000-000N0HU440H		CXA2540-0000-000N0HU440F	
4000 K	80		V2	4230	4730	40H	CXA2540-0000-000N0HV240H	40F	CXA2540-0000-000N0HV240F	
4000 K	80		V4	4545	5083	4011	CXA2540-0000-000N0HV440H	401	CXA2540-0000-000N0HV440F	
			W2	4860	5435		CXA2540-0000-000N0HW240H		CXA2540-0000-000N0HW240F	
			T2	3200	3552		CXA2540-0000-000N0UT240H		CXA2540-0000-000N0UT240F	
	90	95	T4	3440	3818	40H	CXA2540-0000-000N0UT440H	40F	CXA2540-0000-000N0UT440F	
	90	90	U2	3680	4115	400	CXA2540-0000-000N0UU240H		CXA2540-0000-000N0UU240F	
				U4	3955	4423		CXA2540-0000-000N0UU440H		CXA2540-0000-000N0UU440F

Notes

- Cree maintains a tolerance of ±7% on flux and power measurements, ±0.005 on chromaticity (CCx, CCy) measurements and a tolerance of ±2 on CRI measurements. See the Measurements section (page 19).
- Cree XLamp CXA2540 LED order codes specify only a minimum flux bin and not a maximum. Cree may ship reels in flux bins higher than the minimum specified by the order code without advance notice. Shipments will always adhere to the chromaticity bin restrictions specified by the order code.
- * Flux values @ 25 °C are calculated and for reference only.



FLUX CHARACTERISTICS, EASYWHITE® ORDER CODES AND BINS (I_ = 1100 mA, T_ = 85 °C) - CONTINUED

ССТ	CI	RI	Min.	Base Order Codes Min. Luminous Flux 2-Step @ 1100 mA		2-Step		4-Step	
Range	Min	Тур	Group	Flux (lm) @ 85 °C	Flux (lm) @ 25 °C*	Chromaticity Region	Order Code	Chromaticity Region	Order Code
			U4	3955	4423		CXA2540-0000-000N00U435H		CXA2540-0000-000N00U435F
	80		V2	4230	4730	35H	CXA2540-0000-000N00V235H	35F	CXA2540-0000-000N00V235F
	80		V4	4545	5083	220	CXA2540-0000-000N00V435H	222	CXA2540-0000-000N00V435F
3500 K			W2	4860	5435		CXA2540-0000-000N00W235H		CXA2540-0000-000N00W235F
			T2	3200	3552		CXA2540-0000-000N0YT235H		CXA2540-0000-000N0YT235F
	93	95	T4	3440	3818	35H	CXA2540-0000-000N0YT435H	35F	CXA2540-0000-000N0YT435F
			U2	3680	4115		CXA2540-0000-000N0YU235H		CXA2540-0000-000N0YU235F
			U4	3955	4423		CXA2540-0000-000N00U430H	30F	CXA2540-0000-000N00U430F
	80		V2	4230	4730	30H	CXA2540-0000-000N00V230H		CXA2540-0000-000N00V230F
	00		V4	4545	5083	5011	CXA2540-0000-000N00V430H		CXA2540-0000-000N00V430F
			W2	4860	5435		CXA2540-0000-000N00W230H		CXA2540-0000-000N00W230F
			T2	3200	3552		CXA2540-0000-000N0UT230H		CXA2540-0000-000N0UT230F
3000 K	90		T4	3440	3818	30H	CXA2540-0000-000N0UT430H	30F	CXA2540-0000-000N0UT430F
			U2	3680	4115		CXA2540-0000-000N0UU230H		CXA2540-0000-000N0UU230F
			S4	2990	3319		CXA2540-0000-000N0YS430H		CXA2540-0000-000N0YS430F
	93	95	T2	3200	3552	30H	CXA2540-0000-000N0YT230H	30F	CXA2540-0000-000N0YT230F
	93	25	T4	3440 3818	5011	CXA2540-0000-000N0YT430H	501	CXA2540-0000-000N0YT430F	
			U2	3680	4115		CXA2540-0000-000N0YU230H		CXA2540-0000-000N0YU230F

- Cree maintains a tolerance of ±7% on flux and power measurements, ±0.005 on chromaticity (CCx, CCy) measurements and a tolerance of ±2 on CRI measurements. See the Measurements section (page 19).
- Cree XLamp CXA2540 LED order codes specify only a minimum flux bin and not a maximum. Cree may ship reels in flux bins higher than the minimum specified by the order code without advance notice. Shipments will always adhere to the chromaticity bin restrictions specified by the order code.
- * Flux values @ 25 °C are calculated and for reference only.



FLUX CHARACTERISTICS, EASYWHITE® ORDER CODES AND BINS (I_ = 1100 mA, T_ = 85 °C) - CONTINUED

ССТ	CF	RI	Min.	e Order C Luminous 🔉 1100 m	s Flux	2-Step		4-Step	
Range	Min	Тур	Group	Flux (lm) @ 85 °C	Flux (lm) @ 25 °C*	Chromaticity Region	Order Code	Chromaticity Region	Order Code
			U2	3680	4115		CXA2540-0000-000N00U227H		CXA2540-0000-000N00U227F
	80		U4	3955	4423	27Н	CXA2540-0000-000N00U427H	27F	CXA2540-0000-000N00U427F
	80		V2	4230	4730		CXA2540-0000-000N00V227H	271	CXA2540-0000-000N00V227F
			V4	4545	5083		CXA2540-0000-000N00V427H		CXA2540-0000-000N00V427F
			S4	2990	3319		CXA2540-0000-000N0US427H		CXA2540-0000-000N0US427F
2700 K	90		T2	3200	3552	27H	CXA2540-0000-000N0UT227H	27F	CXA2540-0000-000N0UT227F
			T4	3440	3818		CXA2540-0000-000N0UT427H		CXA2540-0000-000N0UT427F
			S2	2780	3086		CXA2540-0000-000N0YS227H		CXA2540-0000-000N0YS227F
	93	95	S4	2990	3319	27H	CXA2540-0000-000N0YS427H	27F	CXA2540-0000-000N0YS427F
	93		95 95	T2	3200	3552	2711	CXA2540-0000-000N0YT227H	271
			T4	3440	3818		CXA2540-0000-000N0YT427H		CXA2540-0000-000N0YT427F

- Cree maintains a tolerance of ±7% on flux and power measurements, ±0.005 on chromaticity (CCx, CCy) measurements and a tolerance of ±2 on CRI measurements. See the Measurements section (page 19).
- Cree XLamp CXA2540 LED order codes specify only a minimum flux bin and not a maximum. Cree may ship reels in flux bins higher than the minimum specified by the order code without advance notice. Shipments will always adhere to the chromaticity bin restrictions specified by the order code.
- * Flux values @ 25 °C are calculated and for reference only.



FLUX CHARACTERISTICS, ANSI WHITE ORDER CODES AND BINS ($I_F = 1100 \text{ mA}, T_J = 85 \text{ °C}$)

The following table provides order codes for XLamp CXA2540 LEDs. For a complete description of the order code nomenclature, please see the Bin and Order Code Formats section (page 17).

ССТ	CRI		CRI			nse Order Coo n Luminous I @ 1100 mA		Chromaticity Regions	Order Code
Range	Min	Тур	Group	Flux (lm) @ 85 °C	Flux (lm) @ 25 °C*				
			V4	4545	5083		CXA2540-0000-000N00V40E1		
	70	75	W2	4860	5435	140 180 100 100	CXA2540-0000-000N00W20E1		
	70	/5	W4	5225	5843	1A0, 1B0, 1C0, 1D0	CXA2540-0000-000N00W40E1		
6500 K			X2	5590	6244		CXA2540-0000-000N00X20E1		
0300 K			V2	V2	4230	4730		CXA2540-0000-000N0HV20E1	
	80		V4	4545	5083	1A0, 1B0, 1C0, 1D0	CXA2540-0000-000N0HV40E1		
	80			W2	4860	5435	1A0, 1B0, 1C0, 1D0	CXA2540-0000-000N0HW20E1	
			W4	5225	5843		CXA2540-0000-000N0HW40E1		
			V4	4545	5083		CXA2540-0000-000N00V40E2		
	70	75	W2	4860	5435	2A0, 2B0, 2C0, 2D0	CXA2540-0000-000N00W20E2		
	70	/3	W4	5225	5843	ZAU, ZBU, ZCU, ZDU	CXA2540-0000-000N00W40E2		
5700 K			X2	5590	6244		CXA2540-0000-000N00X20E2		
5700 K			V2	4230	4730		CXA2540-0000-000N0HV20E2		
	80		V4	4545	5083		CXA2540-0000-000N0HV40E2		
	80		W2	4860	5435	2A0, 2B0, 2C0, 2D0	CXA2540-0000-000N0HW20E2		
			W4	5225	5843		CXA2540-0000-000N0HW40E2		

- Cree maintains a tolerance of ±7% on flux and power measurements, ±0.005 on chromaticity (CCx, CCy) measurements and a tolerance of ±2 on CRI measurements. See the Measurements section (page 19).
- Cree XLamp CXA2540 LED order codes specify only a minimum flux bin and not a maximum. Cree may ship reels in flux bins higher than the minimum specified by the order code without advance notice. Shipments will always adhere to the chromaticity bin restrictions specified by the order code.
- * Flux values @ 25 °C are calculated and for reference only.



FLUX CHARACTERISTICS, ANSI WHITE ORDER CODES AND BINS (I_F = 1100 mA, T_J = 85 °C) - CONTINUED

ССТ	C	RI		se Order Coo Luminous I @ 1100 mA		Chromaticity Regions	Order Code	
Range	Min	Тур	Group	Flux (lm) @ 85 °C	Flux (lm) @ 25 °C*			
			V4	4545	5083		CXA2540-0000-000N00V40E3	
	70	75	W2	4860	5435	240 280 200 200	CXA2540-0000-000N00W20E3	
	70	/5	W4	5225	5843	3A0, 3B0, 3C0, 3D0	CXA2540-0000-000N00W40E3	
			X2	5590	6244		CXA2540-0000-000N00X20E3	
			V2	4230	4730		CXA2540-0000-000N0HV20E3	
5000 K	80		V4	4545	5083	240 280 200 200	CXA2540-0000-000N0HV40E3	
5000 K	80		W2	4860	5435	3A0, 3B0, 3C0, 3D0	CXA2540-0000-000N0HW20E3	
			W4	5225	5843		CXA2540-0000-000N0HW40E3	
		95	T4	3440	3818	3A0, 3B0, 3C0, 3D0	CXA2540-0000-000N0UT40E3	
	90		U2	3680	4115		CXA2540-0000-000N0UU20E3	
	90	93	U4	3955	4391		CXA2540-0000-000N0UU40E3	
			V2	4230	4730		CXA2540-0000-000N0UV20E3	
			V2	4230	4730		CXA2540-0000-000N00V20E5	
	70	75	V4	4545	5083	5A0, 5B0, 5C0, 5D0	CXA2540-0000-000N00V40E5	
	70	/3	W2	4860	5435	JAU, JBU, JCU, JDU	CXA2540-0000-000N00W20E5	
			W4	5225	5843		CXA2540-0000-000N00W40E5	
			U4	3955	4423		CXA2540-0000-000N0HU40E5	
4000 K	80		V2	4230	4730	5A0, 5B0, 5C0, 5D0	CXA2540-0000-000N0HV20E5	
4000 K	80		V4	4545	5083	JAU, JBU, JCU, JDU	CXA2540-0000-000N0HV40E5	
			W2	4860	5435		CXA2540-0000-000N0HW20E5	
			T2	3200	3552		CXA2540-0000-000N0UT20E5	
	90	95	T4	3440	3818		CXA2540-0000-000N0UT40E5	
	90	55	U2	3680	4115	5A0, 5B0, 5C0, 5D0	CXA2540-0000-000N0UU20E5	
			U4	3955	4423		CXA2540-0000-000N0UU40E5	

- Cree maintains a tolerance of ±7% on flux and power measurements, ±0.005 on chromaticity (CCx, CCy) measurements and a tolerance of ±2 on CRI measurements. See the Measurements section (page 19).
- Cree XLamp CXA2540 LED order codes specify only a minimum flux bin and not a maximum. Cree may ship reels in flux bins higher than the minimum specified by the order code without advance notice. Shipments will always adhere to the chromaticity bin restrictions specified by the order code.
- * Flux values @ 25 °C are calculated and for reference only.



FLUX CHARACTERISTICS, ANSI WHITE ORDER CODES AND BINS (I_F = 1100 mA, T_J = 85 °C) - CONTINUED

ССТ	CRI				les Iux	Chromaticity Regions	Order Code
Range	Min	Тур	Group	Flux (lm) @ 85 °C	Flux (lm) @ 25 °C*		
			U4	3955	4423		CXA2540-0000-000N00U40E6
			V2	4230	4730		CXA2540-0000-000N00V20E6
	80		V4	4545	5083	6A0, 6B0, 6C0, 6D0	CXA2540-0000-000N00V40E6
3500 K			W2	4860	5435		CXA2540-0000-000N00W20E6
			T2	3200	3552		CXA2540-0000-000N0YT20E6
	93	95	T4	3440	3818	6A0, 6B0, 6C0, 6D0	CXA2540-0000-000N0YT40E6
			U2	3680	4115		CXA2540-0000-000N0YU20E6
			U4	3955	4423	7A0, 7B0, 7C0, 7D0	CXA2540-0000-000N00U40E7
	80		V2	4230	4730		CXA2540-0000-000N00V20E7
	80	,	V4	4545	5083		CXA2540-0000-000N00V40E7
			W2	4860	5435		CXA2540-0000-000N00W20E7
		90	T2	3200	3552		CXA2540-0000-000N0UT23E7
3000 K	90		T4	3440	3818	7A0, 7B0, 7C0, 7D0	CXA2540-0000-000N0UT43E7
			U2	3680	4115		CXA2540-0000-000N0UU23E7
			S4	2990	3319	7A0, 7B0, 7C0, 7D0	CXA2540-0000-000N0YS40E7
	93	95	T2	3200	3552		CXA2540-0000-000N0YT20E7
	93	93	T4	3440	3818		CXA2540-0000-000N0YT20E7
			U2	3680	4115		CXA2540-0000-000N0YT40E7
			U2	3680	4115		CXA2540-0000-000N00U20E8
	80		U4	3955	4423	8A0, 8B0, 8C0, 8D0	CXA2540-0000-000N00U40E8
	80		V2	4230	4730	6AU, 6BU, 6CU, 6DU	CXA2540-0000-000N00V20E8
			V4	4545	5083		CXA2540-0000-000N00V40E8
			S4	2990	3319		CXA2540-0000-000N0US43E8
2700 K	90		T2	3200	3552	8A0, 8B0, 8C0, 8D0	CXA2540-0000-000N0UT23E8
			T4	3440	3818		CXA2540-0000-000N0UT43E8
			S2	2780	3086		CXA2540-0000-000N0YS20E8
	93	95	S4	2990	3319	8A0, 8B0, 8C0, 8D0	CXA2540-0000-000N0YS40E8
	55	95	T2	3200	3552		CXA2540-0000-000N0YT20E8
			T4	3440	3818		CXA2540-0000-000N0YT40E8

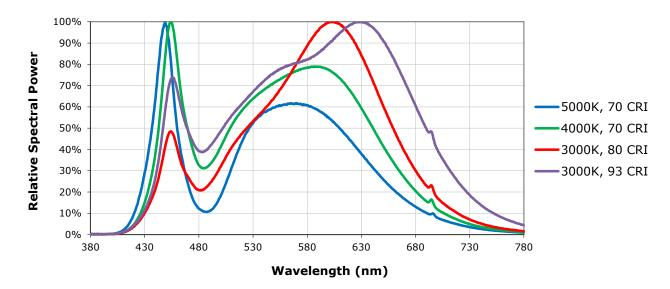
Notes

- Cree maintains a tolerance of ±7% on flux and power measurements, ±0.005 on chromaticity (CCx, CCy) measurements and a tolerance of ±2 on CRI measurements. See the Measurements section (page 19).
- Cree XLamp CXA2540 LED order codes specify only a minimum flux bin and not a maximum. Cree may ship reels in flux bins higher than the minimum specified by the order code without advance notice. Shipments will always adhere to the chromaticity bin restrictions specified by the order code.
- * Flux values @ 25 °C are calculated and for reference only.



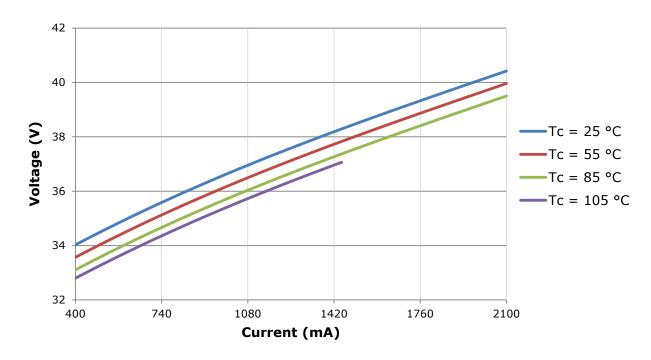
RELATIVE SPECTRAL POWER DISTRIBUTION

The following graph is the result of a series of pulsed measurements at 1100 mA and $T_1 = 85$ °C.



ELECTRICAL CHARACTERISTICS

The following graph is the result of a series of steady-state measurements.



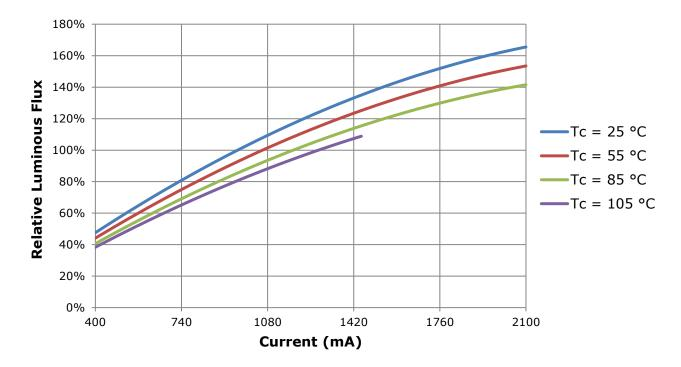


RELATIVE LUMINOUS FLUX

The relative luminous flux values provided below are the ratio of:

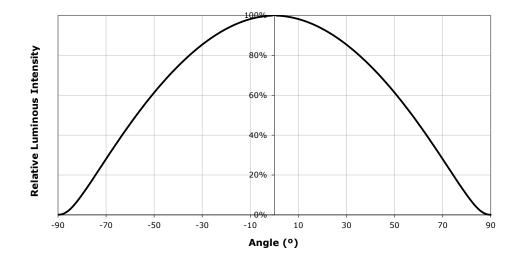
- Measurements of CXA2540 at steady-state operation at the given conditions, divided by
- Flux measured during binning, which is a pulsed measurement at 1100 mA at $T_1 = 85$ °C.

For example, at steady-state operation of Tc = 55 °C, $I_F = 1760$ mA, the relative luminous flux ratio is 140% in the chart below. A CXA2540 LED that measures 4600 lm during binning will deliver 6440 lm (4600 * 1.4) at steady-state operation of Tc = 55 °C, $I_F = 1760$ mA.





TYPICAL SPATIAL DISTRIBUTION



PERFORMANCE GROUPS - BRIGHTNESS (I_F = 1100 mA, T_J = 85 °C)

XLamp CXA2540 LEDs are tested for luminous flux and placed into one of the following bins.

Group Code	Min. Luminous Flux @ 1100 mA	Max. Luminous Flux @ 1100 mA
S2	2780	2990
S4	2990	3200
T2	3200	3440
T4	3440	3680
U2	3680	3955
U4	3955	4230
V2	4230	4545
V4	4545	4860
W2	4860	5225
W4	5225	5590
X2	5590	6010
X4	6010	6430



PERFORMANCE GROUPS - CHROMATICITY (T₁ = 85 °C)

XLamp CXA2540 LEDs are tested for chromaticity and placed into one of the regions defined by the following bounding coordinates.

EasyWhite Color Temperatures – 4-Step							
Code CCT	x	у					
	0.3097	0.3196					
65F 6500 K	0.3079	0.3297					
05F 0500 K	0.3164	0.3382					
	0.3176	0.3275					
	0.3253	0.3325					
57F 5700 K	0.3249	0.3439					
J/F J/00 K	0.3331	0.3514					
	0.3330	0.3393					
	0.3407	0.3459					
50F 5000 K	0.3415	0.3586					
JUF JUUU K	0.3499	0.3654					
	0.3484	0.3521					
	0.3744	0.3685					
40F 4000 K	0.3782	0.3837					
40F 4000 K	0.3912	0.3917					
	0.3863	0.3758					
	0.3981	0.3800					
35F 3500 K	0.4040	0.3966					
35F 3500 K	0.4186	0.4037					
	0.4116	0.3865					
	0.4242	0.3919					
205 2000 //	0.4322	0.4096					
30F 3000 K	0.4449	0.4141					
	0.4359	0.3960					
	0.4475	0.3994					
	0.4573	0.4178					
27F 2700 K	0.4695	0.4207					
	01.050						

EasyWh	EasyWhite Color Temperatures – 2-Step								
Code	ССТ	x	у						
		0.3429	0.3507						
50H	5000 K	0.3434	0.3571						
501	5000 K	0.3475	0.3604						
		0.3469	y 0.3507 0.3571 0.3604 0.3539 0.3741 0.3818 0.3857 0.3778 0.3857 0.3941 0.3976 0.3973 0.3973 0.4062 0.4084 0.3994 0.4046						
		0.3784	0.3741						
40H	4000 K	0.3804	0.3818						
4011	4000 K								
		0.3844	844 0.3778						
		0.4030	0.3857						
35H	0.4061 0.394								
5511	3300 K	0.4132	.4132 0.3976						
		0.4099	0.3890						
		0.4291	0.3973						
30H	3000 K	0.4333	0.4062						
5011	5000 K	0.4395	0.4084						
		0.4351	0.3994						
		0.4528	0.4046						
27H	2700 K	0.4578	0.4138						
2711	2700 K	0.4638	0.4152						
		0.4586	0.4060						

у

0.3215 0.3350 0.3290 0.3417

0.3290 0.3300 0.3222 0.3243 0.3207 0.3462 0.3290 0.3538

0.3290 0.3417 0.3215 0.3350 0.3290 0.3538 0.3376 0.3616

0.3371 0.3490 0.3290 0.3417 0.3290 0.3417 0.3371 0.3490

0.3366 0.3369 0.3290 0.3300



PERFORMANCE GROUPS - CHROMATICITY (T₁ = 85 °C) - CONTINUED

	ANS	I White B	Bins		ANSI White Bins					
Code	ССТ	Bin Code	x	У		Code	сст	Bin Code	×	
			0.3048	0.3207					0.32	
		1A0	0.3130	0.3290				2A0	0.32	
		IAU	0.3144	0.3186				ZAU	0.32	
			0.3068	0.3113					0.32	
			0.3028	0.3304				200	0.32	
		1B0 500 К 1C0 1D0	0.3115	0.3391					0.32	
			IDU	0.3130	0.3290				2B0	0.3
054	6500.14		0.3048	0.3207		0E2	5700 K		0.3	
0E1	6500 K		0.3115	0.3391				2C0	0.3	
			0.3205	0.3481					0.33	
			0.3213	0.3373					0.3	
			0.3130	0.3290					0.32	
			0.3130	0.3290				25.0	0.3	
			0.3213	0.3373					0.3	
			0.3221	0.3261				2D0	0.3	
			0.3144	0.3186					0.32	

ANSI White Bins				ANSI White Bins					ANSI White Bins						
Code	ССТ	Bin Code	x	У		Code	ССТ	Bin Code	x	У	Code	ССТ	Bin Code	x	У
		3A0	.3371	.3490			540	.3670	.3578			CAO	.3889	.3690	
			.3451	.3554				.3702	.3722				.3941	.3848	
			.3440	.3427				5A0	.3825	.3798			6A0	.4080	.3916
			.3366	.3369					.3783	.3646				.4017	.3751
		200	.3376	.3616				5B0	.3702	.3722			6B0	.3941	.3848
			.3463	.3687					.3736	.3874				.3996	.4015
		3B0	.3451	.3554					.3869	.3958				.4146	.4089
050	5000 K		.3371	.3490	0E5	4000 K		.3825	.3798	050	3500 K		.4080	.3916	
0E3	5000 K 3C0		.3463	.3687				.3825	.3798	0E6			.4080	.3916	
			.3551	.3760				5C0	.3869	.3958			6C0	.4146	.4089
			.3533	.3620					.4006	.4044				.4299	.4165
			.3451	.3554					.3950	.3875				.4221	.3984
			.3451	.3554				5D0	.3783	.3646			6D0	.4017	.3751
		200	.3533	.3620					.3825	.3798				.4080	.3916
		3D0	.3515	.3487					.3950	.3875				.4221	.3984
			.3440	.3427					.3898	.3716				.4147	.3814

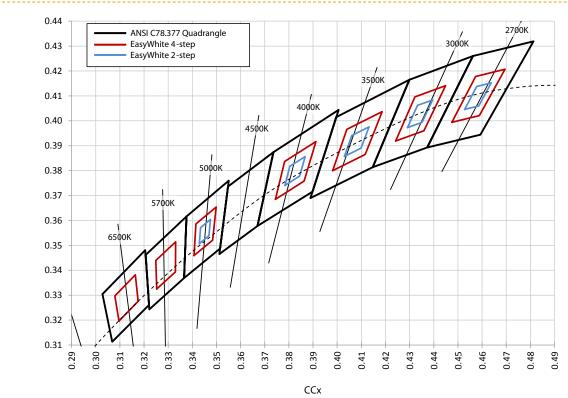


ŝ

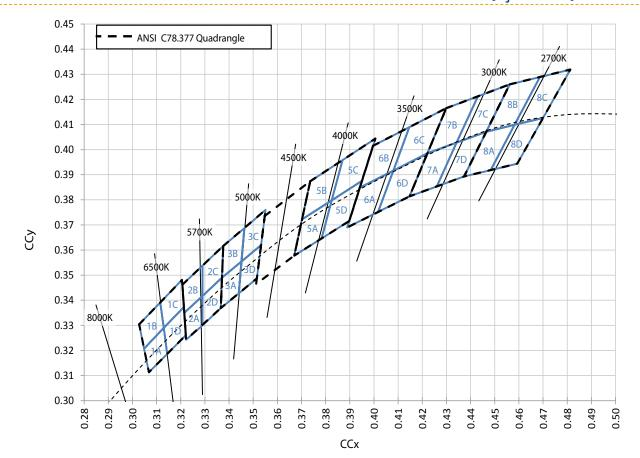
ANSI White Bins						ANSI White Bins						
Code	ССТ	Bin Code	x	У		Code	ССТ	Bin Code	x	У		
		7A0	.4147	.3814		0E8	2700 К	8A0	.4373	.3893		
			.4221	.3984					.4465	.4071		
	3000 K		.4342	.4028					.4582	.4099		
			.4259	.3853					.4483	.3919		
		7B0 7C0	.4221	.3984				8B0 8C0	.4465	.4071		
			.4299	.4165					.4562	.4260		
			.4430	.4212					.4687	.4289		
057			.4342	.4028					.4582	.4099		
0E7			.4342	.4028					.4582	.4099		
			.4430	.4212					.4687	.4289		
			.4562	.4260				800	.4813	.4319		
			.4465	.4071					.4700	.4126		
		7D0	.4259	.3853				8D0	.4483	.3919		
			.4342	.4028					.4582	.4099		
			.4465	.4071					.4700	.4126		
			.4373	.3893					.4593	.3944		

PERFORMANCE GROUPS - CHROMATICITY (T₁ = 85 °C) - CONTINUED

CREE EASYWHITE® BINS PLOTTED ON THE 1931 CIE COLOR SPACE (T₁ = 85 °C)







CREE ANSI WHITE BINS PLOTTED ON THE 1931 CIE COLOR SPACE ($T_1 = 85 \text{ °C}$)

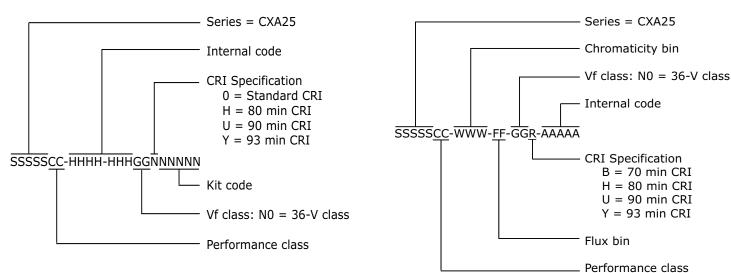


Bin Code

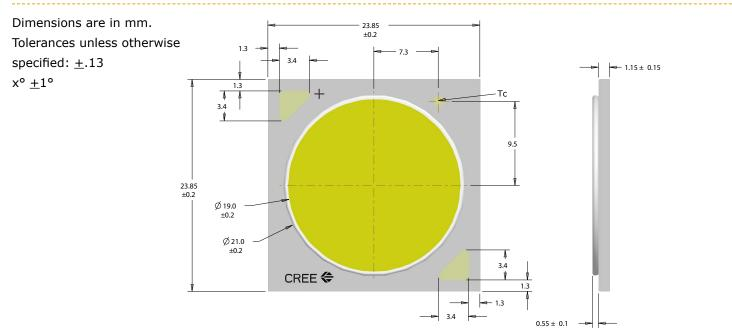
BIN AND ORDER CODE FORMATS

Bin codes and order codes are configured as follows:

Order Code



MECHANICAL DIMENSIONS



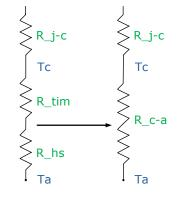


THERMAL DESIGN

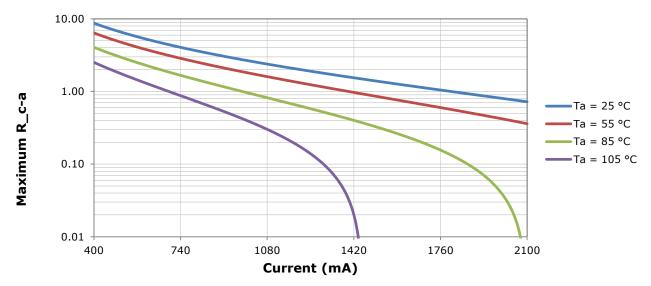
The CXA family of LED arrays can include over a hundred different LED die inside one package, and thus over a hundred different junction temperatures (T_1). Cree has intentionally removed junction-temperature-based operating limits and replaced the commonplace maximum T_1 calculations with maximum ratings based on forward current (I_F) and case temperature (Tc). No additional calculations are required to ensure the CXA LED is being operated within its designed limits. Please refer to page 2 for the Operating Limit specification.

There is no need to calculate for T_j inside the package, as the thermal management design process, specifically from solder point (T_{sp}) to ambient (T_a), remains identical to any other LED component. For more information on thermal management of Cree XLamp LEDs, please refer to the Thermal Management application note. For CXA soldering recommendations and more information on thermal interface materials (TIM) and connection methods, please refer to the Cree XLamp CX Family LEDs soldering and handling document. The CX Family LED Design Guide provides basic information on the requirements to use Cree XLamp CXA LEDs successfully in luminaire designs.

To keep the CXA2540 LED at or below the maximum rated Tc, the case to ambient temperature thermal resistance (R_c-a) must be at or below the maximum R_c-a value shown on the following graph, depending on the operating environment. The y-axis in the graph is a base 10 logarithmic scale.



As the figure at right shows, the R_c-a value is the sum of the thermal resistance of the TIM (R_tim) plus the thermal resistance of the heat sink (R_hs).



NOTES

Measurements

The luminous flux, radiant power, chromaticity and CRI measurements in this document are binning specifications only and solely represent product measurements as of the date of shipment. These measurements will change over time based on a number of factors that are not within Cree's control and are not intended or provided as operational specifications for the products. Calculated values are provided for informational purposes only and are not intended as specifications.

Lumen Maintenance

Cree now uses standardized IES LM-80-08 and TM-21-11 methods for collecting long-term data and extrapolating LED lumen maintenance. For information on the specific LM-80 data sets available for this LED, refer to the public LM-80 results document.

Please read the Long-Term Lumen Maintenance application note for more details on Cree's lumen maintenance testing and forecasting. Please read the Thermal Management application note for details on how thermal design, ambient temperature, and drive current affect the LED junction temperature.

RoHS Compliance

The levels of RoHS restricted materials in this product are below the maximum concentration values (also referred to as the threshold limits) permitted for such substances, or are used in an exempted application, in accordance with EU Directive 2011/65/EC (RoHS2), as implemented January 2, 2013. RoHS Declarations for this product can be obtained from your Cree representative or from the Product Documentation sections of www.cree.com.

REACh Compliance

REACh substances of high concern (SVHCs) information is available for this product. Since the European Chemical Agency (ECHA) has published notice of their intent to frequently revise the SVHC listing for the foreseeable future, please contact a Cree representative to insure you get the most up-to-date REACh SVHC Declaration. REACh banned substance information (REACh Article 67) is also available upon request.

UL® Recognized Component

Level 4 enclosure consideration. The LED package or a portion thereof has been investigated as a fire and electrical enclosure per ANSI/UL 8750.

Vision Advisory

WARNING: Do not look at an exposed lamp in operation. Eye injury can result. For more information about LEDs and eye safety, please refer to the LED Eye Safety application note.



Dimensions are in inches.



PACKAGING

Cree CXA2540 LEDs are packaged in trays of 20. Five trays are sealed in an anti-static bag and placed inside a carton, for a total of 100 LEDs per carton. Each carton contains 100 LEDs from the same performance bin.

Tolerances: ±.13 x° <u>+</u>1° 7.125 R.375 1.188 ţ. O 7.625 .38 1.188 LABEL WITH CREE BIN CODE, QTY, LOT# PATENT LABEL IS LOCATED ON UNDERSIDE OF CARTON CREE BAG LABEL WITH CREE BIN CODE, QTY, LOT# LABEL WITH CREE BIN CODE, QTY, LOT #