

#### PRODUCT FAMILY DATA SHEET

### Cree<sup>®</sup> XLamp<sup>®</sup> CXA1507 LED



#### **PRODUCT DESCRIPTION**

The XLamp® CXA1507 LED array expands Cree's family of high-flux, multi-die arrays in a smaller, easyto-use platform. With XLamp LED lighting-class reliability, the CXA1507's small, uniform emitting surface enables both directional and non-directional lighting applications including lamp retrofit and luminaire designs. Available in 2-step and 4-step color consistency, and featuring a 9-mm optical source, the CXA1507 brings new levels of flux and efficacy to this form factor.

The CX Family LED Design Guide provides basic information on the requirements to use the CXA1507 LED successfully in luminaire designs.

#### FEATURES

- Available in ANSI white bins as well as 4-step and 2-step EasyWhite<sup>®</sup> bins at 2700 K, 3000 K, 3500 K, 4000 K and 5000 K
- Available in ANSI white bins as well as 4-step EasyWhite bins at 5700 K and 6500 K CCT
- Available in 70-, 80-, 90- and 93-minimum CRI options
- Forward voltage options: 18-V class & 36-V class
- 85 °C binning and characterization
- Maximum drive current: 750 mA (18 V), 375 mA (36 V)
- 115° viewing angle, uniform chromaticity profile
- Top-side solder connections
- Thermocouple attach point
- NEMA SSL-3 2011 standard flux bins
- RoHS- and REACh-compliant
- UL<sup>®</sup> recognized component (E349212)



#### **TABLE OF CONTENTS**

Characteristics 2
Operating Limits 3
Flux Characteristics, EasyWhite®
Order Codes and Bins - 18 V $\ldots \ldots$ 4
Flux Characteristics, ANSI White
Order Codes and Bins - 18 V $\ldots \ldots$ 7
Flux Characteristics, EasyWhite®
Order Codes and Bins - 36 V $\ldots 10$
Flux Characteristics, ANSI White
Order Codes and Bins - 36 V $\ldots 14$
Relative Spectral Power
Distribution18
Electrical Characteristics19
Relative Luminous Flux20
Typical Spatial Distribution22
Performance Groups - Brightness22
Performance Groups - Chromaticity.23
Cree EasyWhite <sup>®</sup> Bins Plotted on
the 1931 CIE Color Space25
Cree ANSI White Bins Plotted on
the 1931 CIE Color Space26
Bin and Order Code Formats27
Mechanical Dimensions27
Thermal Design28
Notes
Packaging31



#### **CHARACTERISTICS**

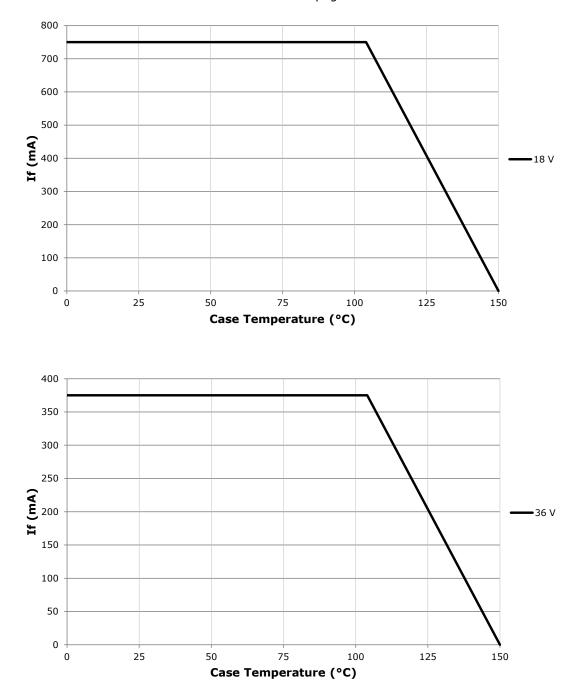
Characteristics	Unit	Minimum	Typical	Maximum
Viewing angle (FWHM)	degrees		115	
ESD withstand voltage (HBM per Mil-Std-883D)	V			8000
DC forward current (18 V)	mA			750*
DC forward current (36 V)	mA			375*
Reverse current 18 V, 36 V)	mA			0.1
Forward voltage (18 V, 400 mA, 85 °C)	V		17.5	
Forward voltage (18 V, 400 mA, 25 °C)	V			21
Forward voltage (36 V, 200 mA, 85 °C)	V		35	
Forward voltage (36 V, 200 mA, 25 °C)	V			42

\* Refer to the Operating Limits section.



#### **OPERATING LIMITS**

The maximum current rating of the CXA1507 is dependent on the case temperature (Tc) when the LED has reached thermal equilibrium under steady-state operation. The graphs shown below assume that the system design employs good thermal management (thermal interface material and heat sink) and may vary when poor thermal management is employed. Please refer to the Mechanical Dimensions section on page 27 for the location of the Tc measurement point.





# FLUX CHARACTERISTICS, EASYWHITE® ORDER CODES AND BINS - 18 V ( $I_F = 400 \text{ mA}$ , $T_J = 85 \text{ °C}$ )

The following table provides order codes for XLamp CXA1507 LEDs. For a complete description of the order code nomenclature, please see the Bin and Order Code Formats section (page 27).

ССТ	C	RI	Min.	e Order C Luminous @ 400 m/	s Flux		2-Step		4-Step
Range	Min	Тур	Group	Flux (lm) @ 85 °C	Flux (lm) @ 25 °C*	Chromaticity Region	Order Code	Chromaticity Region	Order Code
			G2	780	871				CXA1507-0000-000F00G265F
	70	75	G4	840	938			65F	CXA1507-0000-000F00G465F
	70	/5	H2	900	1005			OOF	CXA1507-0000-000F00H265F
6500 K			H4	970	1084				CXA1507-0000-000F00H465F
0500 K			F4	730	815			655	CXA1507-0000-000F0HF465F
	80		G2	780	871				CXA1507-0000-000F0HG265F
	80		G4	840	938			65F	CXA1507-0000-000F0HG465F
			H2	900	1005				CXA1507-0000-000F0HH265F
			G2	780	871				CXA1507-0000-000F00G257F
	70	75	G4	840	938			57F	CXA1507-0000-000F00G457F
	70	/5	H2	900	1005			575	CXA1507-0000-000F00H257F
5700 K			H4	970	1084				CXA1507-0000-000F00H457F
5700 K			F4	730	815			57F	CXA1507-0000-000F0HF457F
	80		G2	780	871				CXA1507-0000-000F0HG257F
	80		G4	840	938			576	CXA1507-0000-000F0HG457F
			H2	900	1005				CXA1507-0000-000F0HH257F

Notes

- Cree maintains a tolerance of ±7% on flux and power measurements, ±0.005 on chromaticity (CCx, CCy) measurements and a tolerance of ±2 on CRI measurements. See the Measurements section (page 30).
- Cree XLamp CXA1507 LED order codes specify only a minimum flux bin and not a maximum. Cree may ship reels in flux bins higher than the minimum specified by the order code without advance notice. Shipments will always adhere to the chromaticity bin restrictions specified by the order code.
- \* Flux values @ 25 °C are calculated and for reference only.

# FLUX CHARACTERISTICS, EASYWHITE® ORDER CODES AND BINS - 18 V (I $_{\rm F}$ = 400 mA, T $_{\rm J}$ = 85 °C) - CONTINUED

сст	CI	RI	Min.	e Order C Luminous @ 400 m/	s Flux		2-Step		4-Step
Range	Min	Тур	Group	Flux (lm) @ 85 °C	Flux (lm) @ 25 °C*	Chromaticity Region	Order Code	Chromaticity Region	Order Code
			G2	780	871		CXA1507-0000-000F00G250H		CXA1507-0000-000F00G250F
	70	75	G4 840 9	938	50H	CXA1507-0000-000F00G450H	50F	CXA1507-0000-000F00G450F	
	70	/5	H2	900	1005	эли	CXA1507-0000-000F00H250H	JUF	CXA1507-0000-000F00H250F
			H4	970	1084		CXA1507-0000-000F00H450H		CXA1507-0000-000F00H450F
			F4	730	815		CXA1507-0000-000F0HF450H		CXA1507-0000-000F0HF450F
5000 K	80		G2	780	871	50H	CXA1507-0000-000F0HG250H	50F	CXA1507-0000-000F0HG250F
5000 K	80		G4	840	938	эли	CXA1507-0000-000F0HG450H	JUF	CXA1507-0000-000F0HG450F
			H2	900	1005		CXA1507-0000-000F0HH250H		CXA1507-0000-000F0HH250F
			E4	635	709		CXA1507-0000-000F0UE450H		CXA1507-0000-000F0UE450F
	90	95	F2	680	759	504	CXA1507-0000-000F0UF250H	50F	CXA1507-0000-000F0UF250F
	90	95	F4	730	815	50H	CXA1507-0000-000F0UF450H	501	CXA1507-0000-000F0UF450F
			G2	780	871		CXA1507-0000-000F0UG250H		CXA1507-0000-000F0UG250F
			F4	730	815		CXA1507-0000-000F00F440H		CXA1507-0000-000F00F440F
			G2	780	871		CXA1507-0000-000F00G240H		CXA1507-0000-000F00G240F
	70	75	G4	840	938	40H	CXA1507-0000-000F00G440H	40F	CXA1507-0000-000F00G440F
			H2	900	1005		CXA1507-0000-000F00H240H		CXA1507-0000-000F00H240F
			H4	970	1084		CXA1507-0000-000F00H440H		CXA1507-0000-000F00H440F
4000 K			F4	730	815		CXA1507-0000-000F0HF440H		CXA1507-0000-000F0HF440F
4000 K	80		G2	780	871	40H	CXA1507-0000-000F0HG240H	40F	CXA1507-0000-000F0HG240F
			G4	840	938		CXA1507-0000-000F0HG440H		CXA1507-0000-000F0HG440F
		E2 590 659		CXA1507-0000-000F0UE240H		CXA1507-0000-000F0UE240F			
	90	95	E4	635	635 709	CXA1507-0000-000F0UE440H		CXA1507-0000-000F0UE440F	
	90	95	F2	680	759	40H	CXA1507-0000-000F0UF240H	40F	CXA1507-0000-000F0UF240F
			F4	730	815		CXA1507-0000-000F0UF440H		CXA1507-0000-000F0UF440F

Notes

- Cree maintains a tolerance of ±7% on flux and power measurements, ±0.005 on chromaticity (CCx, CCy) measurements and a tolerance of ±2 on CRI measurements. See the Measurements section (page 30).
- Cree XLamp CXA1507 LED order codes specify only a minimum flux bin and not a maximum. Cree may ship reels in flux bins higher than the minimum specified by the order code without advance notice. Shipments will always adhere to the chromaticity bin restrictions specified by the order code.
- \* Flux values @ 25 °C are calculated and for reference only.

# FLUX CHARACTERISTICS, EASYWHITE® ORDER CODES AND BINS - 18 V (I $_{\rm F}$ = 400 mA, T $_{\rm J}$ = 85 °C) - CONTINUED

сст	CI	RI	Min.	e Order C Luminous @ 400 m/	s Flux		2-Step	4-Step		
Range	Min	Тур	Group	Flux (lm) @ 85 °C	Flux (Im) @ 25 °C*	Chromaticity Region	Order Code	Chromaticity Region	Order Code	
			F2	680	759		CXA1507-0000-000F00F235H		CXA1507-0000-000F00F235F	
			F4	730	815		CXA1507-0000-000F00F435H		CXA1507-0000-000F00F435F	
	80		G2	780	871	35H	CXA1507-0000-000F00G235H	35F	CXA1507-0000-000F00G235F	
			G4	840	938		CXA1507-0000-000F00G435H		CXA1507-0000-000F00G435F	
3500 K			H2	900	1005		CXA1507-0000-000F00H235H		CXA1507-0000-000F00H235F	
			D4	550	614		CXA1507-0000-000F0YD435H		CXA1507-0000-000F0YD435F	
	07	05	E2	590	659	2511	CXA1507-0000-000F0YE235H	255	CXA1507-0000-000F0YE235F	
	93	95	E4	635	709	35H	CXA1507-0000-000F0YE435H	35F	CXA1507-0000-000F0YE435F	
			F2	680	759		CXA1507-0000-000F0YF235H		CXA1507-0000-000F0YF235F	
			F2	680	759		CXA1507-0000-000F00F230H		CXA1507-0000-000F00F230F	
	80		F4	730	815	30H	CXA1507-0000-000F00F430H	30F	CXA1507-0000-000F00F430F	
	80		G2		3011	CXA1507-0000-000F00G230H	30F	CXA1507-0000-000F00G230F		
3000 K			G4	840	938		CXA1507-0000-000F00G430H		CXA1507-0000-000F00G430F	
2000 K			D2	510	569		CXA1507-0000-000F0YD230H		CXA1507-0000-000F0YD230F	
	93	95	D4	550	614	30H	CXA1507-0000-000F0YD430H	30F	CXA1507-0000-000F0YD430F	
	90	95	E2	590	659	5011	CXA1507-0000-000F0YE230H	501	CXA1507-0000-000F0YE230F	
			E4	635	709		CXA1507-0000-000F0YE430H		CXA1507-0000-000F0YE430F	
			E4	635	709		CXA1507-0000-000F00E427H		CXA1507-0000-000F00E427F	
			F2	680	759		CXA1507-0000-000F00F227H		CXA1507-0000-000F00F227F	
	80		F4	730	815	27H	CXA1507-0000-000F00F427H	27F	CXA1507-0000-000F00F427F	
			G2	780	871		CXA1507-0000-000F00G227H		CXA1507-0000-000F00G227F	
2700 K			G4	840	938		CXA1507-0000-000F00G427H		CXA1507-0000-000F00G427F	
			C4	475	530		CXA1507-0000-000F0YC427H		CXA1507-0000-000F0YC427F	
	93	95	D2	510	569	27H	CXA1507-0000-000F0YD227H	27F	CXA1507-0000-000F0YD227F	
	93	95	D4	550	614		CXA1507-0000-000F0YD427H		CXA1507-0000-000F0YD427F	
				E2	590	659		CXA1507-0000-000F0YE227H		CXA1507-0000-000F0YE227F

Notes

- Cree maintains a tolerance of ±7% on flux and power measurements, ±0.005 on chromaticity (CCx, CCy) measurements and a tolerance of ±2 on CRI measurements. See the Measurements section (page 30).
- Cree XLamp CXA1507 LED order codes specify only a minimum flux bin and not a maximum. Cree may ship reels in flux bins higher than the minimum specified by the order code without advance notice. Shipments will always adhere to the chromaticity bin restrictions specified by the order code.
- \* Flux values @ 25 °C are calculated and for reference only.



# FLUX CHARACTERISTICS, ANSI WHITE ORDER CODES AND BINS - 18 V ( $I_F = 400 \text{ mA}$ , $T_J = 85 \text{ °C}$ )

The following table provides order codes for XLamp CXA1507 LEDs. For a complete description of the order code nomenclature, please see the Bin and Order Code Formats section (page 27).

сст	C	RI		Base Order Cod lin. Luminous F @ 400 mA		Chromaticity Regions	Order Code
Range	Min	Тур	Group	Flux (lm) @ 85 °C	Flux (lm) @ 25 °C*		
			G2	780	871		CXA1507-0000-000F00G20E1
	70	75	G4	840	938	1A0, 1B0, 1C0, 1D0	CXA1507-0000-000F00G40E1
	70	/5	H2	900	1005	1AU, 1BU, 1CU, 1DU	CXA1507-0000-000F00H20E1
6500 K			H4	970	1084		CXA1507-0000-000F00H40E1
0500 K		F4	730	815		CXA1507-0000-000F0HF40E1	
	80		G2	780	871	1A0, 1B0, 1C0, 1D0	CXA1507-0000-000F0HG20E1
	80		G4	840	938		CXA1507-0000-000F0HG40E1
			H2	900	1005		CXA1507-0000-000F0HH20E1
			G2	780	871		CXA1507-0000-000F00G20E2
	70	75	G4	840	938	2A0, 2B0, 2C0, 2D0	CXA1507-0000-000F00G40E2
	70	/3	H2	900	1005	ZAU, ZBU, ZCU, ZDU	CXA1507-0000-000F00H20E2
5700 K			H4	970	1084		CXA1507-0000-000F00H40E2
5700 K	80		F4	730	815		CXA1507-0000-000F0HF40E2
			G2	780	871	2A0, 2B0, 2C0, 2D00	CXA1507-0000-000F0HG20E2
			G4	840	938	ZAU, 200, 200, 2000	CXA1507-0000-000F0HG40E2
			H2	900	1005		CXA1507-0000-000F0HH20E2

Notes

- Cree maintains a tolerance of ±7% on flux and power measurements, ±0.005 on chromaticity (CCx, CCy) measurements and a tolerance of ±2 on CRI measurements. See the Measurements section (page 30).
- Cree XLamp CXA1507 LED order codes specify only a minimum flux bin and not a maximum. Cree may ship reels in flux bins higher than the minimum specified by the order code without advance notice. Shipments will always adhere to the chromaticity bin restrictions specified by the order code.
- \* Flux values @ 25 °C are calculated and for reference only.

# **CREE**

# FLUX CHARACTERISTICS, ANSI WHITE ORDER CODES AND BINS - 18 V ( $I_F = 400 \text{ mA}$ , $T_J = 85 \text{ °C}$ ) - CONTINUED

CCT Range	CI	RI		Base Order Coc lin. Luminous F @ 400 mA		Chromaticity Regions	Order Code
Kange	Min	Тур	Group	Flux (lm) @ 85 °C	Flux (lm) @ 25 °C*		
			G2	780	871		CXA1507-0000-000F00G20E3
	70	75	G4	840	938	240 200 200 200	CXA1507-0000-000F00G40E3
	70	/5	H2	900	1005	3A0, 3B0, 3C0, 3D0	CXA1507-0000-000F00H20E3
			H4	970	1084		CXA1507-0000-000F00H40E3
			F4	730	815		CXA1507-0000-000F0HF40E3
5000 K	80		G2	780	871	240 280 200 200	CXA1507-0000-000F0HG20E3
5000 K	80		G4	840	938	3A0, 3B0, 3C0, 3D0	CXA1507-0000-000F0HG40E3
			H2	900	1005		CXA1507-0000-000F0HH20E3
			E4	635	709		CXA1507-0000-000F0UE40E3
	90	95	F2	680	759	3A0, 3B0, 3C0, 3D0	CXA1507-0000-000F0UF20E3
90	93	F4	730		CXA1507-0000-000F0UF40E3		
			G2	781	871		CXA1507-0000-000F0UG20E3
			F4	730	815		CXA1507-0000-000F00F40E5
			G2	780	871		CXA1507-0000-000F00G20E5
	70	75	G4	840	938	5A0, 5B0, 5C0, 5D0	CXA1507-0000-000F00G40E5
			H2	900	1005		CXA1507-0000-000F00H20E5
			H4	970	1084		CXA1507-0000-000F00H40E5
			F4	780	815		CXA1507-0000-000F0HF40E5
4000 K	80		G2	780	871	5A0, 5B0, 5C0, 5D0	CXA1507-0000-000F0HG20E5
	80		G4	840	938	540, 500, 500, 500	CXA1507-0000-000F0HG40E5
			H2	900	1005		CXA1507-0000-000F0HH20E5
			E2	590	659		CXA1507-0000-000F0UE20E5
	90	95	E4	635	709	5A0, 5B0, 5C0, 5D0	CXA1507-0000-000F0UE40E5
	90	90	F2	680	759		CXA1507-0000-000F0UF20E5
			F4	730	815		CXA1507-0000-000F0UF40E5

Notes

- Cree maintains a tolerance of ±7% on flux and power measurements, ±0.005 on chromaticity (CCx, CCy) measurements and a tolerance of ±2 on CRI measurements. See the Measurements section (page 30).
- Cree XLamp CXA1507 LED order codes specify only a minimum flux bin and not a maximum. Cree may ship reels in flux bins higher than the minimum specified by the order code without advance notice. Shipments will always adhere to the chromaticity bin restrictions specified by the order code.
- \* Flux values @ 25 °C are calculated and for reference only.

# **CREE**

# FLUX CHARACTERISTICS, ANSI WHITE ORDER CODES AND BINS - 18 V ( $I_F = 400 \text{ mA}$ , $T_J = 85 \text{ °C}$ ) - CONTINUED

ССТ	C	RI		Base Order Cod lin. Luminous F @ 400 mA		Chromaticity Regions	Order Code
Range	Min	Тур	Group	Flux (lm) @ 85 °C	Flux (lm) @ 25 °C*		
			F2	680	759		CXA1507-0000-000F00F20E6
			F4	730	815		CXA1507-0000-000F00F40E6
	80		G2	780	871	6A0, 6B0, 6C0, 6D0	CXA1507-0000-000F00G20E6
			G4	840	938		CXA1507-0000-000F00G40E6
3500 K			H2	900	1005		CXA1507-0000-000F00H20E6
			D4	550	614		CXA1507-0000-000F0YD40E6
	93	95	E2	590	659		CXA1507-0000-000F0YE20E6
	93	95	E4	635	709	6A0, 6B0, 6C0, 6D0	CXA1507-0000-000F0YE40E6
			F2	680	759		CXA1507-0000-000F0YF20E6
			F2	680	759		CXA1507-0000-000F00F20E7
	80		F4	730	815		CXA1507-0000-000F00F40E7
			G2	780	871	7A0, 7B0, 7C0, 7D0	CXA1507-0000-000F00G20E7
3000 K			G4	840	938		CXA1507-0000-000F00G40E7
3000 K			D2	510	569		CXA1507-0000-000F0YD20E7
	93	95	D4	550	614		CXA1507-0000-000F0YD40E7
	93	95	E2	590	659	7A0, 7B0, 7C0, 7D0	CXA1507-0000-000F0YE20E7
			E4	635	709		CXA1507-0000-000F0YE40E7
			E4	635	709		CXA1507-0000-000F00E40E8
			F2	680	759		CXA1507-0000-000F00F20E8
	80		F4	730	815	8A0, 8B0, 8C0, 8D0	CXA1507-0000-000F00F40E8
			G2	780	871		CXA1507-0000-000F00G20E8
2700 K			G4	840	938		CXA1507-0000-000F00G40E8
			C4	475	530		CXA1507-0000-000F0YC40E8
	93	OF	D2	510	569	8A0, 8B0, 8C0, 8D0	CXA1507-0000-000F0YD20E8
	93	95	D4	550	614		CXA1507-0000-000F0YD40E8
			E2	590	659		CXA1507-0000-000F0YE20E8

Notes

- Cree maintains a tolerance of ±7% on flux and power measurements, ±0.005 on chromaticity (CCx, CCy) measurements and a tolerance of ±2 on CRI measurements. See the Measurements section (page 30).
- Cree XLamp CXA1507 LED order codes specify only a minimum flux bin and not a maximum. Cree may ship reels in flux bins higher than the minimum specified by the order code without advance notice. Shipments will always adhere to the chromaticity bin restrictions specified by the order code.
- \* Flux values @ 25 °C are calculated and for reference only.



# FLUX CHARACTERISTICS, EASYWHITE® ORDER CODES AND BINS - 36 V ( $I_F = 200 \text{ mA}$ , $T_J = 85 \text{ °C}$ )

The following table provides order codes for XLamp CXA1507 LEDs. For a complete description of the order code nomenclature, please see the Bin and Order Code Formats section (page 27).

ССТ	C	RI	Min.	e Order C Luminous @ 200 m/	s Flux		2-Step		4-Step
Range	Min	Тур	Group	Flux (lm) @ 85 °C	Flux (lm) @ 25 °C*	Chromaticity Region	Order Code	Chromaticity Region	Order Code
			G2	780	871				CXA1507-0000-000N00G265F
	70	75	G4	840	938			65F	CXA1507-0000-000N00G465F
	70	/5	H2	900	1005			005	CXA1507-0000-000N00H265F
6500 K			H4	970	1084				CXA1507-0000-000N00H465F
0500 K			F4	730	815				CXA1507-0000-000N0HF465F
	80		G2	780	871			655	CXA1507-0000-000N0HG265F
	80		G4	840	938			65F	CXA1507-0000-000N0HG465F
			H2	900	1005				CXA1507-0000-000N0HH265F
			G2	780	871				CXA1507-0000-000N00G257F
	70	75	G4	840	938			57F	CXA1507-0000-000N00G457F
	70	/5	H2	900	1005			575	CXA1507-0000-000N00H257F
5700 K			H4	970	1084				CXA1507-0000-000N00H457F
5700 K			F4	730	815			57F	CXA1507-0000-000N0HF457F
	80		G2	780	871				CXA1507-0000-000N0HG257F
	80		G4	840	938			576	CXA1507-0000-000N0HG457F
			H2	900	1005				CXA1507-0000-000N0HH257F

Notes

- Cree maintains a tolerance of ±7% on flux and power measurements, ±0.005 on chromaticity (CCx, CCy) measurements and a tolerance of ±2 on CRI measurements. See the Measurements section (page 30).
- Cree XLamp CXA1507 LED order codes specify only a minimum flux bin and not a maximum. Cree may ship reels in flux bins higher than the minimum specified by the order code without advance notice. Shipments will always adhere to the chromaticity bin restrictions specified by the order code.
- \* Flux values @ 25 °C are calculated and for reference only.

# FLUX CHARACTERISTICS, EASYWHITE® ORDER CODES AND BINS - 36 V (I $_{\rm F}$ = 200 mA, T $_{\rm J}$ = 85 °C) - CONTINUED

сст	CI	RI	Min.	e Order C Luminous @ 200 m/	s Flux		2-Step	4-Step		
Range	Min	Тур	Group	Flux (Im) @ 85 °C	Flux (lm) @ 25 °C*	Chromaticity Region	Order Code	Chromaticity Region	Order Code	
			G2	780	871		CXA1507-0000-000N00G250H		CXA1507-0000-000N00G250F	
	70	75	G4	840	938	50H	CXA1507-0000-000N00G450H	50F	CXA1507-0000-000N00G450F	
	70	/5	H2	900	1005	JUH	CXA1507-0000-000N00H250H	JUF	CXA1507-0000-000N00H250F	
			H4	970	1084		CXA1507-0000-000N00H450H		CXA1507-0000-000N00H450F	
			F4	730	815		CXA1507-0000-000N0HF450H		CXA1507-0000-000N0HF450F	
5000 K	80		G2	780	871	50H	CXA1507-0000-000N0HG250H	50F	CXA1507-0000-000N0HG250F	
5000 K	80		G4	840	938	эли	CXA1507-0000-000N0HG450H	JUF	CXA1507-0000-000N0HG450F	
		H2	900	1005		CXA1507-0000-000N0HH250H		CXA1507-0000-000N0HH250F		
			E4	635	709		CXA1507-0000-000N0UE450H		CXA1507-0000-000N0UE450F	
	90 95	95	F2	680	759	50H	CXA1507-0000-000N0UF250H	50F	CXA1507-0000-000N0UF250F	
	90	93	F4	730	815	2011	CXA1507-0000-000N0UF450H		CXA1507-0000-000N0UF450F	
			G2	780	871		CXA1507-0000-000N0UG250H		CXA1507-0000-000N0UG250F	
			F4	730	815		CXA1507-0000-000N00F440H		CXA1507-0000-000N00F440F	
			G2	780	871		CXA1507-0000-000N00G240H		CXA1507-0000-000N00G240F	
	70	75	G4	840	938	40H	CXA1507-0000-000N00G440H	40F	CXA1507-0000-000N00G440F	
			H2	900	1005		CXA1507-0000-000N00H240H		CXA1507-0000-000N00H240F	
			H4	970	1084		CXA1507-0000-000N00H440H		CXA1507-0000-000N00H440F	
4000 K			F4	730	815		CXA1507-0000-000N0HF440H		CXA1507-0000-000N0HF440F	
4000 K	80		G2	780	871	40H	CXA1507-0000-000N0HG240H	40F	CXA1507-0000-000N0HG240F	
			G4	840	938		CXA1507-0000-000N0HG440H		CXA1507-0000-000N0HG440F	
			E2	590	659		CXA1507-0000-000N0UE240H		CXA1507-0000-000N0UE240F	
		E4 635 709	CXA1507-0000-000N0UE440H	405	CXA1507-0000-000N0UE440F					
	90	95	F2	680	759	40H	CXA1507-0000-000N0UF240H	40F	CXA1507-0000-000N0UF240F	
				F4	730	815		CXA1507-0000-000N0UF440H		CXA1507-0000-000N0UF440F

Notes

- Cree maintains a tolerance of ±7% on flux and power measurements, ±0.005 on chromaticity (CCx, CCy) measurements and a tolerance of ±2 on CRI measurements. See the Measurements section (page 30).
- Cree XLamp CXA1507 LED order codes specify only a minimum flux bin and not a maximum. Cree may ship reels in flux bins higher than the minimum specified by the order code without advance notice. Shipments will always adhere to the chromaticity bin restrictions specified by the order code.
- \* Flux values @ 25 °C are calculated and for reference only.

# FLUX CHARACTERISTICS, EASYWHITE® ORDER CODES AND BINS - 36 V ( $I_F = 200 \text{ mA}$ , $T_J = 85 \text{ °C}$ ) - CONTINUED

сст	CI	RI	Min.	e Order C Luminous @ 200 m/	s Flux		2-Step		4-Step	
Range	Min	Тур	Group	Flux (Im) @ 85 °C	Flux (lm) @ 25 °C*	Chromaticity Region	Order Code	Chromaticity Region	Order Code	
			F2	680	759		CXA1507-0000-000N00F235H		CXA1507-0000-000N00F235F	
			F4	730	815		CXA1507-0000-000N00F435H		CXA1507-0000-000N00F435F	
	80		G2	780	871	35H	CXA1507-0000-000N00G235H	35F	CXA1507-0000-000N00G235F	
			G4	840	938		CXA1507-0000-000N00G435H		CXA1507-0000-000N00G435F	
3500 K			H2	900	1005		CXA1507-0000-000N00H235H		CXA1507-0000-000N00H235F	
			D4	550	614		CXA1507-0000-000N0YD435H		CXA1507-0000-000N0YD435F	
	93	95	E2	590	659	35H	CXA1507-0000-000N0YE235H	35F	CXA1507-0000-000N0YE235F	
	93	95	E4	635	709	220	CXA1507-0000-000N0YE435H	225	CXA1507-0000-000N0YE435F	
			F2	680	759		CXA1507-0000-000N0YF235H		CXA1507-0000-000N0YF235F	
			F2	680	759		CXA1507-0000-000N00F230H		CXA1507-0000-000N00F230F	
	80		F4	730	815	30H	CXA1507-0000-000N00F430H	30F	CXA1507-0000-000N00F430F	
	80		G2	780	871	2011	CXA1507-0000-000N00G230H	201	CXA1507-0000-000N00G230F	
			G4	840	938		CXA1507-0000-000N00G430H		CXA1507-0000-000N00G430F	
			D4	550	614		CXA1507-0000-000N0UD430H		CXA1507-0000-000N0UD430F	
3000 K	90		E2	590	659	30H	CXA1507-0000-000N0UE230H	30F	CXA1507-0000-000N0UE230F	
			E4	635	709		CXA1507-0000-000N0UE430H		CXA1507-0000-000N0UE430F	
			D2	510	569		CXA1507-0000-000N0YD230H		CXA1507-0000-000N0YD230F	
	93 9	95	D4	550	614	30H	CXA1507-0000-000N0YD430H	30F	CXA1507-0000-000N0YD430F	
	55	55	E2	590	659		CXA1507-0000-000N0YE230H	501	CXA1507-0000-000N0YE230F	
				E4	635	709		CXA1507-0000-000N0YE430H		CXA1507-0000-000N0YE430F

Notes

- Cree maintains a tolerance of ±7% on flux and power measurements, ±0.005 on chromaticity (CCx, CCy) measurements and a tolerance of ±2 on CRI measurements. See the Measurements section (page 30).
- Cree XLamp CXA1507 LED order codes specify only a minimum flux bin and not a maximum. Cree may ship reels in flux bins higher than the minimum specified by the order code without advance notice. Shipments will always adhere to the chromaticity bin restrictions specified by the order code.
- \* Flux values @ 25 °C are calculated and for reference only.



# FLUX CHARACTERISTICS, EASYWHITE® ORDER CODES AND BINS - 36 V (I $_{\rm F}$ = 200 mA, T $_{\rm J}$ = 85 °C) - CONTINUED

ССТ	C	RI	Min.	e Order C Luminous @ 200 m/	s Flux		2-Step		4-Step
Range	Min	Тур	Group	Flux (lm) @ 85 °C	Flux (lm) @ 25 °C*	Chromaticity Region	Order Code	Chromaticity Region	Order Code
			E4	635	709		CXA1507-0000-000N00E427H		CXA1507-0000-000N00E427F
			F2	680	759		CXA1507-0000-000N00F227H		CXA1507-0000-000N00F227F
	80		F4	730	815	27H	CXA1507-0000-000N00F427H	27F	CXA1507-0000-000N00F427F
			G2	780	871		CXA1507-0000-000N00G227H		CXA1507-0000-000N00G227F
			G4	840	938		CXA1507-0000-000N00G427H		CXA1507-0000-000N00G427F
			C4	475	530		CXA1507-0000-000N0UC427H		CXA1507-0000-000N0UC427F
2700 K	90		D2	510	569	27H	CXA1507-0000-000N0UD227H	27F	CXA1507-0000-000N0UD227F
	90		D4	550	614	2/П	CXA1507-0000-000N0UD427H	275	CXA1507-0000-000N0UD427F
			E2	590	659		CXA1507-0000-000N0UE227H		CXA1507-0000-000N0UE227F
			C4	475	530		CXA1507-0000-000N0YC427H		CXA1507-0000-000N0YC427F
	93	95	D2	510	569	27H	CXA1507-0000-000N0YD227H	27F	CXA1507-0000-000N0YD227F
	95	95	D4	550	614	2711	CXA1507-0000-000N0YD427H		CXA1507-0000-000N0YD427F
			E2	590	659		CXA1507-0000-000N0YE227H		CXA1507-0000-000N0YE227F

Notes

- Cree maintains a tolerance of ±7% on flux and power measurements, ±0.005 on chromaticity (CCx, CCy) measurements and a tolerance of ±2 on CRI measurements. See the Measurements section (page 30).
- Cree XLamp CXA1507 LED order codes specify only a minimum flux bin and not a maximum. Cree may ship reels in flux bins higher than the minimum specified by the order code without advance notice. Shipments will always adhere to the chromaticity bin restrictions specified by the order code.
- \* Flux values @ 25 °C are calculated and for reference only.

# FLUX CHARACTERISTICS, ANSI WHITE ORDER CODES AND BINS - 36 V ( $I_F = 200 \text{ mA}$ , $T_J = 85 \text{ °C}$ )

The following table provides order codes for XLamp CXA1507 LEDs. For a complete description of the order code nomenclature, please see the Bin and Order Code Formats section (page 27).

ССТ	C	RI		Base Order Cod lin. Luminous F @ 200 mA		Chromaticity Regions	Order Code CXA1507-0000-000N00G20E1 CXA1507-0000-000N00G40E1 CXA1507-0000-000N00H20E1 CXA1507-0000-000N0H40E1 CXA1507-0000-000N0HF40E1 CXA1507-0000-000N0HG20E1 CXA1507-0000-000N0H20E1 CXA1507-0000-000N0H20E2 CXA1507-0000-000N00H20E2 CXA1507-0000-000N0H40E2 CXA1507-0000-000N0HF40E2 CXA1507-0000-000N0HF40E2
Range	Min	Тур	Group	Flux (lm) @ 85 °C	Flux (lm) @ 25 °C*		
			G2	780	871		CXA1507-0000-000N00G20E1
	70	75	G4	840	938	1A0, 1B0, 1C0, 1D0	CXA1507-0000-000N00G40E1
	70	/5	H2	900	1005	1AU, 1BU, 1CU, 1DU	CXA1507-0000-000N00H20E1
6500 K			H4	970	1084		CXA1507-0000-000N00H40E1
0000 K			F4	730	815	1A0, 1B0, 1C0, 1D0	CXA1507-0000-000N0HF40E1
	80		G2	780	871		CXA1507-0000-000N0HG20E1
	80		G4	840	938	140, 160, 100, 100	CXA1507-0000-000N0HG40E1
			H2	900	1005		CXA1507-0000-000N0HH20E1
			G2	780	871		CXA1507-0000-000N00G20E2
	70	75	G4	840	938	2A0, 2B0, 2C0, 2D0	CXA1507-0000-000N00G40E2
	70	/5	H2	900	1005	ZAU, ZBU, ZCU, ZDU	CXA1507-0000-000N00H20E2
5700 K			H4	970	1084		CXA1507-0000-000N00H40E2
5700 K			F4	730	815		CXA1507-0000-000N0HF40E2
	80		G2	780	871	2A0, 2B0, 2C0, 2D00	CXA1507-0000-000N0HG20E2
	80		G4	840	938	ZAU, ZDU, ZCU, ZDUU	CXA1507-0000-000N0HG40E2
			H2	900	1005		CXA1507-0000-000N0HH20E2

Notes

- Cree maintains a tolerance of ±7% on flux and power measurements, ±0.005 on chromaticity (CCx, CCy) measurements and a tolerance of ±2 on CRI measurements. See the Measurements section (page 30).
- Cree XLamp CXA1507 LED order codes specify only a minimum flux bin and not a maximum. Cree may ship reels in flux bins higher than the minimum specified by the order code without advance notice. Shipments will always adhere to the chromaticity bin restrictions specified by the order code.
- \* Flux values @ 25 °C are calculated and for reference only.

# **CREE**

# FLUX CHARACTERISTICS, ANSI WHITE ORDER CODES AND BINS - 36 V ( $I_F = 200 \text{ mA}$ , $T_J = 85 \text{ °C}$ ) - CONTINUED

сст	С	RI	Base Order Codes Min. Luminous Flux @ 200 mA			Chromaticity Regions	Order Code	
Range	Min	Тур	Group	Flux (lm) @ 85 °C	Flux (lm) @ 25 °C*			
			G2	780	871		CXA1507-0000-000N00G20E3 CXA1507-0000-000N00G40E3	
	70	75	G4	840	938	240 280 200 200	CXA1507-0000-000N00G40E3	
	70	/5	H2	900	1005	3A0, 3B0, 3C0, 3D0	CXA1507-0000-000N00H20E3	
			H4	970	1084		CXA1507-0000-000N00H40E3	
			F4	730	815		CXA1507-0000-000N0HF40E3	
5000 K	80		G2	780	871	3A0, 3B0, 3C0, 3D0	CXA1507-0000-000N0HG20E3	
5000 K	80		G4	840	938	SAU, SBU, SCU, SDU	CXA1507-0000-000N0HG40E3	
		H2 900 1005 CXA150	CXA1507-0000-000N0HH20E3					
			E4	635	709	3A0, 3B0, 3C0, 3D0	CXA1507-0000-000N0UE40E3	
	90	95	F2	680	759		CXA1507-0000-000N0UF20E3	
	90	95	F4	730	815	SAU, SBU, SCU, SDU	CXA1507-0000-000N0UF40E3	
			G2	781	871		CXA1507-0000-000N0UG20E3	
			F4	730	815		CXA1507-0000-000N00F40E5	
			G2	780	871	5A0, 5B0, 5C0, 5D0	CXA1507-0000-000N00G20E5	
	70	75	G4	840	938		CXA1507-0000-000N00G40E5	
			H2	900	1005		CXA1507-0000-000N00H20E5	
			H4	970	1084		CXA1507-0000-000N00H40E5	
			F4	780	815		CXA1507-0000-000N0HF40E5	
4000 K	80		G2	780	871	5A0, 5B0, 5C0, 5D0	CXA1507-0000-000N0HG20E5	
	80		G4	840	938	JAU, JBU, JCU, JDU	CXA1507-0000-000N0HG40E5	
			H2	900	1005		CXA1507-0000-000N0HH20E5	
			E2	590	659		CXA1507-0000-000N0UE20E5	
	90	95	E4	635	709		CXA1507-0000-000N0UE40E5	
	90	95	F2	680	759	5A0, 5B0, 5C0, 5D0	CXA1507-0000-000N0UF20E5	
			F4	730	815		CXA1507-0000-000N0UF40E5	

Notes

- Cree maintains a tolerance of ±7% on flux and power measurements, ±0.005 on chromaticity (CCx, CCy) measurements and a tolerance of ±2 on CRI measurements. See the Measurements section (page 30).
- Cree XLamp CXA1507 LED order codes specify only a minimum flux bin and not a maximum. Cree may ship reels in flux bins higher than the minimum specified by the order code without advance notice. Shipments will always adhere to the chromaticity bin restrictions specified by the order code.
- \* Flux values @ 25 °C are calculated and for reference only.

# **CREE**

# FLUX CHARACTERISTICS, ANSI WHITE ORDER CODES AND BINS - 36 V ( $I_F = 200 \text{ mA}$ , $T_J = 85 \text{ °C}$ ) - CONTINUED

CCT Range	С	RI		Base Order Cod lin. Luminous F @ 200 mA		Chromaticity Regions	Order Code	
Kange	Min	Тур	Group	Flux (lm) @ 85 °C	Flux (lm) @ 25 °C*			
			F2	680	759		CXA1507-0000-000N00F20E6	
			F4	730	815		CXA1507-0000-000N00F40E6	
	80		G2	780	871	6A0, 6B0, 6C0, 6D0	CXA1507-0000-000N00G20E6	
			G4	840	938		CXA1507-0000-000N00G40E6	
3500 K			H2	900	1005		CXA1507-0000-000N00H20E6	
			D4	550	614	6A0, 6B0, 6C0, 6D0	CXA1507-0000-000N0YD40E6	
	0.2	05	E2	590	659		CXA1507-0000-000N0YE20E6	
	93	95	E4	635	709		CXA1507-0000-000N0YE40E6	
			F2	680	759		CXA1507-0000-000N0YF20E6	
			F2	680	759		CXA1507-0000-000N00F20E7	
			F4	730	815	7A0, 7B0, 7C0, 7D0	CXA1507-0000-000N00F40E7	
	80		G2	780	871		CXA1507-0000-000N00G20E7	
			G4	840	938		CXA1507-0000-000N00G40E7	
			D4	550	614		CXA1507-0000-000N0UD40E7	
3000 K	90		E2	590	659	7A0, 7B0, 7C0, 7D0	CXA1507-0000-000N0UE20E7	
			E4	635	709		CXA1507-0000-000N0UE40E7	
			D2	510	569		CXA1507-0000-000N0YD20E7	
	0.2	0.5	D4	550	614	7A0, 7B0, 7C0, 7D0	CXA1507-0000-000N0YD40E7	
	93	95	E2	590	659		CXA1507-0000-000N0YE20E7	
			E4	635	709		CXA1507-0000-000N0YE40E7	

Notes

- Cree maintains a tolerance of ±7% on flux and power measurements, ±0.005 on chromaticity (CCx, CCy) measurements and a tolerance of ±2 on CRI measurements. See the Measurements section (page 30).
- Cree XLamp CXA1507 LED order codes specify only a minimum flux bin and not a maximum. Cree may ship reels in flux bins higher than the minimum specified by the order code without advance notice. Shipments will always adhere to the chromaticity bin restrictions specified by the order code.
- \* Flux values @ 25 °C are calculated and for reference only.



# FLUX CHARACTERISTICS, ANSI WHITE ORDER CODES AND BINS - 36 V (I\_F = 200 mA, T\_J = 85 °C) - CONTINUED

ССТ	CI	RI		Base Order Cod lin. Luminous F @ 200 mA		Chromaticity Regions	Order Code	
Range	Min	Тур	Group	Flux (lm) @ 85 °C	Flux (lm) @ 25 °C*			
			E4	635	709		CXA1507-0000-000N00E40E8	
			F2	680	759	8A0, 8B0, 8C0, 8D0	CXA1507-0000-000N00F20E8	
	80		F4	730	815		CXA1507-0000-000N00F40E8	
			G2	780	871		CXA1507-0000-000N00G20E8	
			G4	840	938		CXA1507-0000-000N00G40E8	
			C4	475	530	8A0, 8B0, 8C0, 8D0	CXA1507-0000-000N0UC40E8	
2700 K	90		D2	510	569		CXA1507-0000-000N0UD20E8	
	90		D4	550	614		CXA1507-0000-000N0UD40E8	
			E2	5901	659		CXA1507-0000-000N0UE20E8	
			C4	475	530		CXA1507-0000-000N0YC40E8	
	93	95	D2	510	569		CXA1507-0000-000N0YD20E8	
	93	95	D4	550	614	8A0, 8B0, 8C0, 8D0	CXA1507-0000-000N0YD40E8	
			E2	590	659		CXA1507-0000-000N0YE20E8	

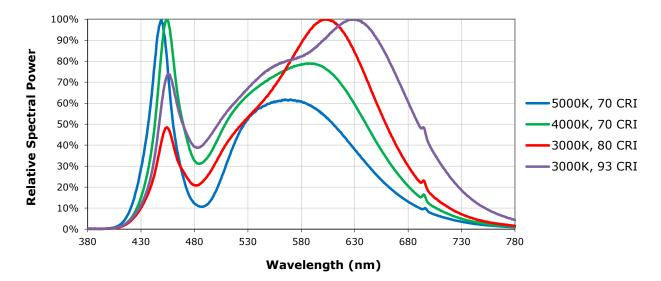
Notes

- Cree maintains a tolerance of ±7% on flux and power measurements, ±0.005 on chromaticity (CCx, CCy) measurements and a tolerance of ±2 on CRI measurements. See the Measurements section (page 30).
- Cree XLamp CXA1507 LED order codes specify only a minimum flux bin and not a maximum. Cree may ship reels in flux bins higher than the minimum specified by the order code without advance notice. Shipments will always adhere to the chromaticity bin restrictions specified by the order code.
- \* Flux values @ 25 °C are calculated and for reference only.



#### **RELATIVE SPECTRAL POWER DISTRIBUTION**

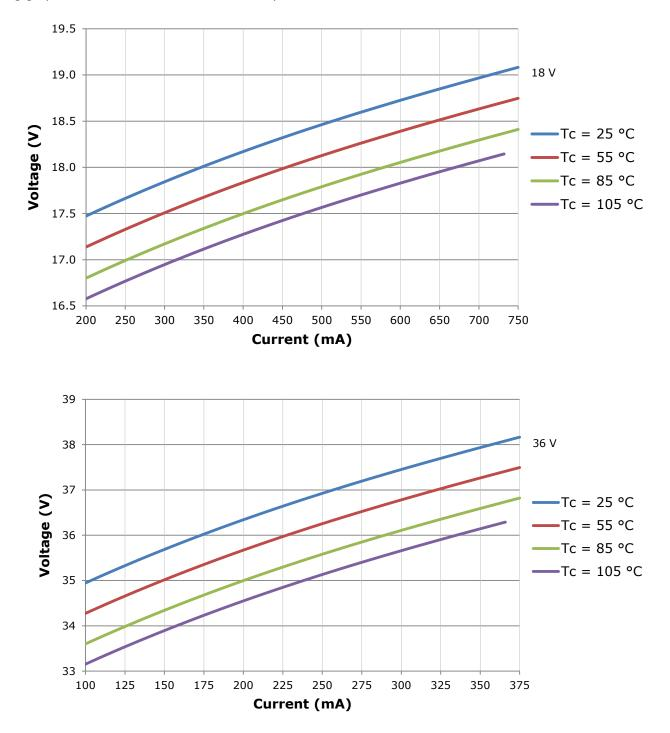
The following graph is the result of a series of pulsed measurements at 400 mA for the 18-V CXA1507 LED and 200 mA for the 36-V CXA1507 LED and  $T_1 = 85$  °C.





#### **ELECTRICAL CHARACTERISTICS**

The following graphs are the result of a series of steady-state measurements.



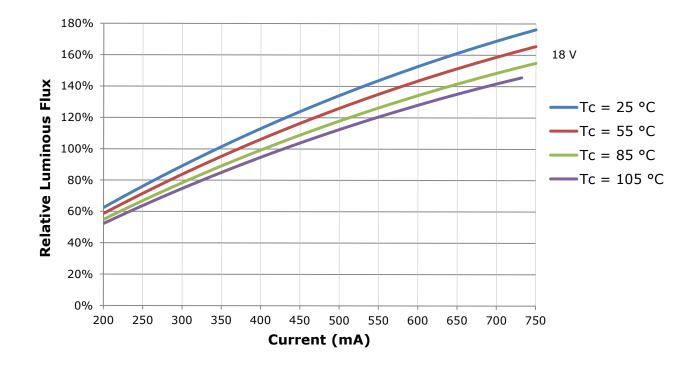


#### **RELATIVE LUMINOUS FLUX**

The relative luminous flux values provided below are the ratio of:

- Measurements of CXA1507 at steady-state operation at the given conditions, divided by
- Flux measured during binning, which is a pulsed measurement at 400 mA at  $T_1 = 85$  °C for the 18-V CXA1507 LED.

Using the 18-V CXA1507 LED as an example, at steady-state operation of Tc = 25 °C,  $I_F = 650$  mA, the relative luminous flux ratio is 160% in the chart below. A CXA1507 LED that measures 710 lm during binning will deliver 1136 lm (710 \* 1.6) at steady-state operation of Tc = 25 °C,  $I_F = 650$  mA.

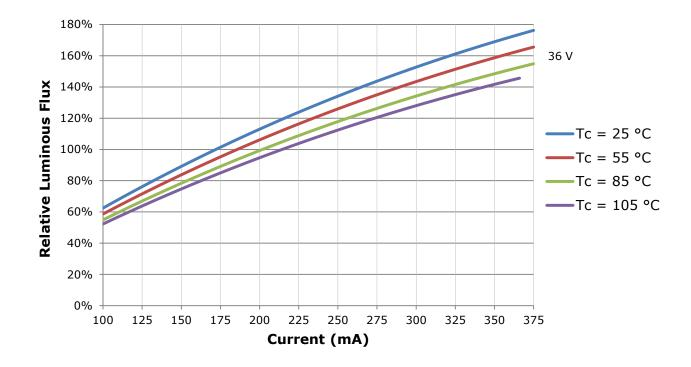


#### **RELATIVE LUMINOUS FLUX - CONTINUED**

The relative luminous flux values provided below are the ratio of:

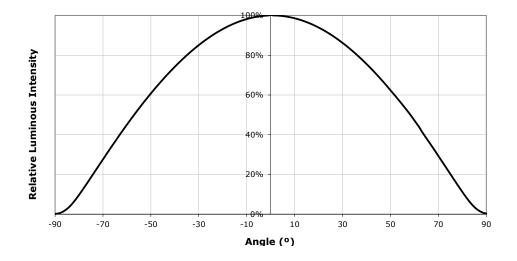
- Measurements of CXA1507 at steady-state operation at the given conditions, divided by
- Flux measured during binning, which is a pulsed measurement at 200 mA at  $T_1 = 85$  °C for the 36-V CXA1507 LED.

Using the 36-V CXA1507 LED as an example, at steady-state operation of Tc = 25 °C,  $I_F = 325$  mA, the relative luminous flux ratio is 150% in the chart below. A CXA1507 LED that measures 710 lm during binning will deliver 1136 lm (710 \* 1.6) at steady-state operation of Tc = 25 °C,  $I_F = 325$  mA.





#### **TYPICAL SPATIAL DISTRIBUTION**



#### PERFORMANCE GROUPS - BRIGHTNESS (18 V, $I_F = 400 \text{ mA}$ ; 36 V, $I_F = 200 \text{ mA}$ , $T_1 = 85 \text{ °C}$ )

XLamp CXA1507 LEDs are tested for luminous flux and placed into one of the following bins.

Group Code	Min. Luminous Flux	Max. Luminous Flux
C4	475	510
D2	510	550
D4	550	590
E2	590	635
E4	635	680
F2	680	730
F4	730	780
G2	780	840
G4	840	900
H2	900	970
H4	970	1040
J2	1040	1120



#### **PERFORMANCE GROUPS - CHROMATICITY (T<sub>1</sub> = 85 °C)**

XLamp CXA1507 LEDs are tested for chromaticity and placed into one of the regions defined by the following bounding coordinates.

EasyWhite Color Temperatures – 4-Step							
Code CCT	x	У					
	0.3097	0.3196					
65F 6500 k	0.3079	0.3297					
03F 0300 F	0.3164	0.3382					
	0.3176	0.3275					
	0.3253	0.3325					
57F 5700 k	0.3249	0.3439					
J/F J/00 F	0.3331	0.3514					
	0.3330	0.3393					
	0.3407	0.3459					
50F 5000 k	0.3415	0.3586					
JUF JUUU F	0.3499	0.3654					
	0.3484	0.3521					
	0.3744	0.3685					
40F 4000 k	0.3782	0.3837					
40F 4000 k	0.3912	0.3917					
	0.3863	0.3758					
	0.3981	0.3800					
35F 3500 k	0.4040	0.3966					
35F 3500 F	0.4186	0.4037					
	0.4116	0.3865					
	0.4242	0.3919					
30F 3000 k	0.4322	0.4096					
30F 3000 F	0.4449	0.4141					
	0.4359	0.3960					
	0.4475	0.3994					
27F 2700 k	0.4573	0.4178					
27F 2700 K	0.4695	0.4207					
	0.4589	0.4021					

EasyWh	ite Color Ter	nperatures	– 2-Step
Code	ССТ	x	у
		0.3429	0.3507
50H	5000 K	0.3434	0.3571
501	5000 K	0.3475	0.3604
		0.3469	0.3539
		0.3784	0.3741
40H	4000 K	0.3804	0.3818
400	4000 K	0.3867	0.3857
		0.3844	0.3778
		0.4030	0.3857
35H	3500 K	0.4061	0.3941
5511	3300 K	0.4132	0.3976
		0.4099	0.3890
		0.4291	0.3973
30H	3000 K	0.4333	0.4062
5011	3000 K	0.4395	0.4084
		0.4351	0.3994
		0.4528	0.4046
27H	2700 K	0.4578	0.4138
2711	2700 K	0.4638	0.4152
		0.4586	0.4060

у

0.3215 0.3350 0.3290 0.3417

0.3290 0.3300 0.3222 0.3243 0.3207 0.3462 0.3290 0.3538

0.3290 0.3417 0.3215 0.3350

0.3290 0.3538 0.3376 0.3616

0.3371 0.3490 0.3290 0.3417 0.3290 0.3417 0.3371 0.3490

0.3366 0.3369 0.3290 0.3300



#### **PERFORMANCE GROUPS - CHROMATICITY (T<sub>1</sub> = 85 °C) - CONTINUED**

	ANS	I White B	Bins				ANS	I White I	Bins
Code	сст	Bin Code	x	У		Code	сст	Bin Code	х
			0.3048	0.3207					0.32
		1A0	0.3130	0.3290				2A0	0.32
		IAU	0.3144	0.3186					0.32
			0.3068	0.3113					0.32
			0.3028	0.3304			5700 K	2B0	0.32
		180	0.3115	0.3391		0E2			0.32
			0.3130	0.3290					0.32
051	6500.14		0.3048	0.3207					0.32
0E1	6500 K		0.3115	0.3391				262	0.32
			0.3205	0.3481					0.33
		1C0	0.3213	0.3373				2C0	0.33
			0.3130	0.3290					0.32
			0.3130	0.3290					0.32
		100	0.3213	0.3373				200	0.33
		1D0	0.3221	0.3261				2D0	0.33
			0.3144	0.3186					0.3

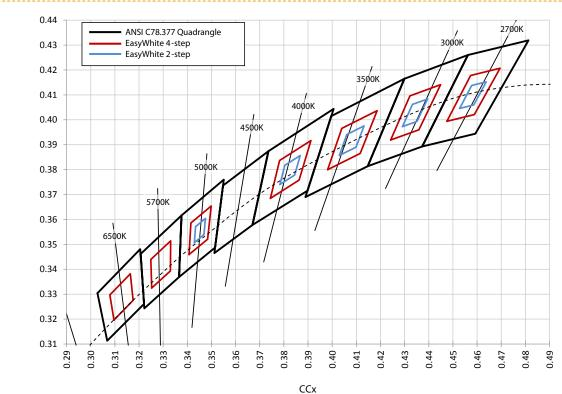
	ANS	I White B	ins				ANS	White B	ins			ANS	I White B	ins	
Code	ССТ	Bin Code	x	у		Code	ССТ	Bin Code	x	У	Code	ССТ	Bin Code	x	у
			.3371	.3490				540	.3670	.3578				.3889	.3690
		240	.3451	.3554					.3702	.3722			640	.3941	.3848
	3A0	SAU	.3440	.3427				5A0	.3825	.3798			6A0	.4080	.3916
			.3366	.3369					.3783	.3646				.4017	.3751
			.3376	.3616				5B0	.3702	.3722			6B0	.3941	.3848
	3B0	200	.3463	.3687					.3736	.3874				.3996	.4015
		.3451	.3554				360	.3869	.3958			000	.4146	.4089	
050	5000 K		.3371	.3490		0E5	4000 K		.3825	.3798	050	3500 K		.4080	.3916
0E3	5000 K		.3463	.3687				500	.3825	.3798	0E6		6C0	.4080	.3916
		3C0	.3551	.3760					.3869	.3958				.4146	.4089
		300	.3533	.3620				5C0	.4006	.4044				.4299	.4165
			.3451	.3554					.3950	.3875				.4221	.3984
			.3451	.3554					.3783	.3646				.4017	.3751
			.3533	.3620				55.0	.3825	.3798			( )	.4080	.3916
		3D0	.3515	.3487				5D0	.3950	.3875			6D0	.4221	.3984
			.3440	.3427					.3898	.3716				.4147	.3814



	ANS	I White B	lins			ANS	I White I	Bins	
Code	ССТ	Bin Code	x	У	Code	ССТ	Bin Code	x	У
		.4147 .3814			.4373	.389			
		7A0	.4221	.3984			8A0	.4465	.407
		740	.4342	.4028			8AU	.4582	.409
			.4259	.3853				.4483	.391
		70.0	.4221	.3984			8B0	.4465	.407
			.4299	.4165				.4562	.426
		7B0	.4430	.4212			ODU	.4687	.428
057	2000 K		.4342	.4028	0E8	2700 K		.4582	.409
0E7	3000 K		.4342	.4028	UEO	2700 K		.4582	.409
		7C0	.4430	.4212			8C0	.4687	.428
		700	.4562	.4260			800	.4813	.431
			.4465	.4071				.4700	.412
			.4259	.3853				.4483	.391
		7D0	.4342	.4028			800	.4582	.409
			.4465	.4071			8D0	.4700	.412
			.4373	.3893				.4593	.394

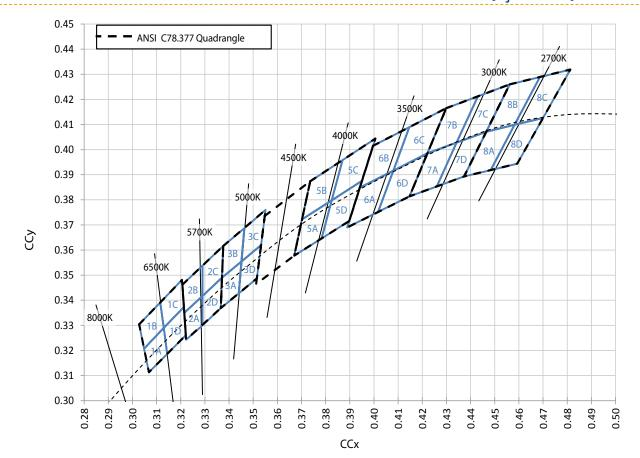
#### **PERFORMANCE GROUPS - CHROMATICITY (T<sub>1</sub> = 85 °C) - CONTINUED**

#### CREE EASYWHITE® BINS PLOTTED ON THE 1931 CIE COLOR SPACE (T<sub>1</sub> = 85 °C)



CCY



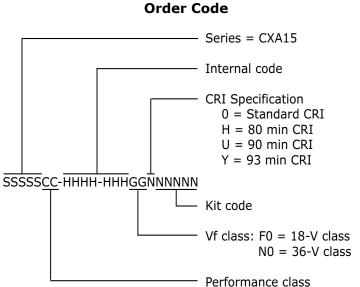


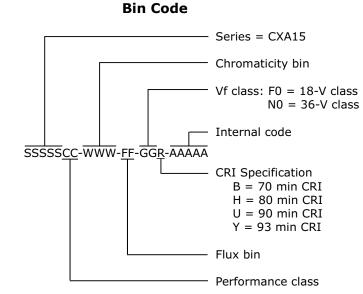
#### CREE ANSI WHITE BINS PLOTTED ON THE 1931 CIE COLOR SPACE ( $T_1 = 85 \text{ °C}$ )



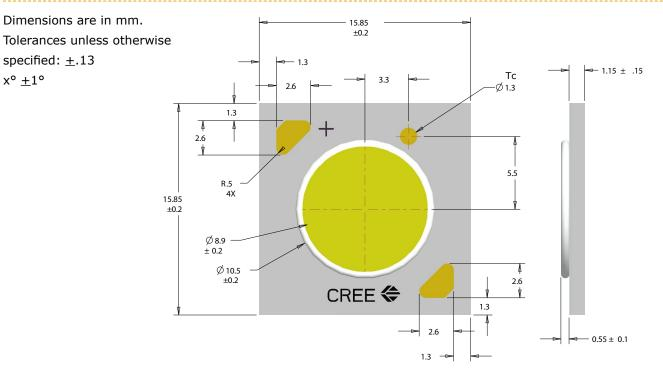
#### **BIN AND ORDER CODE FORMATS**

Bin codes and order codes are configured as follows:





#### **MECHANICAL DIMENSIONS**





R tim

R hs

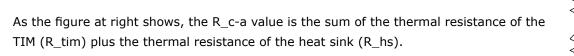
c-a

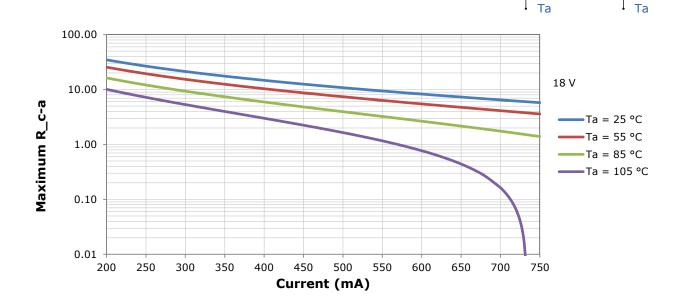
#### THERMAL DESIGN

The CXA family of LED arrays can include over a hundred different LED die inside one package, and thus over a hundred different junction temperatures ( $T_1$ ). Cree has intentionally removed junction-temperature-based operating limits and replaced the commonplace maximum  $T_1$  calculations with maximum ratings based on forward current ( $I_F$ ) and case temperature (Tc). No additional calculations are required to ensure the CXA LED is being operated within its designed limits. Please refer to page 3 for the Operating Limit specification.

There is no need to calculate for  $T_j$  inside the package, as the thermal management design process, specifically from solder point ( $T_{sp}$ ) to ambient ( $T_a$ ), remains identical to any other LED component. For more information on thermal management of Cree XLamp LEDs, please refer to the Thermal Management application note. For CXA soldering recommendations and more information on thermal interface materials (TIM) and connection methods, please refer to the Cree CX Family LEDs soldering and handling document. The CX Family LED Design Guide provides basic information on the requirements to use Cree XLamp CXA LEDs successfully in luminaire designs.

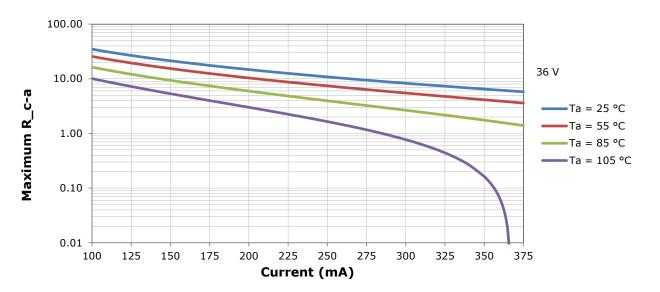
To keep the CXA1507 LED at or below the maximum rated Tc, the case to ambient temperature thermal resistance ( $R_c$ -a) must be at or below the maximum  $R_c$ -a value shown on the following graphs, depending on the operating environment. The y-axis in the graphs is a base 10 logarithmic scale.







#### **THERMAL DESIGN - CONTINUED**



#### **NOTES**

#### Measurements

The luminous flux, radiant power, chromaticity and CRI measurements in this document are binning specifications only and solely represent product measurements as of the date of shipment. These measurements will change over time based on a number of factors that are not within Cree's control and are not intended or provided as operational specifications for the products. Calculated values are provided for informational purposes only and are not intended as specifications.

#### **Lumen Maintenance**

Cree now uses standardized IES LM-80-08 and TM-21-11 methods for collecting long-term data and extrapolating LED lumen maintenance. For information on the specific LM-80 data sets available for this LED, refer to the public LM-80 results document.

Please read the Long-Term Lumen Maintenance application note for more details on Cree's lumen maintenance testing and forecasting. Please read the Thermal Management application note for details on how thermal design, ambient temperature, and drive current affect the LED junction temperature.

#### **RoHS Compliance**

The levels of RoHS restricted materials in this product are below the maximum concentration values (also referred to as the threshold limits) permitted for such substances, or are used in an exempted application, in accordance with EU Directive 2011/65/EC (RoHS2), as implemented January 2, 2013. RoHS Declarations for this product can be obtained from your Cree representative or from the Product Documentation sections of www.cree.com.

#### **REACh Compliance**

REACh substances of high concern (SVHCs) information is available for this product. Since the European Chemical Agency (ECHA) has published notice of their intent to frequently revise the SVHC listing for the foreseeable future, please contact a Cree representative to insure you get the most up-to-date REACh SVHC Declaration. REACh banned substance information (REACh Article 67) is also available upon request.

#### **UL® Recognized Component**

Level 4 enclosure consideration. The LED package or a portion thereof has been investigated as a fire and electrical enclosure per ANSI/UL 8750.

#### Vision Advisory

WARNING: Do not look at an exposed lamp in operation. Eye injury can result. For more information about LEDs and eye safety, please refer to the LED Eye Safety application note.





#### PACKAGING

Cree CXA1507 LEDs are packaged in trays of 20. Five trays are sealed in an anti-static bag and placed inside a carton, for a total of 100 LEDs per carton. Each carton contains 100 LEDs from the same performance bin.

Dimensions are in inches. Tolerances:  $\pm$ .13 x°  $\pm$ 1°

