

#### ACAR3705-S698



#### **Features**

- 4G/LTE full band coverage (700~960 MHz, 1710~2170 MHz, 2500~2700MHz)
- 2G/3G/GSM support
- Compact size
- Linear polarization

## **Applications**

- IoT
- M2M
- 4G/LTE/3G/2G/GSM applications
- Telecommunications
- Networking
- Wireless modules
- Mobile devices
- Consumer electronics
- Broadband cellular connectivity
- Video and surveillance

#### **Electrical Characteristics**

Item	Spec	*	Comments		
Working Frequency Range	700~960 MHz / 1710 2500~2700		Covers 4G LTE		
VSWR	4.5 : 1 n	nax	Depends on the environment		
Peak Gain	1.07 / 4.03 / 3	3.76 dBi			
	700~960 MHz	55%			
Efficiency	1710~ 2170MHz	70%			
	2500~2700MHz	50%			
Polarization	Linea	r			
Impedance	50 Ω				
Terminations	Ag		Environmentally Friendly Pb Free		
Operating Temperature	-40°C ~ 8	35°C			
Storage Temperature	-40°C ~ 8	35°C			

<sup>\*</sup> Data collected per Table on standard evaluation board size  $45 \times 120$  mm, and under the environmental conditions of  $+40^{\circ}$ C and 0-95% relative humidity.



<sup>\*\*</sup> Actual Electrical value will depend on customer ground plane size

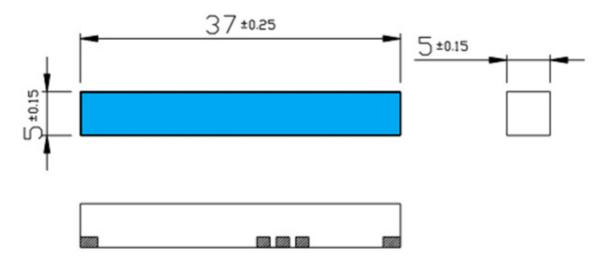


## ACAR3705-S698



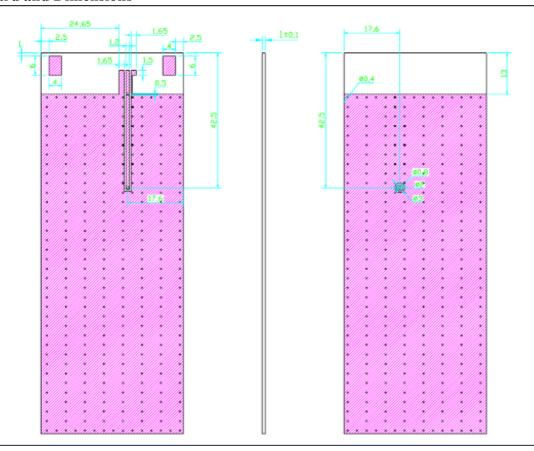
37.0 x 5.0 x 5.0 mm RoHS/RoHS II Compliant MSL = NA

## **Dimensions**



## Unit:mm

### **Evaluation Board and Dimensions**





5101 Hidden Creek Ln Spicewood TX 78669 Phone: 512-371-6159 | Fax: 512-351-8858 For terms and conditions of sales, please visit: www.abracon.com

**REVISED**: 04.15.2021

ABRACON IS ISO9001-2015 CERTIFIED

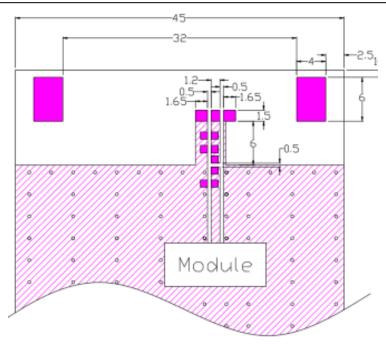


## ACAR3705-S698



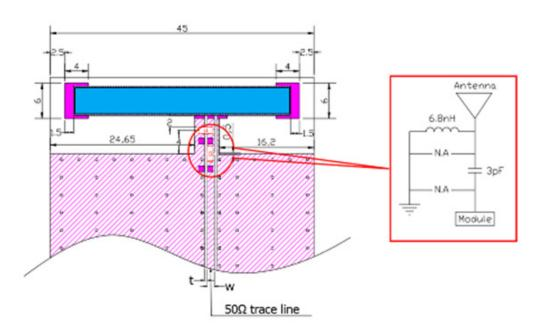
37.0 x 5.0 x 5.0 mm RoHS/RoHS II Compliant MSL = NA

## **Recommended Layout Dimensions**



Unit: mm

### **Recommended Layout from Evaluation Board**



T and w = Unique dimensioning according to your PCB design.

Unit: mm



5101 Hidden Creek Ln Spicewood TX 78669 Phone: 512-371-6159 | Fax: 512-351-8858 For terms and conditions of sales, please visit: www.abracon.com

**REVISED**: 04.15.2021

ABRACON IS ISO9001-2015 CERTIFIED

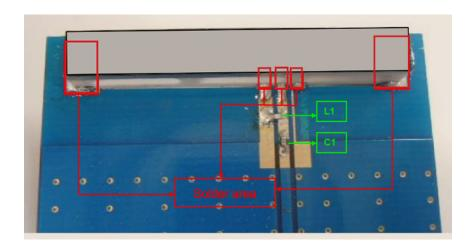


## ACAR3705-S698



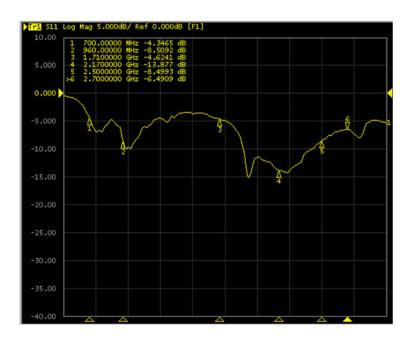
37.0 x 5.0 x 5.0 mm RoHS/RoHS II Compliant MSL = NA

Evaluation Board showing position of match components and solder pads



Circuit Symbol	Size	Description
L1	0402	6.8nH
C1	0402	3pF Capacitor

## Antenna Response – Return Loss S11





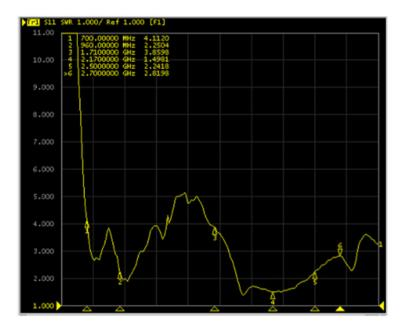


## ACAR3705-S698

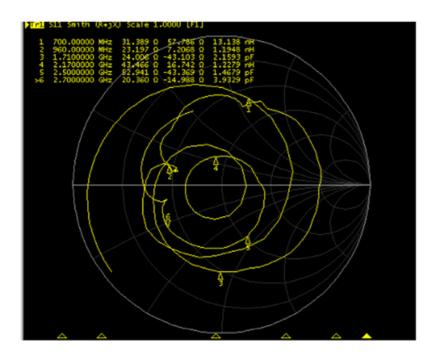


37.0 x 5.0 x 5.0 mm RoHS/RoHS II Compliant MSL = NA

## Antenna SWR



## **Antenna Smith Chart**







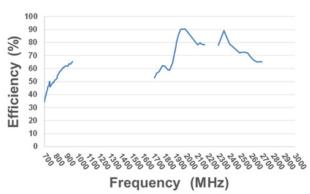
## ACAR3705-S698



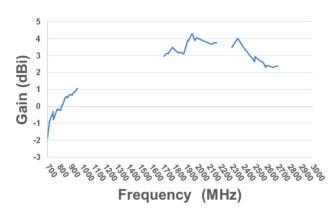
37.0 x 5.0 x 5.0 mm RoHS/RoHS II Compliant MSL = NA

### **Measurements on Standard Evaluation Board**

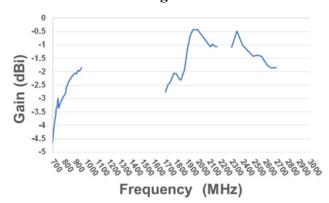
## **Antenna Efficiency**



#### Peak Gain



## Average Gain







## ACAR3705-S698



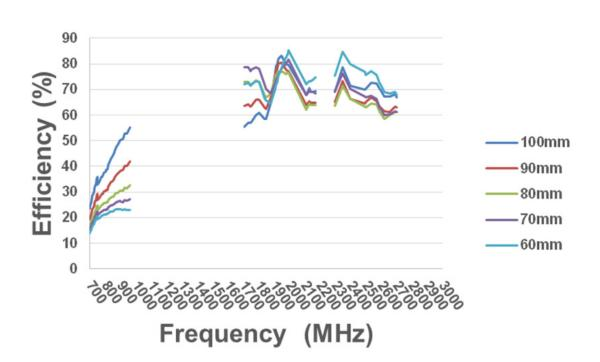
37.0 x 5.0 x 5.0 mm RoHS/RoHS II Compliant MSL = NA

#### **Antenna Performance**

Antenna Performance Summary on the 45 x 120 mm Evaluation Board									
Frequency Band (MHz)	700	824	960	1710	1850	1990	2170	2500	2700
Efficiency (%)	35.12	54.26	65.49	53.03	58.87	90.53	78.19	72.31	65.10
Average Gain (dBi)	-4.54	-2.57	-1.83	-2.75	-2.30	-0.43	-1.06	-1.40	-1.86
Peak Gain (dBi)	-1.80	0.016	1.07	2.97	3.21	4.03	3.76	2.96	2.38

### **Antenna Efficiency Versus Ground Plane Length**

Reference Efficiency vs Ground Plane Length








## ACAR3705-S698



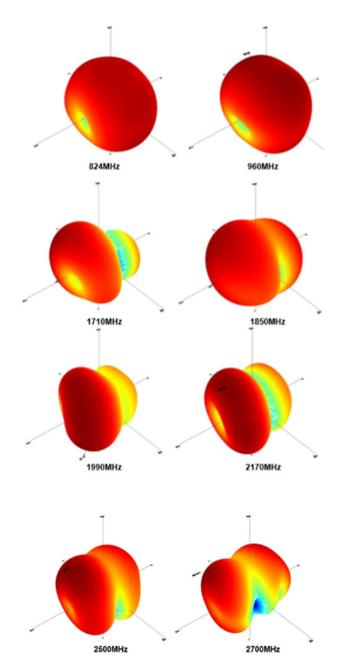
37.0 x 5.0 x 5.0 mm RoHS/RoHS II Compliant MSL = NA

## Antenna 3D Radiation Patterns – Evaluation Board

Coordinates



#### Radiation patterns (3D)







#### ACAR3705-S698

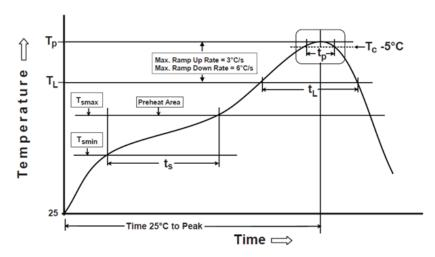


#### **Reflow Soldering Standard Condition**

ACAR3705-S698 can be assembled as per the Pb-free assembly given below.

Phase	Profile Features	Pb-Free Assembly (SnAgCu)		
	-Temperature Min (Tsmin)	150°C		
Preheat	-Temperature Max (Tsmax)	200°C		
	-Time (Tsmin to Tsmax)	60-120 seconds		
Ramp-Up	Avg Ramp-Up Rate (Tsmax to TP)	3°C /second(max)		
Reflow	-Temperature (TL)	217°C		
	-Total Time above TL (t L)	60-150 seconds		
Peak	-Temperature (TP)	260°C		
	-Time(tp)	20 - 30 second		
Ramp-Down	Rate	6°C / second max.		
Time from 25°C to Peak Temperature		8 minutes max.		
Composition of solder plate		96.5Sn/3Ag/0.5Cu		
Solder Paste Model		SHENMAO PF606-P26		

According to the Standard IPC/JEDEC J-STD-020C, the temperature profile suggested is as follow:



**Note:** All the temperature measurement points are on the component's top surface. If the applied temperature is over recommended, the component's surface will start to peel or damage.

#### **Soldering with Iron:**

Soldering iron temperature: 270±10 °C

Apply preheating at 120 C for 2-3 minutes and complete the soldering for each terminal within 3 seconds.

**Note:** If the applied temperature is over recommended or if the time exceeds the stated, the component's surface will start to peel or damage.





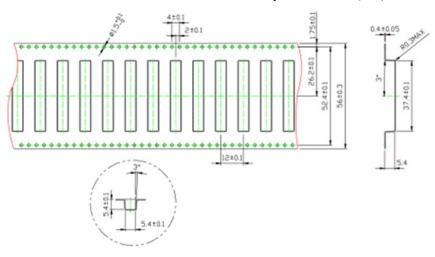
#### ACAR3705-S698

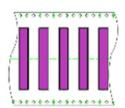


37.0 x 5.0 x 5.0 mm ROHS/ROHS II Compliant MSL = NA

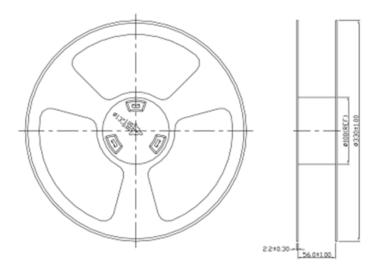
## **Packaging**

#### Tape Dimensions (mm)





#### Reel Dimensions (mm)



- 1. Blister tape to IEC 286-3, polyester.
- 2. Pieces per tape /reel: 450pcs

ATTENTION: Abracon LLC's products are COTS – Commercial-Off-The-Shelf products; suitable for Commercial, Industrial and, where designated, Automotive Applications. Abracon's products are not specifically designed for Military, Aviation, Aerospace, Life-dependent Medical applications or any application requiring high reliability where component failure could result in loss of life and/or property. For applications requiring high reliability and/or presenting an extreme operating environment, written consent and authorization from Abracon LLC is required. Please contact Abracon LLC for more information.

